# A Privacy Vulnerability in Smart Home IoT Devices

by

Michael W. Denko

A thesis submitted in partial fulfillment of the requirements for the degree of Master of Science in Engineering (Computer Engineering) in the University of Michigan-Dearborn 2017

Master's Thesis Committee:

Associate Professor Hafiz Malik, Chair Professor Paul Richardson Professor Weidong Xiang

# **Table of Contents**

List of Tables	iv
List of Figures	v
Abstract	vii
Chapter 1 Introduction	1
Chapter 2 Related Work	3
Chapter 3 Experimentation	5
3.1 Experiment Setup	5
3.2 Smart Light Bulbs	7
3.3 TP-Link Smart LED Light Bulb	7
3.4 Philips Hue Smart Light Bulb	9
3.5 Sengled Element Classic Smart Light Bulb	11
3.6 Smart Light Bulb Discussion	13
3.7 Smart Plug – Belkin WeMo	15
3.8 Smart and WiFi Thermostats	16
3.9 Vine WiFi Thermostat	17
3.10 Sensi WiFi Thermostat	21
3.11 Smart and WiFi Thermostat Discussion	22
3.12 Amazon Echo Dot	24
Chapter 4 Privacy Vulnerability Discussion	27
4.1 Privacy Vulnerability	27
4.2 Lack of Encryption of Transmitted Data over Local WiFi Network	28

4.3 WiFi Vulnerabilities	28
4.4 Vulnerabilities in TLSv1.2 Protocol	30
Chapter 5 Solutions to the Privacy Vulnerability	32
Chapter 6 Conclusion	35
Appendix A: Collected Data from Smart Home IoT Devices	36
A.1 TP-Link LED Smart Light Bulb Recorded Data	36
A.2 Philips Hue Smart Light Bulb Recorded Data	38
A.3 Sengled Element Classic Smart Light Bulb Recorded Data	42
A.4 Belkin WeMo Smart Plug Recorded Data	44
A.5 Vine WiFi Thermostat Recorded Data	48
A.6 Sensi WiFi Thermostat Recorded Data	52
A.7 Amazon Echo Dot Recorded Data	55
Bibliography	56

# List of Tables

Table 3-1 Smart Light Bulb Security and Privacy Analysis Results	14
Table 4-1 Security and Privacy Analysis Results	27

# List of Figures

Figure 3-1 EAPOL Message Capture in Wireshark	6
Figure 3-2 TP-Link Smart LED Light Bulb Communication Diagram	7
Figure 3-3 Data Transmitted From Smartphone to Turn Smart Light Bulb On	8
Figure 3-4 Philips Hue Communication Diagram	10
Figure 3-5 Sengled Element Communication Diagram	12
Figure 3-6 Sengled Communication with Amazon Server	13
Figure 3-7 Belkin WeMo Communication Diagram	15
Figure 3-8 Belkin WeMo XML SOAP Format	16
Figure 3-9 WiFi Thermostat Communication Diagram	18
Figure 3-10 Vine WiFi Thermostat Schedule Change Data	20
Figure 3-11 Vine WiFi Thermostat Encrypted Data	24
Figure 3-12 Comparison Between Vine WiFi Thermostat Encrypted Data Packets	24
Figure 3-13 Amazon Echo Dot Communication Diagram	25
Figure 3-14 Data Transmitted By Amazon Echo Dot When Not in Use	26
Figure A-1: Turn Smart Light Bulb On (From Smartphone)	36
Figure A-2 Turn Smart Light Bulb On Response (From Light Bulb)	36
Figure A-3 Turn Smart Light Bulb Off (From Smartphone)	37
Figure A-4 Turn Smart Light Bulb Off Response (From Light Bulb)	37
Figure A-5 Turn Smart Light Bulb On Binary Data (From Smartphone)	38
Figure A-6 Turn Smart Light Bulb On ASCII Data (From Smartphone)	38
Figure A-7 Turn Smart Light Bulb On Response Binary Data (From Light Bulb)	39
Figure A-8 Turn Smart Light Bulb On Response ASCII Data (From Light Bulb)	39
Figure A-9 Turn Smart Light Bulb Off Binary Data (From Smartphone)	40
Figure A-10 Turn Smart Light Bulb Off ASCII Data (From Smartphone)	40
Figure A-11 Turn Smart Light Bulb Off Response Binary Data (From Philips Hue Hub)	41
Figure A-12 Turn Smart Light Bulb Off Response ASCII Data (From Light Bulb)	41
Figure A-13 Communication between Smartphone and Sengled Server	42

Figure A-14 Turn Smart Light Bulb On Binary Data (Example 1)	42
Figure A-15 Turn Smart Light Bulb On Binary Data (Example 2)	43
Figure A-16 Turn Smart Light Bulb Off Binary Data (Example 1)	43
Figure A-17 Turn Smart Light Bulb Off Binary Data (Example 2)	44
Figure A-18 Turn On Smart Plug Binary Data (From Smartphone)	45
Figure A-19 Turn On Smart Plug ASCII Data (From Smartphone)	46
Figure A-20 Turn Off Smart Plug Binary Data (From Smartphone)	47
Figure A-21 Turn Off Smart Plug ASCII Data (From Smartphone)	48
Figure A-22 Screenshot of Communication Between Smartphone and Vine Server	48
Figure A-23 Turn WiFi Thermostat On Binary Data (Before Firmware Update)	49
Figure A-24 Turn WiFi Thermostat On ASCII Data (Before Firmware Update)	49
Figure A-25 Turn WiFi Thermostat Off Binary Data (Before Firmware Update)	49
Figure A-26 Turn WiFi Thermostat Off ASCII Data (Before Firmware Update)	49
Figure A-27 Change Weekly Schedule Binary Data (Before Firmware Update)	50
Figure A-28 Change Weekly Schedule ASCII Data (Before Firmware Update)	51
Figure A-29 Turn WiFi Thermostat On ASCII Data (After Firmware Update)	52
Figure A-30 Turn WiFi Thermostat On ASCII Data (After Firmware Update)	52
Figure A-31: Change Weekly Schedule ASCII Data (After Firmware Update)	52
Figure A-32 Communication Between Smartphone and Sensi Server	53
Figure A-33 Turn WiFi Thermostat to Auto Mode (Example 1)	53
Figure A-34 Turn WiFi Thermostat to Auto Mode (Example 2)	53
Figure A-35 Turn WiFi Thermostat to Off Mode (Example 1)	54
Figure A-36 Turn WiFi Thermostat to Off Mode (Example 2)	54
Figure A-37 Amazon Echo Dot Receiving Data Example	55
Figure A-38 Amazon Echo Dot Transmitting Data Example	55

#### Abstract

Smart home IoT devices are becoming increasingly popular and increasingly prevalent in people's homes. These devices create new potential attack surfaces in people's homes, and therefore it is important that the manufacturers are taking the appropriate measures to secure these devices. The motivation for this work was to determine if these measures were being taken since people could be unknowingly purchasing smart home IoT devices with security or privacy vulnerabilities.

Smart home IoT devices that are available to consumers were purchased and analyzed for this paper. Some of these devices were found to contain privacy vulnerabilities. Therefore, some smart home IoT devices on the market contain a privacy vulnerability, which is they do not encrypt transmitted data over a local WiFi network, and therefore can be subject to a man in the middle attack.

The privacy and security of seven different smart home IoT devices were analyzed including smart light bulbs, WiFi thermostats, a smart plug, and the Amazon Echo. It was found that four of the seven devices do not encrypt transmitted data over the local WiFi network connection, which is a privacy vulnerability. For two of these devices, the transmitted data could be visible in plain text, which can be easily deciphered by an attacker. Three of the four devices that contain a privacy vulnerability were also vulnerable to replay attacks, meaning replaying recorded packets causes the device to perform an action such as turn the lights on. It is discussed how the data obtained due to this privacy vulnerability can be used to track a user's lifestyle habits. From this data an attacker can infer if the user is currently home or away. Lastly, solutions to these vulnerabilities are presented, which includes encrypting the communication data that is transmitted between the different nodes of the smart home IoT devices. For devices that use a point-to-point type of architecture, lightweight encryption techniques are needed and discussed.

vii

#### **Chapter 1 Introduction**

Connected technology has started to become increasingly common in people's homes. These connected devices, which can be found in what has been dubbed the "smart home," has made life more convenient for some people and also made it easier for elderly or disabled people to live independently. While these are inarguably beneficial aspects of these IoT connected devices, there are some drawbacks, which include possible threats to privacy and security of personal data of the users. The smart home has essentially taken devices, such as thermostats and light bulbs, which were never connected to the Internet, and added the ability to do so. The result has been that these devices can be controlled remotely by a user, collect and transmit data to a server, and perform actions automatically based off commands from a server or the collected data.

Connecting devices to the Internet has also created a new wireless cyber attack surface in the home that was not present a decade ago. Data is now transmitted between a smartphone or server and the smart home device, leading to the possibility of a malicious entity stealing or injecting data that can cause harm to the user. While the user has some responsibility to protect themselves against these types of threats, by taking actions such as creating strong passwords to be used with their devices and local WiFi network, the bulk of this responsibility falls on the manufacturers of these IoT smart home devices. Manufacturers must ensure that they are taking the appropriate actions when designing a connected smart home device to prevent leakage of private data or disallow the ability of an attacker to cause any harm.

This research was performed and this paper was written on the basis that some manufacturers were not designing cyber security into IoT smart home devices. Therefore consumers have been purchasing smart home IoT devices that contain cyber security and/or privacy vulnerabilities. Companies attempt to be first to market with their smart home IoT device in order to gain an initial large share of the market [1]. Often the consequence of this is cyber security measures are not included in the original design, and it is often difficult to add retroactively after devices are on the market. In addition, after a smart home IoT device has become popular, such as the Nest Thermostat, more inexpensive alternatives are soon to follow

and are released to the market. A sound cyber security design and implementation can add cost to an IoT smart home device, so therefore measures to protect privacy and cyber attacks may not be taken in these instances [2].

In this paper, several IoT smart home devices are analyzed for security and privacy vulnerabilities including smart light bulbs, smart thermostats, a smart plug, and the Amazon Echo. The results of the analysis are several of these devices have a privacy vulnerability, which is transmitting unencrypted data over a local WiFi network. Since this data is transmitted by everyday devices in the home, it is argued that attackers can use this data to learn about the lifestyle of the user, such as when they leave the home. This is obviously a privacy and safety concern.

This paper is organized as follows: chapter 2 will cover related work, chapter 3 will cover the analysis and findings on the purchased smart home devices, chapter 4 will discuss the vulnerabilities that were found, chapter 5 will discuss the solutions to those vulnerabilities, and a conclusion will be provided in chapter 6. The data obtained from the analysis of the smart home devices will be shown in more detail in Appendix A.

#### **Chapter 2 Related Work**

Research has been done recently in the area of smart home IoT cyber security. Similar studies have been performed where researchers analyzed smart home devices for security and privacy vulnerabilities. In one such study, authors examined the Nest Thermostat and Nest Protect, which is a smart smoke alarm. In this study, the authors analyzed the network traffic of the Nest devices to see if they were able to determine if the user was home or away. From the network traffic, the authors could determine when a transition between "Home" and "Auto Away" modes occurred 67% of the time, and when a transition between "Auto Away" and "Home" occurred 88% of the time. It was also concluded that there is no efficient method to protect against this type of side channel attack. The authors explained that it has been documented in the past that the Nest Thermostat encrypts all data over the local WiFi network, which is the attack surface analyzed in this paper [3]. No analysis was performed on side channels for this paper.

In reference [4], authors also analyzed the Nest Thermostat for existing vulnerabilities in order to find out how simple it would be for an attacker with limited technical knowledge to exploit. These vulnerabilities included packet analysis, credential attacks, and downloading malicious software onto the Nest device. Both downloading malicious software and analyzing the packets failed to deliver any results, since the device would not allow the authors to gain root access and all communication data from the device was encrypted. However, using the Python script that the authors obtained online, they were able to request the current schedule mode of a thermostat from the Nest servers. The authors determined that if they ran this script at scheduled intervals, they could get an accurate picture of when the user was home or away. Since this script is available publicly and does not take much expert knowledge to run, it becomes quite simple for an attacker to learn the habits of someone with a Nest thermostat.

The authors in [5] analyzed similar devices as this paper including the Philips Hue smart light bulb and the Belkin WeMo smart plug. The Nest smoke alarm was also analyzed, but that is not covered in this paper. Some of the same vulnerabilities were found, including the lack of encryption on data transmitted from the device over WiFi, which was discovered to be in the

Philips Hue smart light bulb and Belkin WeMo smart plug. The authors also demonstrated that a replay attack was possible with the Philips Hue device by showing that the light bulbs could be turned on and off using the data that was collected. It was not known at the time of performing the data collection and analysis for this paper that these vulnerabilities had already been discovered as stated by reference [5]. The authors also did not analyze multiple brands of a type of smart device (for example they did not look at any other smart light bulbs outside of the Philips Hue).

After performing the experiments for this paper, research was done to find additional evidence of analysis of the Philips Hue for security and privacy vulnerabilities. It was documented on a blog in reference [6] that the Philips Hue did not encrypt communication of data over local WiFi. This vulnerability has been documented since 2013, where the author in reference [7] initially discovered it.

Because the Philips Hue is one of the most popular smart light bulbs on the market, it has received a lot of attention in the security community. Researchers also analyzed the communication interface between the Philips Hue hub and the smart light bulbs in reference [8], which use the Zigbee protocol. The authors were able to control the smart light bulbs from 350 meters away by exploiting a vulnerability in the Zigbee interface. This attack surface is not considered in this paper, however, as only communication over local WiFi is analyzed.

#### **Chapter 3 Experimentation**

For this study, 5 different devices were analyzed for cyber security and privacy vulnerabilities. This section is organized by the category of smart home IoT device, such as smart light bulbs, and will provide the individual analysis for each device. A discussion on the findings for each category of device will follow the analysis.

#### **3.1 Experiment Setup**

Prior to discussing the analysis of each smart home IoT device, the process used to capture and analyze data should be covered. The main tool used to do so is Wireshark, which is a tool that can be used to capture data packets that are transmitted over Ethernet or Wi-Fi. Version 2.2.7 of the Wireshark tool was used on a MacBook Pro for this investigation. The local WiFi network was setup to use WPA2-PSK with AES encryption.

Because the devices that were analyzed for this paper communicate over WiFi, the 802.11 radio on the laptop was utilized to capture transmitted packets. Wireshark is setup to capture data in "Monitor" mode, meaning it monitors all 802.11 (WiFi protocol) traffic that can be captured by the laptop's radio. Since these experiments were performed in an apartment setting, this meant that there was a lot of unneeded wireless traffic that had to be filtered out. Monitor mode was needed in order to capture the data transmitted between two different devices outside of the laptop, which for these experiments was typically a smartphone and an IoT smart home device.

Since Wireshark was setup in Monitor mode, it would only capture the encrypted data transmitted over the local WiFi networks in the near proximity. Wireshark had to be configured to decrypt the data transmitted over the local WiFi network that the smartphone and smart home IoT devices were connected to. To do so, the SSID and password of the local network were entered into Wireshark. During a data capture, Wireshark has to capture the 4-way handshake that is used in WPA2-PSK (AES), which is transmitted using the EAPOL protocol. With all four EAPOL packets, the SSID, and network password, Wireshark can start decrypting the data transmitted by a device over the local WiFi network. Wireshark will show the IP address of the

transmitting device as the source of the data. The decrypted version of the data will then become available.

Because the 4-way handshake must be captured to decrypt data, it is required that Wireshark is running and monitoring traffic when the smart home IoT device joins the local WiFi network. The easiest way to do this is to power off the device, start the Wireshark data capture, and then power on the device. If the 4-way handshake is captured, then the encrypted data will start appearing in the tool's interface. If not, then this process needs to be repeated until the decrypted data is being captured. It can take several trials in order to capture all four EAPOL packets. It appeared to be more likely for Wireshark to miss one of the EAPOL packets at times of increased wireless traffic, such as in the late evening.

To verify that Wireshark has captured all four EAPOL packets and has started to decrypt the wireless data, it is useful to filter out the rest of the wireless traffic on both the local network and the other WiFi networks in the vicinity. In order to do so, Wireshark was configured to filter on data transmitted or received by the MAC address of the IoT smart home device. The MAC address is often written on the device itself or included in the documentation. It can also be easily found from the IP address currently assigned to the IoT smart home device.

		1	📄 🛅 🔀	🙆 🤇 🔶 🗉	2 🔄	T 🛓	<b>. .</b>
	eapol						
No.		Time	Source	Destination	Protocol	Lengt Info	
	4110	29.886733	Tp-LinkT_29:8	Shenzhen_50:d7:d4	EAPOL	162 Key	(Message 1 of 4)
	4112	29.895813	Shenzhen_50:d	Tp-LinkT_29:81:c5	EAPOL	184 Key	(Message 2 of 4)
	4114	29.898838	Tp-LinkT_29:8	Shenzhen_50:d7:d4	EAPOL	242 Key	(Message 3 of 4)
	4116	29.901538	Shenzhen_50:d	Tp-LinkT_29:81:c5	EAPOL	162 Key	(Message 4 of 4)

#### Figure 3-1 EAPOL Message Capture in Wireshark

Once Wireshark has started capturing and decrypting data, the reverse engineering process can begin. The process followed for this paper was to perform specific actions with the device, write down the timestamp that is recorded in Wireshark, and repeat several times to ensure the recorded data is correlated with the action. Once the data is recorded, Wireshark will show the data captured at the IP address of the smart home IoT device. The data can then be viewed in several forms from the raw hex bytes to the ASCII version of the data.

The tool that was used to view the binary data is Hex Fiend on the MacBook Pro. Hex Fiend shows the hex version of the binary data and can also perform a binary comparison of two different files. The binary comparison was used to verify that data transmitted at two different occurrences was identical in some scenarios.

#### **3.2 Smart Light Bulbs**

The first category of devices that were analyzed was smart light bulbs. These devices are starting to become increasingly popular in the home as it makes it easier to control lights. Smart light bulbs are fairly simple relative to other connected IoT smart home devices. They essentially allow a user to control a light bulb via their smartphone. The light bulbs can be turned on or off, and usually offer a dimming feature as well. Some smart light bulbs can also change color, though none of the products analyzed for this paper offered this feature. For this paper, three different smart light bulbs were analyzed including the TP-Link Smart LED Light Bulb, Philips Hue Smart Light Bulb, and Sengled Element Classic Smart Light Bulb.

## **3.3 TP-Link Smart LED Light Bulb**

The TP-Link Smart LED Light Bulb was the first device that was analyzed. The TP-Link Smart LED Light Bulb does not require a hub to be used, as is the case with many smart light bulbs, which can be an attractive reason for consumers to purchase this device. Instead this device can be controlled directly from the "Kasa" app that can be installed on iOS or Android devices. The Kasa app allows the user to turn the light bulbs on or off, and can also dim the light bulbs to a preferred lighting. Whenever the user changes the lighting using the smartphone app, the app transmits data directly from the smartphone to the smart light bulb. This is shown in figure 3-2.

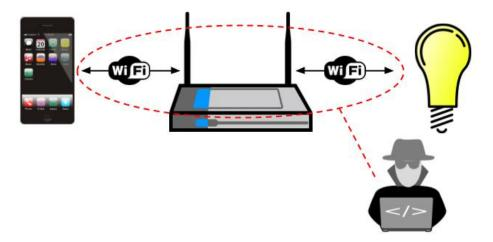


Figure 3-2 TP-Link Smart LED Light Bulb Communication Diagram

To reverse engineer the TP-Link Smart LED Light Bulb, Wireshark was setup to listen to the packets as they were transmitted from the smartphone to the light bulb. The smartphone app was used to turn the light bulb on and off and the timestamp in Wireshark was recorded to ensure packets could be correlated to the action that was performed on the smart device. This was repeated several times so that a pattern of the transmitted data could be obtained.

After taking a look at the resulting data, it became immediately apparent that it was not transmitted in plain text and was either encoded for the application or encrypted. However, the data that was transmitted to turn the light bulb on was identical for each recorded timestamp. The same was true for turning the light bulb off. A binary comparison over the transmitted data between different timestamps was performed in order to prove this. In addition, this same experiment was run with a different smartphone and smart light bulb. The same results were obtained, meaning the data was identical and was independent of the smartphone or smart light bulb used to transmit or receive the commands. Figure 3-3 shows the data transmitted to turn the smart light bulb on.

80 IE Lo In Tr		<mark>io info</mark> L QoS D nk Cont rotocol on Cont	<mark>rmatio</mark> ata, F rol Versi	n lags: . on 4, S	Src: 19	2.168.			168.0.101), Dst: 192.168.0.104 (192.168.0.104) ort: 9999, Seq: 1, Ack: 1, Len: 87
0030 0040 0050 0060 0070		74 c0 98 00 53 d0 53 d0 1 ff 8c f a6 c8 5 f4 9a L e5 84	a8 00 44 7e f2 81 e1 80 af dc e9 80 f0 95	65 c0 bc 50 ec 80 f2 80 b9 c1 f4 90 b7 80	ff 8b e4 91 bd d4 f2 9c	68 f2 ff 25 e7 8e fd 9f b7 d2 c3 af	96 27 65 00 e8 8d b1 dd f0 ca c6 a1	0f 00 a3 b4 b1 c9	E'.@. @teh'. gD~. P%e S
Fram	ne (229 byt	tes) I	Decrypt	ted CCN	IP data	(135 by	rtes)		

Figure 3-3 Data Transmitted From Smartphone to Turn Smart Light Bulb On

The next step was to determine if a replay attack of the transmitted data was possible. To do so, the recorded transmitted data was replayed from a MacBook Pro by using the terminal to pipe the data to the IP address of the smart light bulb and the port that it was listening on. The

replay attack was successful, meaning the laptop could be used to turn the smart light bulb on and off.

The experiment run on the TP-Link Smart LED Light Bulb proved that there are two vulnerabilities: data transmitted over the local network is not encrypted using temporal data and there is no authentication of the device sending the data. It is known that the data is not encrypted using temporal data since the same data is transmitted every time. If the transmitted data were a ciphertext then it would be the result of encrypting the same plain text every time. Therefore it cannot be concluded that no encryption is used, however it is still possible to determine the commands that have been sent to the smart light bulb. Because a replay attack was possible from a laptop, there is no authentication of the device that is currently sending the command. In addition, there are no security measures in place to prevent a replay attack, such as a packet counter.

Lastly, the original experiment was run on firmware version 1.1.2, which is the version the smart light bulbs were shipped with. The firmware was updated to the latest at the time, which is version 1.4.3, and these vulnerabilities were confirmed to still exist in the product. Therefore these vulnerabilities were still present in the TP-Link Smart LED Light Bulbs at the time this paper was written.

#### **3.4 Philips Hue Smart Light Bulb**

The Philips Hue Smart Light Bulb operates differently than the TP-Link Smart LED Light Bulb. The Philips Hue system uses a hub, so there is no direct communication between the smart phone and the smart light bulbs. Instead, the smartphone app sends commands to the hub via WiFi and the hub in turn communicates with the smart light bulbs via the Zigbee protocol. For the purpose of this paper, only the WiFi attack surface was considered, though there have been known vulnerabilities in the Zigbee attack surface as shown in reference [8]. Figure 3-4, below shows a diagram of the Philips Hue system and the attack surface that was monitored for this paper.

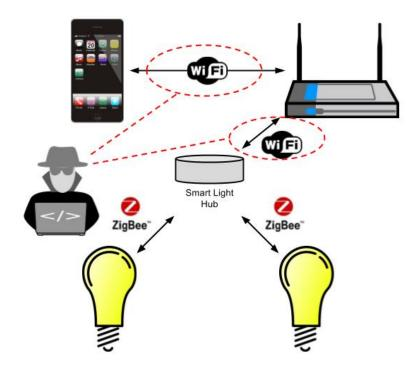


Figure 3-4 Philips Hue Communication Diagram

The same experiment was performed with the Philips Hue Smart Light Bulb. Wireshark was used to collect data while the Philips Hue was turned on and off using the smart phone app. From recording the timestamps and then examining the data, it became clear which data packets were transmitted to control the Philips Hue smart light bulb. For this experiment, the data transmitted from the smartphone to the Philips Hue hub and vice versa was captured.

The results of the experiment showed that the data transmitted by the smartphone to the Philips Hue hub was not encrypted and furthermore was sent in plain text. The response from the hub was transmitted in plain text as well. The Philips Hue uses the JSON format for transmitting data and is always listening on port 80 for commands sent from the smartphone. Further analysis of the data shows that in order to turn a smart light bulb on or off, the smartphone sends a command to a "group." The Philips Hue hub then broadcasts that command to all smart light bulbs that are in that group. Data was collected using two different smart light bulbs on different days, and the only observed difference between the two was the IP address of the Philips Hue bridge had changed.

The next step was to see if a replay attack was successful using the data that was recorded by Wireshark. Similar to the TP-Link Smart LED Light Bulb, the data was piped to the IP address of the Philips Hue hub, which could be found easily since the MAC address was known. The result was the replay attack was successful and therefore the smart light bulbs could be controlled from the terminal on a laptop. Because the data transmitted between the smartphone app and Philips Hue bridge is in plain text and therefore visible to an attacker, it can be manipulated to find and control groups of light bulbs that may be used in a home or small business.

The firmware of the Philips Hue was updated from 1705121051 to the latest at the time of the analysis, which is 1707040932, and the same vulnerabilities could be observed. With both the firmware version the Philips Hue was shipped with and the updated firmware version, plain text data could be recorded and replay attacks were successful. The lack of encryption on the Philips Hue has been discovered by other sources and well documented at this point in references [5], [6], and [7]. This was not known prior to purchasing the Philips Hue for this paper and running this experiment.

#### **3.5 Sengled Element Classic Smart Light Bulb**

The last smart light bulb that was analyzed for this paper was the Sengled Element Classic. With the Sengled Element Classic Smart Light Bulb, the smartphone app titled "ElementHome" can be used to control the light bulbs. Similar to the Philips Hue topology, the Sengled Element Classic Smart Light Bulb uses a hub, which communicates with the smart light bulbs via the Zigbee protocol. Where the Element Classic differs, however, is the smartphone app does not communicate directly with any other Sengled Element device over the local network. Instead the ElementHome app sends commands to a server, which then communicates with the Sengled Element Classic hub. The hub then relays those commands to the smart light bulbs. For the sake of this paper, only the communication between the smartphone and the server, and the sever and the hub were considered. The communication between the hub and the smart light bulbs was not analyzed. Figure 3-5 shows the communication in order to control the smart light bulbs in the Sengled Element Classic system.

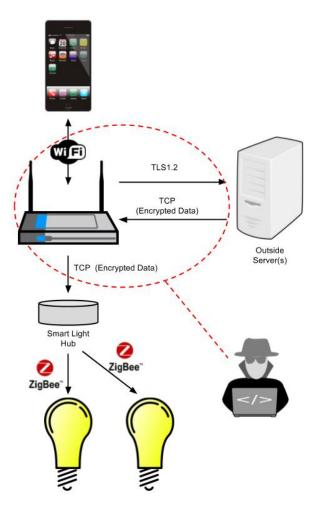


Figure 3-5 Sengled Element Communication Diagram

Data was captured using Wireshark and analyzed to determine if any security or privacy vulnerabilities exist in the Sengled Element Classic Smart Light Bulbs. The data transmitted by the smartphone and received by the Sengled Element Classic server were isolated. It was determined that the communication between the smartphone and the Sengled server is encrypted using the TLSv1.2 protocol. Anytime the ElementHome app on the smartphone was used to send a command to the smart light bulbs, a TLSv1.2 communication session could be seen in Wireshark. The communication from the server to the Sengled Element hub used the TCP protocol. TCP packets of data were transmitted from the server to the Sengled Element hub in order to turn the smart light bulbs on and off. Each time the smart light bulb was turned on and off, different data was transmitted from the server. Therefore, it appears that the data in the TCP packets transmitted from the server are all encrypted via an unknown protocol. The vulnerability

that exists in both the TP-Link Smart LED Light Bulbs and Philips Hue Smart Light Bulbs is not present in the Sengled Element Classic Smart Light Bulbs.

One observation that was made during this analysis is that the Sengled Element Classic appears to use an Amazon Web Services (AWS) server (see figure 3-6) for some communication. AWS offers secure communication through protocols like TLSv1.2. Using an AWS server may make it easier to setup the infrastructure for encrypted communication between the different entities in the system. To include an AWS server, however, Sengled chose a different system architecture than Philips and TP-Link by designing their system to have all communication go through an external server. This makes it easier to encrypt data, however it also makes the product reliant on the AWS service. It can also degrade the performance since communication is now occurring outside of the local network, which can cause an increased latency.

No.		Time	Source	Destination	Protocol
	10143	61.904073	192.168.0.105	ec2-34-212-15-42.us-west-2.compute.amazonaws.com	TCP
	10152	61.959775	ec2-34-212-15-42.us-west-2.compute.amazonaws.com	192.168.0.105	TCP
	10154	61.960784	192.168.0.105	ec2-34-212-15-42.us-west-2.compute.amazonaws.com	TCP
	10168	62.059476	ec2-34-212-15-42.us-west-2.compute.amazonaws.com	192.168.0.105	TCP
	10171	62.093995	192.168.0.105	ec2-34-212-15-42.us-west-2.compute.amazonaws.com	TCP
	10224	62.400023	ec2-34-212-15-42.us-west-2.compute.amazonaws.com	192.168.0.105	TCP
	10226	62.400825	192.168.0.105	ec2-34-212-15-42.us-west-2.compute.amazonaws.com	TCP
	10257	62.434711	192.168.0.105	ec2-34-212-15-42.us-west-2.compute.amazonaws.com	тср

Figure 3-6 Sengled Communication with Amazon Server

Though the TCP packets transmitted by the external server all appear to be encrypted, it was still possible recorded packets could be used for a replay attack. The packets that were collected during the experiment were replayed, however the attack was unsuccessful. Therefore the Sengled Element has measures in place to prevent replay attacks.

#### **3.6 Smart Light Bulb Discussion**

As mentioned in the previous sections, three different smart light bulbs were analyzed for security and privacy vulnerabilities. The results have been summarized in table 3-1 below. A privacy vulnerability, which is the lack of encryption on the data transmitted over the local WiFi network, was found in two of the three smart light bulbs that were analyzed. The Sengled Element Classic did not have this privacy vulnerability so therefore it is considered to be the most secure out of all three. The Philips Hue was the worst offender since the transmitted data is visible in plain text, and therefore does not take as much technical expertise to view the data. Though the TP-Link Smart LED Light Bulb does not transmit data in plain text, it does still contain this privacy vulnerability and can be subject to a man in the middle (MITM) attack.

Smart Light Bulb	Does Not Encrypt Data	Data Visible in Plain Text	Replay Attack Successful	Vulnerable to MITM Attack
TP-Link	Unknown	No	Yes	Yes
Philips Hue	Yes	Yes	Yes	Yes
Sengled Element	No	No	No	No

Table 3-1 Smart Light Bulb Security and Privacy Analysis Results

One may not think that being able to see the data transmitted by a smart light bulb is a problem since all one has to do to see the state of the lights is look through a window. However, the issue with this privacy vulnerability is that it can be used by an attacker to learn about the lifestyle of the user. With this vulnerability it becomes possible for an attacker to record the data transmitted by a smartphone to a smart light bulb via a man in the middle attack. If that data were to be recorded over a longer period of time, an attacker could infer that the user is not home during the periods when the light bulbs are turned off. Though it is generally known that most people are not home during the weekday and most businesses are closed at night, recorded smart light bulb data could show any deviations from the norm. This information could be used for a break in or just to track the user. Outside of the use case of the malicious attacker, IoT smart home devices should take as much precautions as possible to not leak user data.

The limitation of the argument in the previous paragraph is that an attacker needs access to the local WiFi network in order to record data from the TP-Link or Philips Hue smart light bulbs. This is an obstacle that could stop novice attackers, however, attackers with more advanced technical knowledge could overcome this by exploiting some of the known vulnerabilities in the WiFi encryption protocols. This is discussed more in detail later in this paper, as it is relevant to the other IoT smart home devices that are also analyzed. There is also the use case where people either have weak passwords that can be easily guessed (such as "password" or the letters on the home row of the keyboard) or places where guests are given the password to a network, such as an AirBnb. In these scenarios, smart light bulbs cannot rely on the WiFi protocol to encrypt the data to keep it private. In addition, the fact that one of the smart light bulbs analyzed, the Sengled Element Classic, did encrypt all communication gives credence to the argument that user data transmitted by a smart light bulb application should be protected.

#### 3.7 Smart Plug – Belkin WeMo

One smart plug was analyzed for this paper, which is the Belkin WeMo. The Belkin WeMo allows the user to control the power input to any device that plugs into the wall. This can be quite useful to a user since they can turn a "dumb" device into a smart one that can be controlled from their smartphone, such as a window air conditioning unit. The Belkin WeMo device works similarly to the TP-Link Smart LED Light Bulb since it essentially uses point-topoint communication over local WiFi as shown in figure 3-7. When the user turns the power on or off from the plug using the "WeMo" smartphone app, data is sent directly to the smart plug.

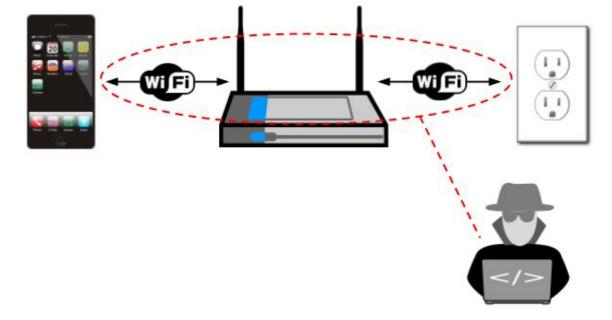


Figure 3-7 Belkin WeMo Communication Diagram

The data collection and analysis process was applied to the Belkin WeMo smart plug. The resulting data showed that data transmitted by the smartphone, and the response data from the smart plug, is in plain text and therefore is not encrypted. The Belkin WeMo uses an XML SOAP format for communication over the local WiFi network (see figure 3-8). In addition, a replay attack of the recorded data was successful, so therefore by piping data from a laptop the Belkin WeMo device could be controlled.

••	Wireshark · Follow TCP Stream (t	tcp.stream eq 106) · belkin_wemo_smart_p	olug_capture_2017_09_21
Conten SOAPAC Conten HOST:	upnp/control/basicevent1 H t-Type: text/xml; charset= TION: "urn:Belkin:service: t-Length: 383 192.168.0.105:49153 gent: CyberGarage-HTTP/1.0	="utf-8" :basicevent:1#SetBinaryState"	
xml</td <td>version="1.0" encoding="ut</td> <td>tf-8"?&gt;</td> <td></td>	version="1.0" encoding="ut	tf-8"?>	
<s:env< td=""><td>elope xmlns:s="http://sche s.xmlsoap.org/soap/encodir</td><td>emas.xmlsoap.org/soap/envelope/"</td><td><pre>s:encodingStyle="http://</pre></td></s:env<>	elope xmlns:s="http://sche s.xmlsoap.org/soap/encodir	emas.xmlsoap.org/soap/envelope/"	<pre>s:encodingStyle="http://</pre>
<u:so <bio <du< td=""><td></td><td>n:Belkin:service:basicevent:1"&gt;</td><td></td></du<></bio </u:so 		n:Belkin:service:basicevent:1">	
<td>N&gt; SetBinaryState&gt;</td> <td></td> <td></td>	N> SetBinaryState>		
<td>ody&gt; velope&gt;</td> <td></td> <td></td>	ody> velope>		
5 <mark>client</mark> pkt	s, 0 server pkts, 0 turns.		
192.168	3.0.101:63909 → 192.168.0.105:4	49153 (611 ᅌ Show and save data as 🏹	ASCII ᅌ Stream 106 🗘
Find:			Find Next
inu.			Filld Next
Help	Filter Out This Stream	Print Save as Back	Close

# Figure 3-8 Belkin WeMo XML SOAP Format

The Belkin WeMo contains two vulnerabilities: Communication over the local WiFi network is not encrypted and there is no authentication of the user or device making a request. From the plain text data in the SOAP container it can be seen that there is no data used to describe the originator of the request. The information leaked by the device contains the transmitted command and an attacker would know the time the smart plug is used based on when the data was recorded. While this vulnerability is still a privacy concern, this is less of a safety concern for the user. The reason is an attacker from outside of the home would have no knowledge of what the plug is connected to or how often it is used. Turning on and off a plug without knowing what it is connected to may not give much information on user habits or lifestyle. However, from a privacy standpoint it is still user information that is essentially being broadcasted on a local network, which is a privacy vulnerability.

# 3.8 Smart and WiFi Thermostats

One of the original and more popular smart home IoT devices is the smart thermostat. Many people are interested in these devices because they can make their lives easier, help them save money on energy costs over the long term, and also help to reduce the environmental footprint of homeownership. Not every single person who owns a smart thermostat purchased one for all of these reasons, however most certainly did so for at least one of them. Because smart or connected thermostats are designed to either learn the behavior of the user or run on a schedule that can be updated from a smartphone app, there is a large amount of personal information that is stored on these devices or servers, and possibly communicated on a daily basis.

For this paper two smart thermostats were analyzed: the Vine WiFi Thermostat and the Sensi WiFi Thermostat. In this section both thermostats will be analyzed to determine if either contain the privacy vulnerability that was discovered to be in some of the smart light bulbs and the Belkin WeMo smart plug. Arguably the most popular smart thermostat currently on the market is the Nest thermostat. It has been stated in reference [4] that the Nest thermostat encrypts data. Though other vulnerabilities have been discovered in the past such as the ability to determine the current mode from running a python script as described in reference [4].

#### 3.9 Vine WiFi Thermostat

The Vine WiFi Thermostat essentially works in the same manner as a normal thermostat, but can be controlled via a smartphone app called "Vine Control." The actual thermostat has a touchscreen interface. From the smartphone app the user can set the current temperature, turn on and off the AC or heat, and also set a schedule for the thermostat to run on. The ability to toggle the heat or AC from a smartphone is incredibly convenient as one often forgets to manually set the temperature as they are leaving the house. To communicate with the WiFi thermostat, the smartphone app first sends commands to the Vine server. The Vine server then processes the commands and communicates with the Vine WiFi thermostat. Because a WiFi thermostat just controls the heating and cooling of a house, it does not require as much of a real time response as a smart light bulb. Therefore the latency that comes with funneling all communication through a server does not have a severe negative impact on the user experience.

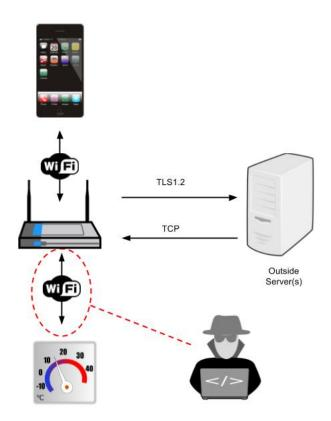


Figure 3-9 WiFi Thermostat Communication Diagram

For this paper the communication between the smartphone and the server, as well as the server and the Vine WiFi Thermostat were analyzed. From the recorded data, it was found that the communication between the smartphone and the server was encrypted via the TLSv1.2 protocol. This means that all data transmitted by the smartphone was found to not have the previously mentioned privacy vulnerability. However, after the analyzing the data that is transmitted by the server to the WiFi thermostat, it became apparent that some of the communication did not only lack encryption, but was also in plain text. This data included commands used to turn the thermostat on and off and to set the current temperature. The most concerning part of this, however, was even the command used to set the weekly schedule could be viewed in plain text by an attacker as shown in figure 3-10 (see Appendix A on more details on how to read the information in this data structure). From the weekly schedule, it would be quite simple for an attacker to infer that if the temperature is set to a higher value in the summer or to a lower value in the winter that those would be times when no one is home. This is a huge privacy concern as the server that communicates with the WiFi thermostat is essentially broadcasting information about the user in plain text. The limitation of this attack, however, is

this data is transmitted by the server and not the WiFi thermostat, meaning this private data can only be recorded when the user is making a change to their schedule. If the user changes their schedule once and leaves it for the entire season, then the attacker would have only one chance to record that communication to learn the user's lifestyle.

```
{"count":"181",
      "t_count":"0",
      "cmd":"device/set model info",
      "device id":"845dd750d7d4",
      "timestamp":1508608716104,
      "mode":"1","limit":"60-85",
      "name":"Summer-01",
      "state":1,
      "model id":195592,
      "data":
      {
             "unit":"F",
             "items1":[
                   {"c":"0","t":"85","h":"0"},
                    {"c":"0","t":"78","h":"360"},
                    {"c":"0","t":"85","h":"480"},
                    {"c":"0","t":"78","h":"1020"},
                   {"c":"0","t":"85","h":"1320"}],
             "items2":[
                   {"c":"0","t":"85","h":"0"},
                    {"c":"0","t":"78","h":"360"},
                    {"c":"0","t":"85","h":"480"},
                    {"c":"0","t":"78","h":"1020"}
                    {"c":"0","t":"85","h":"1320"}],
             "items3":[
                   {"c":"0","t":"85","h":"0"},
                    {"c":"0","t":"78","h":"360"},
                    {"c":"0","t":"85","h":"480"},
                    {"c":"0","t":"78","h":"1020"},
                   {"c":"0","t":"85","h":"1320"}],
             "items4":[
                   {"c":"0","t":"85","h":"0"},
                    {"c":"0","t":"78","h":"360"},
                   {"c":"0","t":"85","h":"480"},
                   {"c":"0","t":"78","h":"1020"},
                   {"c":"0","t":"85","h":"1320"}],
             "items5":[
                   {"c":"0","t":"85","h":"0"},
                    {"c":"0","t":"78","h":"360"},
                   {"c":"0","t":"85","h":"480"},
                    {"c":"0","t":"78","h":"1020"},
                    {"c":"0","t":"85","h":"1320"}],
             "items6":[
                   {"c":"0","t":"85","h":"0"},
                    {"c":"0","t":"78","h":"480"},
                    {"c":"0","t":"60","h":"840"},
                    {"c":"0","t":"78","h":"855"},
                    {"c":"0","t":"61","h":"870"},
                    {"c":"0","t":"85","h":"1320"}],
             "items7":[
                   {"c":"0","t":"85","h":"0"},
                    {"c":"0","t":"78","h":"480"},
                    {"c":"0","t":"85","h":"1320"}]
      }
}
```

Figure 3-10 Vine WiFi Thermostat Schedule Change Data

A replay attack was attempted on the Vine WiFi thermostat and was unsuccessful. From the data transmitted by the server, a packet counter appears to be used to prevent this. An attempt was made to manipulate this packet counter in order to control the Vine WiFi thermostat from a terminal on a laptop, however this was still unsuccessful.

The last step when analyzing the Vine WiFi Thermostat was to update the firmware and see if the privacy vulnerability still exists. The Vine WiFi thermostat was shipped with firmware version 1.2.3 and was updated to version 1.3.1 for this experiment. After doing so, it could be seen that all communication between the server and the WiFi thermostat was now encrypted. The privacy vulnerability that was found when first analyzing this device was fixed in a firmware update. This was a very interesting finding as it shows that Vine is aware of the privacy vulnerability that exists in their devices as shipped from the manufacturer and was able to resolve the issue retroactively, which can be difficult to do with cyber security solutions. The problem with this implementation is that the Vine WiFi Thermostat did not force the user to update the firmware in order to keep operating the device. The Vine WiFi thermostat was used for several days operating at firmware version 1.2.3 with the security vulnerability without the application ever forcing an update. Since a privacy vulnerability is present in firmware version 1.2.3 and is something that would not be easily noticeable by the user, there should be a mechanism that requires the user to update to a more secure version. Many users either would not bother to perform a firmware update, or may not have the technical capability of doing so. This would leave users operating the Vine WiFi Thermostat in a state where data containing information about their lifestyle could be broadcasted by the server. After updating the firmware, replay attacks were still not successful. Assuming that a packet counter was still being used but was now encrypted, it would make replay attacks increasingly more difficult to be carried out by an attacker.

#### 3.10 Sensi WiFi Thermostat

The Sensi WiFi Thermostat works in a similar manner to the Vine WiFi Thermostat. The user can control the heat, AC, or temperature settings with the physical buttons on the thermostat or with the "Sensi" smartphone app. The communication model of the Sensi WiFi Thermostat is also the same in the fact that the smartphone communicates with a server, which then in turn communicates with the WiFi thermostat itself (see figure 3-9). Therefore all communication between the smartphone app and the thermostat is routed through a server. The attack surfaces

that were analyzed for this paper included the communication between the smartphone and the server, as well as the communication between the server and the WiFi thermostat.

Data was recorded using Wireshark and analyzed to determine if a privacy vulnerability exists. It was found that TLSv1.2 is used to encrypt communication between the smartphone app and the sever, meaning this attack surface did not contain the privacy vulnerability. It was also found that the data transmitted by the server to the Sensi WiFi Thermostat was encrypted as well. A replay attack was attempted on the Sensi WiFi thermostat, by replaying the encrypted TCP packets transmitted by the server, however this was found to have no effect. Therefore it was found that the Sensi WiFi thermostat encrypted all communication and does not contain the privacy vulnerability previously described in this paper.

#### 3.11 Smart and WiFi Thermostat Discussion

Because a thermostat typically changes the environment based on the times that people are present or away, it is crucial that the transmitted data is protected and not available for an attacker to intercept via a man in the middle attack. Two WiFi thermostats were analyzed for this paper, one of which, the Vine WiFi thermostat, was found to have a privacy vulnerability in an older firmware version. Though this vulnerability was fixed in a later firmware version, this is still a flaw since the user is not required to update the firmware of the device. This is also an example of how cyber security was not included in the original design, but rather was added retroactively. Because the Vine WiFi thermostat system design routed all communication between the smartphone and thermostat through a server, it makes it easier to secure this communication channel via a firmware update. Response time was not measured before and after the firmware update, however encryption typically will degrade performance. Therefore it is quite possible additional latency was added to the response time of the WiFi thermostat. In the case of a thermostat, this should not cause the user experience to suffer since the response time to turn on the AC or furnace does not need to be immediate. However, for other types of smart IoT devices, adding cyber security retroactively could degrade performance enough to cause the user experience to suffer. This is especially true in cases where the microcontroller performance requirements did not take encryption or decryption into account during the initial design.

Instead of adding measures to protect the user's privacy retroactively, it is a better practice to include these measures into the device's initial design itself. This will eliminate the need for the user to update the firmware in order to protect their own private data, which is

beneficial since the user cannot always be trusted to perform firmware updates. Designing cyber security into the product ensures all the required sub-systems are in place for the solution. For example, there is often much that is needed on the backend for a cyber security solution including encryption services. This must be designed in such a way that keys used for encryption and decryption do not get re-used, and user experience does not suffer from degraded performance.

In the case of the Vine WiFi Thermostat, after the firmware update to version 1.3.1 was performed, encryption was added to protect the data of the user. However, instead of encrypting the entire packet of transmitted data, the Vine WiFi Thermostat instead encrypts the data within the actual packet. This is shown in figure 3-11. In the data packet there are two values, "k" and "v," which can be read by an attacker. The "k" value always contains a number and the "v" value always contains encrypted data that cannot be easily read. However, one observation that was made during this experiment is that sometimes packets are transmitted with the same "k" value. This occurred for a "k" value of 77 and there was a match between the beginning portions of the "v" variable data. This suggests that the "k" value is referring to a key that is used to encrypt and decrypt the data, and that keys are also reused to send data securely. The match between the binary data can be seen in figure 3-12.

<ul> <li>IEEE 4</li> <li>Logica</li> <li>Intern</li> <li>Transa</li> </ul>	al-Link Cont net Protocol	ata, Flags: .p rol Version 4, Src: rol Protocol, Sr	47.88.101.246 (47.		92.168.0.103 (192.168.0.103) Ack: 2388, Len: 177	
0010         2f           0020         7d           0030         81           0040         22           0050         33           0060         35           0070         38           0080         39           0090         4c           0040         66           00c0         4f           0040         5a           0040         5a           0040         5a	06         b2         6f         2f           28         61         59         00           3a         22         74         45           55         4d         2f         32           50         4b         62         58           67         57         63         68           62         59         63         63           74         74         47         47           30         4f         63         67           33         51         66         44	$\begin{array}{cccccccccccccccccccccccccccccccccccc$	0         00         d9         42         32         40         00           3         00         67         00         50         c0         a5           3         40         04         43         b0         00         a5         a5           3         40         04         34         b0         00         a5         a5	<pre>//%EB2@. //%E</pre>		

Figure 3-11 Vine WiFi Thermostat Encrypted Data



Figure 3-12 Comparison Between Vine WiFi Thermostat Encrypted Data Packets

# 3.12 Amazon Echo Dot

The last device analyzed for this paper is the Amazon Echo Dot. The Amazon Echo Dot is a voice assistant and is becoming an increasingly popular device with consumers. It can be used to control smart home devices via voice control and can interact with the user. "Alexa" is the name of the voice personality on the Amazon Echo Dot that interacts with the user. The user can then ask or command Alexa to perform a task and the Amazon Echo Dot follows through on the action. The Amazon Echo Dot connects to external Amazon servers to retrieve data or determine which action should be taken.

Using Wireshark, data was recorded and analyzed when various voice commands, such as having the Amazon Echo Dot read through the news, were performed. When voice commands were used with the Amazon Echo Dot, spikes of transmitted and received data could be seen in Wireshark. It was found that all transmitted and received data from the Amazon Echo dot was encrypted using TLSv1.2. Therefore the data in the communication from the Amazon Echo Dot is protected from any prying eyes. This experiment did not find the previously mentioned privacy vulnerability in the Amazon Echo Dot can be viewed in figure 3-13. The user issues voice commands to Alexa on the Amazon Echo Dot and then all data communication occurs with Amazon servers via the TLSv1.2 protocol.

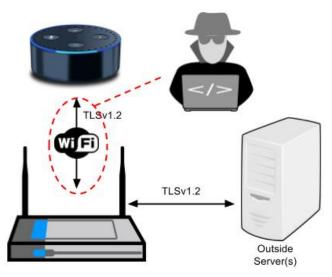
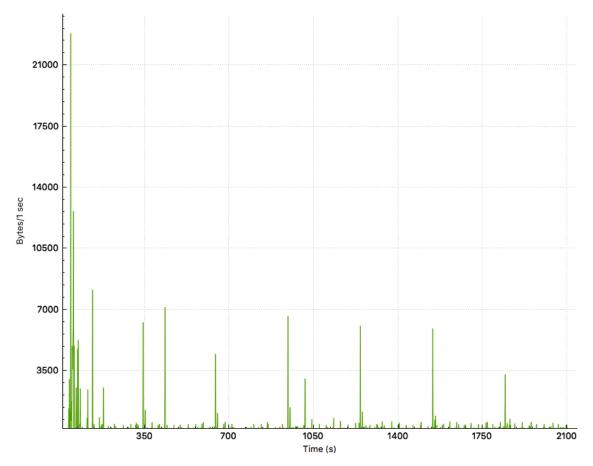


Figure 3-13 Amazon Echo Dot Communication Diagram

Given the size and technical expertise of Amazon, it is not surprising that Amazon would encrypt data transmitted by their IoT devices. It has also been documented in reference [9] that the TLSv1.2 protocol is used for secure communication, though this was not known at the time the experiment was performed.

As mentioned in a previous paragraph, when the Amazon Echo Dot is in use, a spike of communication data between the Amazon Echo Dot and the Amazon servers can be seen with

Wireshark. In addition, Wireshark was used to record the transmitted data when the Amazon Echo Dot is not in use. The data was graphed (see figure 3-14) and shows that about every five minutes, a spike of just less than seven kilobytes of data is transmitted by the Amazon Echo Dot. It is unknown what the exact content is of this data and it may be just a simple heartbeat message transmitted by the Echo Dot to the servers. However, this was an interesting finding as a lot of information can be contained in seven kilobytes of data.



Wireshark IO Graphs: wireshark\_en0\_20170829205621\_Rw1zKf

Figure 3-14 Data Transmitted By Amazon Echo Dot When Not in Use

## **Chapter 4 Privacy Vulnerability Discussion**

## 4.1 Privacy Vulnerability

Seven smart home IoT devices were analyzed for this paper and four of the devices were found to have a privacy vulnerability. As shown in table 4-1, The TP-Link Smart LED light bulb, Philips Hue Smart light bulb, Belkin WeMo smart plug, and the Vine WiFi thermostat all had a lack of encryption on transmitted data over a local WiFi network. Instead, these devices relied on the local WiFi network to encrypt and protect their data. This chapter will discuss why not encrypting data transmitted over a local WiFi network is a privacy vulnerability. It will also discuss the reason the encryption provided by a WiFi network cannot reliably be counted on to protect user data and whether the TLSv1.2 protocol, which is used in several of the analyzed devices communication scheme, contains any vulnerabilities.

Smart Home IoT Device	Does Not Encrypt Data	Data Visible in Plain Text	Replay Attack Successful	Vulnerable to MITM Attack
TP-Link Smart Light Bulb	Unknown	No	Yes	Yes
Philips Hue Smart Light Bulb	Yes	Yes	Yes	Yes
Sengled Element Smart Light	No	No	No	No
Bulb				
Belkin WeMo Smart Plug	Yes	Yes	Yes	Yes
Vine WiFi Thermostat (v1.2.3)	Yes	Yes	No	Yes
Vine WiFi Thermostat (v1.3.1)	No	No	No	No
Sensi WiFi Thermostat	No	No	No	No
Amazon Echo Dot	No	No	No	No

Table 4-1 Security and Privacy Analysis Results

#### 4.2 Lack of Encryption of Transmitted Data over Local WiFi Network

One concern that many individuals have over smart home IoT devices is privacy. Consumers have to trust the manufacturers and developers of these devices that they are protecting their data, only storing data that is absolutely required for the use of the device, and not exposing them to any cyber or physical threats. In the case of four of the analyzed devices, the privacy of the user's data was not being protected. Anyone who knows the credentials to the WiFi network that these devices are connected to can listen to the transmitted data and observe from the data when these devices are used. An attacker can also infer from the data transmitted by a smart home IoT device if anyone is home. If this data is tracked over a longer period of time, an attacker can determine that when the lights are turned off that the user is either asleep or has left the home. The thermostat optimizes the climate of the home to save money when the user is away and to keep the building at ideal temperatures when the user is home. This data conveys the lifestyle of the user to an attacker. An attacker could then use this information to decide when to break into a home, knowing that no one will be there at specific times. Homes that contain smart IoT devices that broadcast this information could become a target. This scenario may seem unlikely, however the privacy vulnerability discovered in four of the seven devices analyzed for this paper certainly makes this possible.

There are many more smart home IoT devices on the market that were not analyzed for this paper. Given that over half of the analyzed devices for this paper were found to have a privacy vulnerability, it is likely that this same privacy vulnerability exists in additional smart home IoT devices. Manufacturers are either overlooking this vulnerability, or are not making cyber security enough of a priority when designing these devices.

#### 4.3 WiFi Vulnerabilities

Devices that do not encrypt the transmitted data over a WiFi network are essentially relying on the WiFi network encryption to protect the data. The problem with this is that some of the encryption protocols used for WiFi networks have known security vulnerabilities. In some cases, an attacker can gain authorized access to a network or can retrieve the key to read the transmitted data over the network. One of the most obvious security flaws in WiFi networks is the use of weak passwords. This can include passwords that are easy to guess such as "password" or the address of the home. However, according to reference [10] even passwords that are less than twenty characters can be broken. The issue with twenty characters is it can be

much tougher to remember, so people often choose a shorter and easy to remember password, which can be subject to a dictionary attack. Nowadays, the default password on many WiFi networks uses a long string of alphanumeric characters, which provides a sufficient level of security as long as the user does not change it.

The security protocols that are available for use on most home routers include WPA2-PSK and WEP. It has been well documented that the WEP protocol contains security flaws and therefore should not be used to protect a WiFi network. According to reference [11], in the WEP protocol packets can be both forged and replayed. Packets can also be modified in a manner where it cannot be detected. Lastly there is available software that can be used to brute force the key to the network, which would allow an attacker to gain access. Once the attacker has access to the WiFi network they would have the ability to take advantage of the privacy vulnerability found in four of the devices analyzed for this paper. In addition, many wireless routers still support the WEP protocol.

The WPA2-PSK protocol has largely been seen as more secure in comparison with the WEP protocol as long as the Advanced Encryption Standard (AES) protocol is used. WPA2-TKIP, which uses the Temporal Key Integrity Protocol (TKIP) has known vulnerabilities, but according to [12] was never meant to be a long term solution, but rather to overcome the vulnerabilities in WEP. WPA2-PSK using AES did not have any known vulnerabilities until it was recently discovered that some devices were vulnerable to a key re-installation attack. In the key re-installation attack, the attacker replays the third message in the four-way handshake used to authenticate a node onto a WPA2 network. This forces the node to re-install itself onto the network using an already used session key. When this occurs, the packet counter is reset back to the default value of zero, thus making the node vulnerable to replay attacks. In addition, packets can be decrypted meaning data transmitted from devices such as those analyzed for this paper can be seen by an attacker [12]. The devices analyzed for this paper were not analyzed by the authors of the referenced paper. Therefore it is not conclusive that these devices would be vulnerable to a key re-installation attack. Though the authors mentioned that any device that uses WiFi is vulnerable to some form of a key re-installation attack. Manufacturers of some WiFi devices have since released an update that provides a patch to this vulnerability, however this would require the user to perform a firmware update.

Because there are known security vulnerabilities in WiFi protocols, they cannot be completely relied on to protect the data transmitted by smart home IoT devices. When the vulnerability in the WiFi network is stacked on the vulnerability of a smart home IoT devices as seen in four of the seven analyzed, it gives an attacker the ability to read the data transmitted by the device without even knowing the network password. The result of this is the attacker can learn the lifestyle habits of the user.

#### 4.4 Vulnerabilities in TLSv1.2 Protocol

The Transport Layer Security (TLS) protocol is used by many different types of applications for secure communication. As shown in earlier sections, the TLSv1.2 protocol is used in several of the IoT smart home devices that were analyzed for this paper including the Sengled Element smart light bulb, the Vine WiFi thermostat, the Sensi WiFi thermostat, and the Amazon Echo. In order to verify the security and privacy of the data for these devices, it was explored whether there were any known vulnerabilities in the TLSv1.2 protocol.

One vulnerability was discovered with the TLSv1.2 protocol and it only exists on servers that also support SSLv2 and 40-bit export cipher suites. This attack is referred to as Decrypting RSA using Obsolete and Weakened eNcryption (DROWN). It relies on the fact that servers that use the same certificates for different protocols and therefore the certificates used with the SSLv2 protocol, which is known to have a vulnerability, are also used with TLSv1.2. In the case of SSLv2 the 40-bit export cipher suite means that only 40 bits out of the 128 bits used for a key are encrypted, the remaining 88 bits are transmitted in plain text. The DROWN attack is able to exploit the weak 40-bit cipher to decrypt one in a thousand TLSv1.2 ClientKeyExchange messages, revealing the session key. An attacker can then use the session key to decrypt TLSv1.2 messages in that specific session. The authors of reference [13] estimate that about 33% of HTTPS servers are vulnerable to the DROWN attack. It is unknown whether any of the smart home IoT devices analyzed for this paper are vulnerable to the DROWN attack. Though SSLv2 is known to be obsolete so it is unlikely any of the analyzed devices are vulnerable to this attack.

There are other vulnerabilities that have been discovered to exist in TLS in the past and have been patched on some servers. In reference [14], each of the vulnerabilities are listed as well as the percentage of sites that contain those vulnerabilities. It was found that 37.1% of sites do not have adequate security when using the TLS protocol. However this does take into account the configuration of sites as well as sites that run different versions of TLS. It is unknown if any

30

of the servers used with the smart home IoT devices that were analyzed for this paper were scanned or if they would be in this group. Because the analyzed devices are all somewhat newer products, it would be unlikely they are communicating with servers that have not been patched for the latest vulnerabilities.

#### **Chapter 5 Solutions to the Privacy Vulnerability**

The problem that needs to be solved is a lack of encryption on the communication data used with smart home IoT devices. The simple answer to this problem is just to add encryption. While on the surface, this will solve the problem, the solution is more complicated because of the resource constrained nature of these devices. This chapter will discuss the challenges of encrypting communication with IoT smart home devices, methods that can be used to solve this problem, and finally a recommendation will be given.

Smart home IoT devices have limited processing power and can also have limited battery power. In the case of smart light bulbs, smart thermostats, and smart plugs, they all draw their power from the 120 V AC available in the home so battery power is not a concern. However, in order to manufacture smart home IoT devices at a competitive price, the devices were most likely designed with limited processors. In terms of cyber security, this adds a challenge to securing these systems with functionality such as encryption and decryption. For smart thermostats, light bulbs, and plugs, adding encryption to communication can potentially result in a delayed response time. The software used to control the device has to decrypt transmitted data from a server or smartphone and then encrypt the response, which can take a considerable amount of time depending on the encryption algorithm. Therefore, processing power is one of the main factors that needs to be considered when deciding how to secure smart home IoT devices.

The analyzed smart home IoT devices can be split into two different categories: devices that communicate with an external server and devices that do not have any communication with an external server. For devices where an external server is involved it is easier to solve the lack of encryption problem since the server is able to provide the backend solution for more complex encryption protocols. For this reason, the analyzed devices that used a server, which were the Sengled Element, Vine WiFi thermostat, the Sensi WiFi thermostat, and the Amazon Echo all used the TLSv1.2 protocol for communication between a smartphone and the server. Recent smartphones all have increased processing power as well and can support using the TLSv1.2 protocol without any noticeable degradation in performance. Communication between the server

32

and the smart device then encrypts TCP packets that are transmitted from the server to the IoT smart device. This is a secure solution, which is already being used by the Sengled Element, Sensi WiFi Thermostat, and the Amazon Echo. The Vine WiFi thermostat had a privacy vulnerability in an older version of firmware, however added encryption to the data inside of the actual TCP packet. The difference is the data is still visible within the packet, but the contents are encrypted. It is unknown what encryption protocol is used, and it is possible this is a secure solution. However, for smart home IoT devices that use a backend server for communication between a smartphone and the actual device, it is recommended to use TLSv1.2 for secure communication between the smartphone and the server and then to encrypt the entire TCP packet transmitted from the server to the smart IoT device.

For IoT smart home devices that use a point-to-point architecture, meaning a smartphone communicates directly with a device over a WiFi network, it is important that a lightweight encryption protocol is used. Encryption protocols used with PCs, such as RSA, are too resource intensive for applications such as a smart light bulb. This would especially be true for the TP-Link smart light bulb, where all processing power is contained in the actual light bulb. In addition, a packet counter should be used to prevent replay attacks. For devices such as a smart light bulb, or smart plug, the actual data transmitted is quite simple, and without a packet counter the contents may not vary by much. The packet counter ensures the plain text data changes and therefore the cipher text data will change as well, which adds a level of difficulty in determining the plain text.

Lightweight encryption typically refers to protocols that can be run on devices with fewer resources. This includes battery-powered devices and devices with constrained processors. Reference [15] analyzed several different lightweight encryption protocols and decided upon a few general rules. Overall, their conclusion was that specialized or configurable hardware, such as an FPGA, could be used to increase the processing time of the encryption protocols. The authors also conclude that stream ciphers are faster than block ciphers. However, for the point-to-point applications that were analyzed for this paper, which includes smart light bulbs and smart plugs, block cipher protocols are a better option than stream ciphers. The reason for this is the commands transmitted to the device are quite simple and just need to turn the device on, off, or set the dimming value in the case of a smart light bulb. A block cipher would create more variation in the ciphertext since it would provide encryption over the entire block of data. In

33

addition, the amount of data transmitted between the smartphone and the device is always known. According to reference [16], lightweight block ciphers include protocols with smaller block sizes, smaller key sizes, and less computationally complex operations. These devices only need to transmit a small amount of data so therefore large block sizes are not needed as well. While a standard protocol such as AES-128 may give sufficient security for IoT applications, there are even more "lightweight" protocols available that may provide better performance. If the performance is degraded on a smart light bulb or a smart plug to the point that it takes several extra seconds to turn on or off, the user experience will suffer. DESL and PRESENT are lightweight encryption protocols that have a 64-bit block size and would be sufficient for these applications. SIMON and SPECK are other options as well.

In general symmetric cryptographic algorithms require less resources than asymmetric cryptographic algorithms, which is why the suggested algorithms listed above are symmetric. However, reference [17] points out that the invention of Elliptic Curve Cryptography (ECC) has brought asymmetric cryptography to embedded devices. ECC requires less memory and computations than other asymmetric algorithms, such as RSA. The authors of [17] also suggest a scheme that uses identity strings for the public keys instead of certificates for asymmetric encryption. A base station is then used to generate the private keys. Stateful encryption is used, which means some of the computation for public key encryption can be re-used improving the efficiency of the process. The issue with this scheme is that it requires a base station, which is not always available for smart home IoT devices. For example, the TP-Link smart light bulbs do not use any hub or base station.

#### **Chapter 6 Conclusion**

The premise that some of the smart home IoT devices currently on the market are not secure and contain cyber security and/or privacy vulnerabilities was explored. Seven different devices were analyzed and it was discovered that four out of the seven devices did not encrypt communication over the WiFi network and could be subject to a man in the middle attack. This is a privacy vulnerability as it can leak data that can be used by an attacker when the user is home or away. Since only four devices were analyzed, definitive proof that this is an industry wide problem cannot be obtained from this analysis, however more than likely there are additional smart home IoT devices available for purchase that contain this same privacy vulnerability. A solution for two different types of smart home IoT architectures were discussed and recommended as a solution to this vulnerability. Both solutions include encrypting communication data so that the contents are not visible to an attacker in order to protect the privacy of the user. This will prevent the leakage of user data from the IoT smart home devices that have otherwise improved the lives of many people.

## **Appendix A: Collected Data from Smart Home IoT Devices**

This appendix contains recorded data that was collected from the smart home IoT devices that were analyzed for this paper. This appendix is organized by device.

# A.1 TP-Link LED Smart Light Bulb Recorded Data

The screenshots below contain the recorded data for the TP-Link smart light bulb. Figure A-1 contains the binary data that is transmitted from the smartphone to the TP-Link LED smart light bulb in order to turn it on. Figure A-2 contains the binary data that is transmitted from the smart light bulb to the smartphone after the light has been turned on. This is the response from the smart light bulb.

😑 😑 📄 bulb1_on_smartphone_only			
0	00000053D0F281EC8DFF8BE78EE88DA3		
16	CAA5D1FF8CE180F286E491FD9FB1DDB4	●-čå·ÄÚ܉ë″ü±>¥	
32	D3BBCFA6C8AFDCB9CBBDD4B7D2F0CAB1	"°œ¶»Ø<πÀΩ'∑"∉ ±	
48	93E795F49AE980F49DF29CC3AFC6A1C9	ìÁïÙöÈÄÙùÚú√Ø∆°…	
64	BDE291E584F095B78DF6D4BBD58AE583	Ω,ëÂÑ∉ï∑ç^'°'äÂÉ	
80	E5C7FDCCB1CCB1	«″ññ	
0 out of 87 bytes			

Figure A-1: Turn Smart Light Bulb On (From Smartphone)



Figure A-2 Turn Smart Light Bulb On Response (From Light Bulb)

Figure A-3 contains the binary data transmitted from the smartphone to the TP-Link LED smart light bulb in order to turn it off. The response binary data from the TP-Link LED smart light bulb after it has been turned off is shown in Figure A-4.

	😑 😑 📄 bulb1_off_smartphone_only			
0	00000053D0F281EC8DFF8BE78EE88DA3			
	CAA5D1FF8CE180F286E491FD9FB1DDB4	●-čå·ÄÚ܉ë″ü±>¥		
32	D3BBCFA6C8AFDCB9CBBDD4B7D2F0CAB1	"°œ¶»Ø<πÀΩ'∑"∉ ±		
48	93E795F49AE980F49DF29CC3AFC6A1C9	ìÁïÙöÈÄÙùÚú√Ø∆°…		
64	BDE291E584F095B78DF6D4BBD58AE583	Ω,ëÂÑ∉ï∑ç^'°'äÂÉ		
80	E5C7FDCDB0CDB0	«″Õ∞Õ∞		
	87 out of 87 bytes			

Figure A-3 Turn Smart Light Bulb Off (From Smartphone)

•	bulb1_off_response			
0	000000BBD0F281EC8DFF8BE78EE88DA3	°−ÚÅÏç`ãÁéËç£		
16	CAA5D1FF8CE180F286E491FD9FB1DDB4	●– ǎ•ÄÚ܉ë″ü±>¥		
32	D3BBCFA6C8AFDCB9CBBDD4B7D2F0CAB1	"°œ¶»Ø<πÀΩ'∑"∉ ±		
48	93E795F49AE980F49DF29CC3AFC6A1C9	ìÁïÙöÈÄÙùÚú√Ø∆°…		
64	BDE291E584F095B78DF6D4BBD58AE583	Ω,ëÂÑ <b>∉</b> ï∑ç^'°'äÂÉ		
80	E5C7FDCDE1C3A7C1B5EA85EBB4C7B3D2	Â≪″Õ∙√ß¡µÍÖÎ¥«≥"		
96	A6C3E1DBA082EF80E481A399BBD5BAC8	¶√·€†ÇÔĉţô°'∫»		
112	A5C4A88AA684EC99FCDEE4D4F8DAA9C8	●f®ä¶ÑÏô,fi‰'⁻/©»		
128	BCC9BBDAAEC7A8C6E4DEEEC2E083EC80	°…°∕Æ«®∆‰fiÓ¬‡ÉÏÄ		
144	EF9DC2B6D3BECEECD6E4D3E3D3FFDDBF	Ôù−∂"œŒÏ÷‰"""`>ø		
160	CDA4C3ABDFB1D4A7D4F6CCFDCDFD80AC	Ő§√´fl±'ß'^Ã″Õ″Ä"		
176	8EEB99EBB4D7B8DCB99BA191EC91EC	éÎôÎ¥◊∏<πõ°ëÏëÏ		
	0 out of 191 bytes			

Figure A-4 Turn Smart Light Bulb Off Response (From Light Bulb)

### A.2 Philips Hue Smart Light Bulb Recorded Data

This section contains the data that was recorded when analyzing the Philips Hue smart light bulb. Since it was found that data is transmitted in plain text with the Philips Hue application, both the binary data and ASCII version of the data is shown. Figure A-5 contains the binary data that is transmitted from a smartphone to the Philips Hue hub to turn the light bulbs in the group on. The ASCII version of that same data is then shown in Figure A-6.

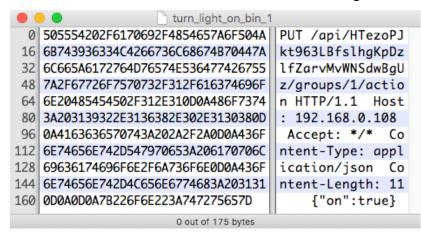


Figure A-5 Turn Smart Light Bulb On Binary Data (From Smartphone)

```
PUT /api/HTezoPJkt963LBfslhgKpDzlfZarvMvWNSdwBgUz/groups/1/action HTTP/1.1
Host: 192.168.0.108
Accept: */*
Content-Type: application/json
Content-Length: 11
```

{"on":true}:true}

Figure A-6 Turn Smart Light Bulb On ASCII Data (From Smartphone)

Once the smart light bulb has received the command from the smartphone to turn on, it issues a response. The binary data for the response can be seen in Figure A-7. Figure A-8 shows the ASCII version of the response data in plain text.

•	🕨 🔵 🔲 🛄 turn_light_on_response_	bin_1		
0	485454502F312E3120323030204F4B0D	HTTP/1.1 200 OK		
16	0A43616368652D436F6E74726F6C3A20	Cache-Control:		
32	6E6F2D73746F72652C206E6F2D636163	no-store, no-cac		
48	68652C206D7573742D726576616C6964	he, must-revalid		
64	6174652C20706F73742D636865636B3D	ate, post-check=		
80	302C207072652D636865636B3D300D0A	0, pre-check=0		
96	507261676D613A206E6F2D6361636865	Pragma: no-cache		
112	0D0A457870697265733A204D6F6E2C20	Expires: Mon,		
128	312041756720323031312030393A3030	1 Aug 2011 09:00		
144	3A303020474D540D0A436F6E6E656374	:00 GMT Connect		
160	696F6E3A20636C6F73650D0A41636365	ion: close Acce		
176	73732D436F6E74726F6C2D4D61782D41	ss-Control-Max-A		
192	67653A20333630300D0A416363657373	ge: 3600 Access		
208	2D436F6E74726F6C2D416C6C6F772D4F	-Control-Allow-0		
224	726967696E3A202A0D0A416363657373	rigin: * Access		
240	2D436F6E74726F6C2D416C6C6F772D43	-Control-Allow-C		
256	726564656E7469616C733A2074727565	redentials: true		
272	0D0A4163636573732D436F6E74726F6C	Access-Control		
288	2D416C6C6F772D4D6574686F64733A20	-Allow-Methods:		
304	504F53542C204745542C204F5054494F	POST, GET, OPTIO		
320	4E532C205055542C2044454C4554452C	NS, PUT, DELETE,		
336	20484541440D0A4163636573732D436F	HEAD Access-Co		
352	6E74726F6C2D416C6C6F772D48656164	ntrol-Allow-Head		
368	6572733A20436F6E74656E742D547970	ers: Content-Typ		
384		e Content-type:		
400	206170706C69636174696F6E2F6A736F	application/jso		
416		n [{"success"		
432	3A7B222F67726F7570732F312F616374	:{"/groups/1/act		
448	696F6E2F6F6E223A747275657D7D5D	ion/on":true}}]		
	0 out of 463 bytes			

Figure A-7 Turn Smart Light Bulb On Response Binary Data (From Light Bulb)

```
HTTP/1.1 200 OK
Cache-Control: no-store, no-cache, must-revalidate, post-check=0, pre-
check=0
Pragma: no-cache
Expires: Mon, 1 Aug 2011 09:00:00 GMT
Connection: close
Access-Control-Max-Age: 3600
Access-Control-Allow-Origin: *
Access-Control-Allow-Credentials: true
Access-Control-Allow-Credentials: true
Access-Control-Allow-Methods: POST, GET, OPTIONS, PUT, DELETE, HEAD
Access-Control-Allow-Headers: Content-Type
Content-type: application/json
```

```
[{"success":{"/groups/1/action/on":true}}]
```

Figure A-8 Turn Smart Light Bulb On Response ASCII Data (From Light Bulb)

Figure A-9 contains the data transmitted from the smartphone to the Philips Hue hub to turn the smart light bulbs off. The ASCII version of the data is then shown in Figure A-10. Variable "on" is set to false, which communicates to the lights to turn off.

•	🕨 🕒 turn_light_off_bin_'	1	
0	505554202F6170692F4854657A6F504A	PUT /api/HTezoPJ	
16	6B743936334C4266736C68674B70447A	kt963LBfslhgKpDz	
32	6C665A6172764D76574E536477426755	lfZarvMvWNSdwBgU	
48	7A2F67726F7570732F312F616374696F	z/groups/1/actio	
64	6E20485454502F312E310D0A486F7374	n HTTP/1.1 Host	
80	3A203139322E3136382E302E3130380D	: 192.168.0.108	
96	0A4163636570743A202A2F2A0D0A436F	Accept: */* Co	
112	6E74656E742D547970653A206170706C	ntent-Type: appl	
128	69636174696F6E2F6A736F6E0D0A436F	ication/json Co	
144	6E74656E742D4C656E6774683A203132	ntent-Length: 12	
160	0D0A0D0A7B226F6E223A66616C73657D	{"on":false}	
176			
	0 out of 176 bytes		

Figure A-9 Turn Smart Light Bulb Off Binary Data (From Smartphone)

```
PUT /api/HTezoPJkt963LBfslhgKpDzlfZarvMvWNSdwBgUz/groups/1/action HTTP/1.1
Host: 192.168.0.108
Accept: */*
Content-Type: application/json
Content-Length: 12
```

```
{"on":false}
```

Figure A-10 Turn Smart Light Bulb Off ASCII Data (From Smartphone)

Figure A-11 contains the binary response data from the Philips Hue hub after the smart light bulbs have been turned off. Figure A-12 shows the ASCII version of the same data in plain text. It shows the action that was performed on group 1 and communicates that it was successful.

•	🕨 🔵 🔲 🔲 📃 turn_light_off_response_	bin_1	
0	485454502F312E3120323030204F4B0D	HTTP/1.1 200 OK	
16	0A43616368652D436F6E74726F6C3A20	Cache-Control:	
32	6E6F2D73746F72652C206E6F2D636163	no-store, no-cac	
48	68652C206D7573742D726576616C6964	he, must-revalid	
64	6174652C20706F73742D636865636B3D	ate, post-check=	
80	302C207072652D636865636B3D300D0A	0, pre-check=0	
96	507261676D613A206E6F2D6361636865	Pragma: no-cache	
112	0D0A457870697265733A204D6F6E2C20	Expires: Mon,	
128	312041756720323031312030393A3030	1 Aug 2011 09:00	
144	3A303020474D540D0A436F6E6E656374	:00 GMT Connect	
160		ion: close Acce	
176		ss-Control-Max-A	
192		ge: 3600 Access	
208	2D436F6E74726F6C2D416C6C6F772D4F	-Control-Allow-0	
224		rigin: * Access	
240	2D436F6E74726F6C2D416C6C6F772D43	-Control-Allow-C	
256		redentials: true	
272		Access-Control	
288		-Allow-Methods:	
304	504F53542C204745542C204F5054494F	POST, GET, OPTIO	
320	4E532C205055542C2044454C4554452C	NS, PUT, DELETE,	
336	20484541440D0A4163636573732D436F	HEAD Access-Co	
352		ntrol-Allow-Head	
368		ers: Content-Typ	
384		e Content-type:	
400	206170706C69636174696F6E2F6A736F	application/jso	
416		n [{"success"	
432	3A7B222F67726F7570732F312F616374	:{"/groups/1/act	
448	696F6E2F6F6E223A66616C73657D7D5D	ion/on":false}}]	
464			
0 out of 464 bytes			

Figure A-11 Turn Smart Light Bulb Off Response Binary Data (From Philips Hue Hub)

```
HTTP/1.1 200 OK
Cache-Control: no-store, no-cache, must-revalidate, post-check=0, pre-
check=0
Pragma: no-cache
Expires: Mon, 1 Aug 2011 09:00:00 GMT
Connection: close
Access-Control-Max-Age: 3600
Access-Control-Allow-Origin: *
Access-Control-Allow-Origin: *
Access-Control-Allow-Credentials: true
Access-Control-Allow-Methods: POST, GET, OPTIONS, PUT, DELETE, HEAD
Access-Control-Allow-Headers: Content-Type
Content-type: application/json
```

```
[{"success":{"/groups/1/action/on":false}}]
```



### A.3 Sengled Element Classic Smart Light Bulb Recorded Data

This section contains recorded data from the analysis of the Sengled Element Classic smart light bulbs. Since the Sengled Element Classic encrypts transmitted data, only examples of the binary data are shown.

Figure A-13 shows an example of the data transmitted between a smartphone and the Sengled server. As is shown in the screenshot from Wireshark, the detected protocol is TLSv1.2, meaning that all transmitted data is encrypted.

No.		Time	Source	Destination	Protocol	Length
	14527	92.542265	us.cloud.sengled.com	192.168.0.100	тср	170
	14541	92.562884	us.cloud.sengled.com	192.168.0.100	тср	170
	14803	94.343669	192.168.0.100	us.cloud.sengled.com	TLSv1.2	582
	14804	94.343826	192.168.0.100	us.cloud.sengled.com	TLSv1.2	293
	14819	94.429810	us.cloud.sengled.com	192.168.0.100	тср	170

Figure A-13 Communication between Smartphone and Sengled Server

The next two screenshots (figure A-14 and figure A-15) contain binary data transmitted from the server to the Sengled Element Classic hub to turn the smart light bulbs off. Though the commands were the same, different binary data was transmitted each time suggesting that the TCP packets are encrypted. It can be seen that the binary data in figure A-14 and figure A-15 are different.

•	🕒 🔵 🔲 🔲 🛑	S		
0	17030300BA000000000000001A1DEA91	∫ Íë		
16	C9C65390298CDCF0848E6F83223560AA	ΔSê)å∢ <b>∉</b> ÑéoÉ"5`™		
32	71488F529AB6A86A54AD7A199ACF54C7	qHèRö∂®jT≠z öœT«		
48	FF65BF2A2A09C0622B32B5322C5A3953	`eø** ¿b+2µ2,Z9S		
64	83A492571B10AB7462816DF6EF6925DC	ɧíW ítbÅm^Ôi%‹		
80	4115E3D13CD2ED0A2B5EFC9E25611E7D	A "-<"Ì +^,û%a }		
96	1FBF7E4DEE52E3D8E21AC49AA154B195	ø∼MÓR"ÿ, <i>f</i> ö°T±ï		
112	D193455B3A646B9E77B46003544AECC1	−ìE[:dkûw¥` TJÏ;		
128	2A9629E404F21B407D43FAD3ADC07CD9	*ñ)‰ Ú @}C`"≠¿lŸ		
144	7C7E753C0B12ED9FEAA055857E450BB5	l∼u< Ìü͆UÖ∼E μ		
160	CA7232F1D060FA88057685F55AEA19CC	r2Ò-``à vÖıZÍ Ã		
176	8A5CF782069931815CEE072437EB0D	ä∖~Ç ô1Å∖Ó \$7Î		
	0 out of 191 bytes			

Figure A-14 Turn Smart Light Bulb On Binary Data (Example 1)

•	🕒 🛑 🖬 turn_lights_on_234	S	
0	17030300BA0000000000000023364C3C	∫ #6L<	
16	F9D2E7FC588E6E0FF7F683050C72E088	ĭ"Á,Xén ĩ^É r‡à	
32	04DFC6100B477C6D6045DDD260278ACE	fl∆ Glm`E>"`'ä0E	
48	BEBCA8DC4833CFE566E14429F3DFADA4	œ°® <h3œâf∙d)ûfl≠§< th=""></h3œâf∙d)ûfl≠§<>	
64	EBD369C431E1E060BD484A6ADBE3B75A	Δif1·‡`ΩHJj€"∑Z	
80	5F66E6D50E5BB97AC3A0D6C0F0F56F77	_fÊ' [πz√†÷¿ <b>«</b> ιow	
96	DE80F45B41C409E032A71E75432A5A34	fiÄÙ[Af ‡2ß uC*Z4	
112	28C6262DCEB50AAFD6F1B0AA114BCE2B	(Δ&-Œµ Ø÷Ò∞™ KŒ+	
128	4BBB4D1E538AC66213B23F921257EA69	K°M Sä∆b ≤?í WÍi	
144	822FBD9A51E5A2AF818D66C98CA89878	Ç/ΩöQ¢ØÅçf…å®òx	
160	6B74DF8F81D03182EA5E856D06C8FC47	ktflèÅ-1ÇÍ^Öm »,G	
176	47DF7E0A07528B9229868862DF8492	Gfl∼ Rãí)ÜàbflÑí	
0 out of 191 bytes			

Figure A-15 Turn Smart Light Bulb On Binary Data (Example 2)

The next two figures contain screenshots of the transmitted binary data from the Sengled server to turn the smart light bulbs off. Once again, the transmitted data is different each time, which is consistent with the Sengled Element Classic encrypting transmitted data.

	🕨 🛑 🛄 turn_lights_off_137	s	
0	17030300BA0000000000000000010BEDE9A	∫ œfiö	
16	25D7628C68C67365CF2CEC525E58301E	%≎båh∆seœ,ÏR^X0	
32	62E62BAD5BC7012747B2A49F9CF32BD9	bÊ+≠[« 'G≤§üúÛ+Ÿ	
48	0C4F821DC0420A274CE2CAE79DC03E30	OÇ ¿B 'L, Áù¿>0	
64	C4616DAA9C87F75BB4E535A70E3DB5AF	fam™úá~[¥Â5ß =µØ	
80	3A103FC206EA4C90ECB14243B8908AD2	: ?⊣ ÍLêϱBC∏êä"	
96	46968F078CE5623659659FF1ED40BA6A	Fñè åÂb6YeüÒÌ@∫j	
112	6DD1723E4683496DE4F7A8A8E9E51B69	m−r>FÉIm‰~®®È i	
128	26A6B7D91D51255B9B3AA1AA2C4CA0E4	&¶∑Ÿ Q%[õ:°™,L†‰	
144	38DE391567B0DC0CD8FBF41BBA973AD9	8fi9 g∞∢ ÿ'Ù ∫ó:Ÿ	
160	8042B813C826E838D30D265402C1A37E	ÄB∏ »&Ë8"&T ;£~	
176	EAF722DE8D9936999734553CF8F498	Í~"fiçô6ôó4U<⁻Ùò	
0 out of 191 bytes			

Figure A-16 Turn Smart Light Bulb Off Binary Data (Example 1)



Figure A-17 Turn Smart Light Bulb Off Binary Data (Example 2)

## A.4 Belkin WeMo Smart Plug Recorded Data

This section contains the recorded data that was captured when analyzing the Belkin WeMo smart plug. As mentioned in the main text, transmitted data in the Belkin WeMo system can be viewed in plain text so both the binary data and the ASCII version of the data shown. Figure A-18 shows an example of the binary data that is transmitted by a smartphone in order to turn the Belkin WeMo smart plug on.

•	🕒 😑 📄 turn_plug_on_req_bin_	117		
0	504F5354202F75706E702F636F6E7472	POST /upnp/contr		
16	6F6C2F62617369636576656E74312048	ol/basicevent1 H		
32	5454502F312E310D0A436F6E74656E74	TTP/1.1 Content		
48	2D547970653A20746578742F786D6C3B	-Type: text/xml;		
64	20636861727365743D227574662D3822	charset="utf-8"		
80	0D0A534F4150414354494F4E3A202275	SOAPACTION: "u		
96	726E3A42656C6B696E3A736572766963	rn:Belkin:servic		
112	653A62617369636576656E743A312353	e:basicevent:1#S		
128	657442696E6172795374617465220D0A	etBinaryState"		
144	436F6E74656E742D4C656E6774683A20	Content-Length:		
160	3338330D0A484F53543A203139322E31	383 HOST: 192.1		
176	36382E302E3130353A34393135330D0A	68.0.105:49153		
192	557365722D4167656E743A2043796265	User-Agent: Cybe		
208	724761726167652D485454502F312E30	rGarage-HTTP/1.0		
224	0D0A0D0A3C3F786D6C2076657273696F	xml versio</td		
240	6E3D22312E302220656E636F64696E67	n="1.0" encoding		
256	3D227574662D38223F3E0A3C733A456E	="utf-8"?> <s:en< td=""></s:en<>		
272	76656C6F706520786D6C6E733A733D22	velope xmlns:s="		
288	687474703A2F2F736368656D61732E78	http://schemas.x		
304	6D6C736F61702E6F72672F736F61702F	mlsoap.org/soap/		
320	656E76656C6F70652F2220733A656E63	envelope/" s:enc		
336	6F64696E675374796C653D2268747470	odingStyle="http		
352	3A2F2F736368656D61732E786D6C736F	://schemas.xmlso		
368	61702E6F72672F736F61702F656E636F	ap.org/soap/enco		
384	64696E672F223E0A203C733A426F6479	ding/"> <s:body< td=""></s:body<>		
400	3E0A20203C753A53657442696E617279	<pre>&gt; <u:setbinary< pre=""></u:setbinary<></pre>		
416	537461746520786D6C6E733A753D2275	State xmlns:u="u		
432	726E3A42656C6B696E3A736572766963	<pre>rn:Belkin:servic</pre>		
448	653A62617369636576656E743A31223E	e:basicevent:1">		
464	ØA2020203C42696E6172795374617465	<binarystate< td=""></binarystate<>		
480	3E313C2F42696E61727953746174653E	>1		
496	0A2020203C4475726174696F6E3E3C2F	<duration><!--</td--></duration>		
512	4475726174696F6E3E0A2020203C456E	Duration> <en< td=""></en<>		
528	64416374696F6E3E3C2F456E64416374	dAction>		
544	696F6E3E0A2020203C55444E3E3C2F55	ion> <udn></udn>		
560	444E3E0A20203C2F753A53657442696E	DN>		
576	61727953746174653E0A203C2F733A42	aryState>		
592	6F64793E0A3C2F733A456E76656C6F70	ody>		
608	653EØA	e>		
	0 out of 611 bytes			

Figure A-18 Turn On Smart Plug Binary Data (From Smartphone)

The following screenshot, figure A-19, contains the ASCII version of the data from figure A-18. It can be seen in figure A-19 that the data transmitted from the smartphone is in an XML SOAP format and has set the "BinaryState" variable to "1" in order to turn the smart plug on.

```
POST /upnp/control/basicevent1 HTTP/1.1
Content-Type: text/xml; charset="utf-8"
SOAPACTION: "urn:Belkin:service:basicevent:1#SetBinaryState"
Content-Length: 383
HOST: 192.168.0.105:49153
User-Agent: CyberGarage-HTTP/1.0
<?xml version="1.0" encoding="utf-8"?>
<s:Envelope xmlns:s="http://schemas.xmlsoap.org/soap/envelope/"</pre>
s:encodingStyle="http://schemas.xmlsoap.org/soap/encoding/">
 <s:Body>
  <u:SetBinaryState xmlns:u="urn:Belkin:service:basicevent:1">
  <BinaryState>1</BinaryState>
  <Duration></Duration>
  <EndAction></EndAction>
  <UDN></UDN>
 </u:SetBinaryState>
 </s:Body>
</s:Envelope>
```

Figure A-19 Turn On Smart Plug ASCII Data (From Smartphone)

Figure A-20 contains the binary data transmitted from a smartphone in order to turn the smart plug off. The ASCII version of this data is then shown in figure A-21, which is in the XML SOAP format and sets the "BinaryState" variable to "0."

•	turn_plug_off_req_bin_	119		
0		POST /upnp/contr		
16		ol/basicevent1 H		
32	5454502F312E310D0A436F6E74656E74	TTP/1.1 Content		
48	2D547970653A20746578742F786D6C3B	-Type: text/xml;		
64	20636861727365743D227574662D3822	charset="utf-8"		
80	0D0A534F4150414354494F4E3A202275	SOAPACTION: "u		
96	726E3A42656C6B696E3A736572766963	rn:Belkin:servic		
112	653A62617369636576656E743A312353	e:basicevent:1#S		
128	657442696E6172795374617465220D0A	etBinaryState"		
144	436F6E74656E742D4C656E6774683A20	Content-Length:		
160	3338330D0A484F53543A203139322E31	383 HOST: 192.1		
176	36382E302E3130353A34393135330D0A	68.0.105:49153		
192	557365722D4167656E743A2043796265	User-Agent: Cybe		
208	724761726167652D485454502F312E30	rGarage-HTTP/1.0		
224	0D0A0D0A3C3F786D6C2076657273696F	xml versio</td		
240	6E3D22312E302220656E636F64696E67	n="1.0" encoding		
256	3D227574662D38223F3E0A3C733A456E	="utf-8"?> <s:en< td=""></s:en<>		
272	76656C6F706520786D6C6E733A733D22	velope xmlns:s="		
288	687474703A2F2F736368656D61732E78	http://schemas.x		
304	6D6C736F61702E6F72672F736F61702F	mlsoap.org/soap/		
320	656E76656C6F70652F2220733A656E63	envelope/" s:enc		
336	6F64696E675374796C653D2268747470	odingStyle="http		
352	3A2F2F736368656D61732E786D6C736F	://schemas.xmlso		
368	61702E6F72672F736F61702F656E636F	ap.org/soap/enco		
384	64696E672F223E0A203C733A426F6479	ding/"> <s:body< td=""></s:body<>		
400	3E0A20203C753A53657442696E617279	> <u:setbinary< p=""></u:setbinary<>		
416	537461746520786D6C6E733A753D2275	State xmlns:u="u		
432	726E3A42656C6B696E3A736572766963	rn:Belkin:servic		
448	653A62617369636576656E743A31223E	e:basicevent:1">		
464		<binarystate< td=""></binarystate<>		
480	3E303C2F42696E61727953746174653E	>0		
496	0A2020203C4475726174696F6E3E3C2F	<duration><!--</td--></duration>		
512	4475726174696F6E3E0A2020203C456E	Duration> <en< td=""></en<>		
528		dAction>		
544		ion> <udn></udn>		
560	444E3E0A20203C2F753A53657442696E	DN>		
576	61727953746174653E0A203C2F733A42	aryState>		
592	6F64793E0A3C2F733A456E76656C6F70	ody>		
608	653EØA	e>		
	217 out of 611 bytes			

Figure A-20 Turn Off Smart Plug Binary Data (From Smartphone)

```
POST /upnp/control/basicevent1 HTTP/1.1
Content-Type: text/xml; charset="utf-8"
SOAPACTION: "urn:Belkin:service:basicevent:1#SetBinaryState"
Content-Length: 383
HOST: 192.168.0.105:49153
User-Agent: CyberGarage-HTTP/1.0
<?xml version="1.0" encoding="utf-8"?>
<s:Envelope xmlns:s="http://schemas.xmlsoap.org/soap/envelope/"</pre>
s:encodingStyle="http://schemas.xmlsoap.org/soap/encoding/">
 <s:Body>
  <u:SetBinaryState xmlns:u="urn:Belkin:service:basicevent:1">
   <BinaryState>0</BinaryState>
  <Duration></Duration>
  <EndAction></EndAction>
  <UDN></UDN>
 </u:SetBinaryState>
 </s:Body>
</s:Envelope>
```

Figure A-21 Turn Off Smart Plug ASCII Data (From Smartphone)

#### A.5 Vine WiFi Thermostat Recorded Data

This section contains the recorded data that was collected after analyzing the Vine WiFi thermostat. The Vine WiFi thermostat system uses a server to route communication from a smartphone to the thermostat. Communication between the smartphone and the server is encrypted using the TLSv1.2 protocol. Communication between the smartphone and the xingconnected.com server is shown in figure A-22.

No.		Time	Source	Destination	Protocol	Length
	31105	254.269820	xingconnected.com	192.168.0.103	TLSv1.2	717
	31109	254.271902	192.168.0.103	xingconnected.com	TCP	150
	31110	254.272046	192.168.0.103	xingconnected.com	TCP	154
	31119	254.308235	192.168.0.103	xingconnected.com	TLSv1.2	345
	31135	254.403087	xingconnected.com	192.168.0.103	TLSv1.2	205
	31139	254.404117	192.168.0.103	xingconnected.com	TCP	154
	31143	254.406603	192.168.0.103	xingconnected.com	TLSv1.2	557
	31144	254.406690	192.168.0.103	xingconnected.com	TLSv1.2	361

Figure A-22 Screenshot of Communication Between Smartphone and Vine Server Prior to performing a firmware update, the Vine server transmitted data in plain text. Data from before and after the firmware update are shown in this section. Figure A-23 shows the binary data transmitted from the server to turn the WiFi thermostat on and Figure A-24 shows that same data in ASCII format. In the transmitted data, it can be seen that the server set the "power" variable to "1." There is also a packet counter and timestamp.

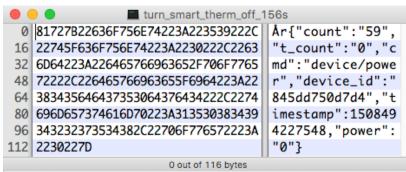
	📔 turn_smart_therm_on_	125c			
0	81727B22636F756E74223A223538222C	År{"count":"58",			
	22745F636F756E74223A2230222C2263	"t_count":"0","c			
	6D64223A226465766963652F706F7765	md":"device/powe			
	72222C226465766963655F6964223A22	r", "device_id":"			
	383435646437353064376434222C2274	845dd750d7d4","t			
	696D657374616D70223A313530383439	imestamp":150849			
	343139363733382C22706F776572223A	4196738, "power":			
	2231227D	"1"}			
0 out of 116 bytes					

Figure A-23 Turn WiFi Thermostat On Binary Data (Before Firmware Update)

```
{"count":"58","t_count":"0","cmd":"device/power","device_id":"845dd750d7d4"
,"timestamp":1508494196738,"power":"1"}
```

Figure A-24 Turn WiFi Thermostat On ASCII Data (Before Firmware Update)

Figure A-25 shows the binary data transmitted from the server to the Vine WiFi thermostat in order to turn it off. Figure A-26 then shows the ASCII version of that data.





```
{"count":"59","t_count":"0","cmd":"device/power","device_id":"845dd750d7d4"
,"timestamp":1508494227548,"power":"0"}
```

Figure A-26 Turn WiFi Thermostat Off ASCII Data (Before Firmware Update)

The following two figures contain the data transmitted from the server in order to change the weekly schedule. This data was recorded prior to updating the firmware on the Vine WiFi thermostat. Figure A-27 shows the binary data transmitted from the server to the WiFi thermostat and figure A-28 shows the ASCII version of the same data. As mentioned in the main text (and shown in figure A-28) the weekly schedule can be viewed in plain text. The variables "item1" through "item7" contain the days of the week, where item1 is Monday. Variable "t" contains the temperature in degrees Fahrenheit and "h" contains the time of day in minutes. So for example, if "t" is equal to 360, then the temperature change would take effect at 6 am. If this data were to be intercepted, an attacker would know the entire thermostat weekly schedule.

•	•	smart_therm_update_sched_14s	
0	817E04F37B22636F756E74223A223138	31222C22745F636F756E74223A223022	Å~ Û{"count":"181","t_count":"0"
32	2C22636D64223A226465766963652F73	65745F6D6F64656C5F696E666F222C22	,"cmd":"device/set_model_info","
64	6465766963655F6964223A2238343564	6437353064376434222C2274696D6573	device_id":"845dd750d7d4","times
96	74616D70223A31353038363038373136	3130342C226D6F6465223A2231222C22	tamp":1508608716104,"mode":"1","
128	6C696D6974223A2236302D3835222C22	6E616D65223A2253756D6D65722D3031	limit":"60-85","name":"Summer-01
160	222C227374617465223A312C226D6F64	656C5F6964223A3139353539322C2264	","state":1,"model_id":195592,"d
192	617461223A7B22756E6974223A224622	2C226974656D7331223A5B7B2263223A	ata":{"unit":"F","items1":[{"c":
224	2230222C2274223A223835222C226822	3A2230227D2C7B2263223A2230222C22	"0","t":"85","h":"0"},{"c":"0","
256	74223A223738222C2268223A22333630	227D2C7B2263223A2230222C2274223A	t":"78","h":"360"},{"c":"0","t":
288	223835222C2268223A22343830227D2C	7B2263223A2230222C2274223A223738	"85","h":"480"},{"c":"0","t":"78
320	222C2268223A2231303230227D2C7B22	63223A2230222C2274223A223835222C	","h":"1020"},{"c":"0","t":"85",
352	2268223A2231333230227D5D2C226974	656D7332223A5B7B2263223A2230222C	"h":"1320"}],"items2":[{"c":"0",
384	2274223A223835222C2268223A223022	7D2C7B2263223A2230222C2274223A22	"t":"85","h":"0"},{"c":"0","t":"
416	3738222C2268223A22333630227D2C7B	2263223A2230222C2274223A22383522	78","h":"360"},{"c":"0","t":"85"
448	2C2268223A22343830227D2C7B226322	3A2230222C2274223A223738222C2268	,"h":"480"},{"c":"0","t":"78","h
480	223A2231303230227D2C7B2263223A22	30222C2274223A223835222C2268223A	":"1020"},{"c":"0","t":"85","h":
512	2231333230227D5D2C226974656D7333	223A5B7B2263223A2230222C2274223A	"1320"}],"items3":[{"c":"0","t":
544	223835222C2268223A2230227D2C7B22	63223A2230222C2274223A223738222C	"85","h":"0"},{"c":"0","t":"78",
576	2268223A22333630227D2C7B2263223A	2230222C2274223A223835222C226822	"h":"360"},{"c":"0","t":"85","h"
608	3A22343830227D2C7B2263223A223022	2C2274223A223738222C2268223A2231	:"480"},{"c":"0","t":"78","h":"1
640	303230227D2C7B2263223A2230222C22	74223A223835222C2268223A22313332	020"},{"c":"0","t":"85","h":"132
672	30227D5D2C226974656D7334223A5B7B	2263223A2230222C2274223A22383522	0"}],"items4":[{"c":"0","t":"85"
704	2C2268223A2230227D2C7B2263223A22	30222C2274223A223738222C2268223A	,"h":"0"},{"c":"0","t":"78","h":
736	22333630227D2C7B2263223A2230222C	2274223A223835222C2268223A223438	"360"},{"c":"0","t":"85","h":"48
768	30227D2C7B2263223A2230222C227422	3A223738222C2268223A223130323022	0"},{"c":"0","t":"78","h":"1020"
800	7D2C7B2263223A2230222C2274223A22	3835222C2268223A2231333230227D5D	<pre>},{"c":"0","t":"85","h":"1320"}]</pre>
832	2C226974656D7335223A5B7B2263223A	2230222C2274223A223835222C226822	,"items5":[{"c":"0","t":"85","h"
864	3A2230227D2C7B2263223A2230222C22	74223A223738222C2268223A22333630	:"0"},{"c":"0","t":"78","h":"360
896	227D2C7B2263223A2230222C2274223A	223835222C2268223A22343830227D2C	"},{"c":"0","t":"85","h":"480"},
928	7B2263223A2230222C2274223A223738	222C2268223A2231303230227D2C7B22	{"c":"0","t":"78","h":"1020"},{"
	63223A2230222C2274223A223835222C		c":"0","t":"85","h":"1320"}],"it
992	656D7336223A5B7B2263223A2230222C	2274223A223835222C2268223A223022	ems6":[{"c":"0","t":"85","h":"0"
1024	7D2C7B2263223A2230222C2274223A22		<pre>},{"c":"0","t":"78","h":"480"},{</pre>
1056	2263223A2230222C2274223A22363022	2C2268223A22383430227D2C7B226322	"c":"0","t":"60","h":"840"},{"c"
1088	3A2230222C2274223A223738222C2268	223A22383535227D2C7B2263223A2230	:"0","t":"78","h":"855"},{"c":"0
1120	222C2274223A223631222C2268223A22		","t":"61","h":"870"},{"c":"0","
1152	74223A223835222C2268223A22313332	30227D5D2C226974656D7337223A5B7B	t":"85","h":"1320"}],"items7":[{
1184	2263223A2230222C2274223A22383522		"c":"0","t":"85","h":"0"},{"c":"
1216	30222C2274223A223738222C2268223A		0","t":"78","h":"480"},{"c":"0",
1248	2274223A223835222C2268223A223133	3230227D5D7D7D	"t":"85","h":"1320"}]}}
		0 out of 1271 bytes	

Figure A-27 Change Weekly Schedule Binary Data (Before Firmware Update)

```
{"count":"181",
      "t count":"0",
      "cmd":"device/set model info",
      "device id":"845dd750d7d4",
      "timestamp":1508608716104,
      "mode":"1","limit":"60-85",
      "name":"Summer-01",
      "state":1,
      "model id":195592,
      "data":
      {
             "unit":"F",
             "items1":[
                   {"c":"0","t":"85","h":"0"},
                    {"c":"0","t":"78","h":"360"},
                    {"c":"0","t":"85","h":"480"},
                    {"c":"0","t":"78","h":"1020"},
                   {"c":"0","t":"85","h":"1320"}],
             "items2":[
                   {"c":"0","t":"85","h":"0"},
                    {"c":"0","t":"78","h":"360"},
                    {"c":"0","t":"85","h":"480"},
                    {"c":"0","t":"78","h":"1020"},
                    {"c":"0","t":"85","h":"1320"}],
             "items3":[
                   {"c":"0","t":"85","h":"0"},
                    {"c":"0","t":"78","h":"360"},
                    {"c":"0","t":"85","h":"480"},
                    {"c":"0","t":"78","h":"1020"},
                   {"c":"0","t":"85","h":"1320"}],
             "items4":[
                   {"c":"0","t":"85","h":"0"},
                    {"c":"0","t":"78","h":"360"},
                   {"c":"0","t":"85","h":"480"},
                   {"c":"0","t":"78","h":"1020"},
                   {"c":"0","t":"85","h":"1320"}],
             "items5":[
                   {"c":"0","t":"85","h":"0"},
                    {"c":"0","t":"78","h":"360"},
                    {"c":"0","t":"85","h":"480"},
                    {"c":"0","t":"78","h":"1020"},
                    {"c":"0","t":"85","h":"1320"}],
             "items6":[
                   {"c":"0","t":"85","h":"0"},
                    {"c":"0","t":"78","h":"480"},
                    {"c":"0","t":"60","h":"840"},
                    {"c":"0","t":"78","h":"855"},
                    {"c":"0","t":"61","h":"870"},
                    {"c":"0","t":"85","h":"1320"}],
             "items7":[
                   {"c":"0","t":"85","h":"0"},
                    {"c":"0","t":"78","h":"480"},
                    {"c":"0","t":"85","h":"1320"}]
      }
}
```

Figure A-28 Change Weekly Schedule ASCII Data (Before Firmware Update)

Figures A-29, A-30, and A-31 all contain transmitted data from the server to the Vine WiFi thermostat after the firmware update had been performed. Figure A-29 contains the data when the WiFi thermostat is being turned on, figure A-30 contains the data when the WiFi thermostat is being turned off, and figure A-31 contains the data when the weekly schedule is being updated. In all three figure it can be seen that there is a "k" variable that contains a number and then a "v" variable that contains encrypted data.

```
{"k":"97", "v":"4BEOEEWaDiPnoP6qf4YI0U3yUyhxWvxGSO+OlR8+rhnFoTVlQFevcWKr8K3y
pMtSpIXC895ja/g+HnbxNp/JdFHX8x2Z6VOOtxvaVfUBW4DE5XweQ+uyGfAmbR4ngvuNqKub4sI
iW2AKXtHcwNaphU30YQ=="}
```

### Figure A-29 Turn WiFi Thermostat On ASCII Data (After Firmware Update)

{"k":"77","v":"QERh2U6d+vs6thoKhMMZUfiibWcovFvNKl34lUBfU6zAaTROOEnlSuwQNyRY HNhnfH7V3Z69dWXvZSa/VxImy+oEfGiceObZtxOpCb4uW08+cZW10Lc4HDvZVDWYybnud5fVGcR BhQ4qzBNfYoO+bxgLRA=="}

#### Figure A-30 Turn WiFi Thermostat On ASCII Data (After Firmware Update)

Å~]{"k":"09","v":"mzlSBIhLbCJlg5HHWey3J9D/3pgWBKBc93o+M8gFEUaU1TdBlge83E05L RI4uM1kaSlI1lsE1rjX/5EYVR14x6+bgrXpJap+iotdWdLyvtDDRca7rtYZK6Ev15bkXGxYV09X 71c8Br522/dvKA6RKXSBkQkF9zqWQBoAouD1PBQiu07Y7Ng3goyfauCTORVNWbbZbsaJQkR4KeX socEM81CoXMjukPe1pQpmlsnLtV33YGfEvmoZvknCTkQHJYyk/Wqf8OhrwEwfcveZKRFxVxwnbI +RWXowIV9d5i0abxn72e8x4RULXTx/fjzQ+lhAHIPtqF6n4azfRiK5RcYGjz6c4iS0YR6zQjmV8 5cWi0sLYLvlOhdaQxciShigfSYNlrEwM4M41qR5UnNGhx5HybZXFvHIx9zfNuf6tLucmAygICJX 4ui943PL51TDsnpbBIB72Dvfb6DObQyuHbYAjElX4kKuIeHt9CMG0xDwu1Fyspxbu7Sehqtxxu5 Ywe+OT60GVv537oQXeu0wSkphGeCdKbXqWUWlOs6wCrEofrawAuQ34sblKbaDvuaTK04A+nuBKS nRwx2p633iRBTmEnO5qs0cOn7vPt0HXJTJbOzUC6ilbk+2Pyrwy8hR344oqAmudEvSUihk/+p3E Nlv2ROXQH8rkcwKyahq9duC+0ylnblyV53JWGUW5a4VlCPV+irV8D3ASoeIKTeRTzFJMjxpaMve KDZsVbjjBqrvhmsGxJBUYuxeXthb3nzj+X29Tqsehq6Gl4nFh+d8qXouy1qAzjvZXdTw56cki06 Za31RBRqOIQCud9BWCpvrE7qh71RMvaqEJRUTsN90/yiqJsCKkr7b3Ufu9AYewq1W+E76f8Wf01 v41IuF4cXBDXmjCJfulVURFL3DyVcUDC79k8sEwp66qMUFQAPZLqzz1XTT84K2UYMPYrMn893ne rIzlTlYzfSJPTMo8Ymw05Q0JTnHns5mTBT4EG05PPk0uz4kCIh9YscbKFFqVFpubA8XtpQQq4Jt /vJaXvvGPNjVeCca069qdyPElCD1YQFK66LcvvYyJXbdm2mDjtmIMApz4tvuIqwNqkpzzUuYSM6 5EqIchTdRWI51Ci8+ix1kl8vQtYURqr5mmq4itkIDYDVBnmofMUfMrX+/t21Dr1I4d2FuyM0AzQ ie+w+3xazw94qbdnYs2q9mpWQgF5anvqjn4ep70gKYjSx9hxfGtxHq7St4IgF88L1rfNhnyC5hP 8LhCEqyf+qvFpUwGObG39hWJZY31NN2y51T8b/utUz2AZ5uEz/xvjtY4rEeCsH9VSTBePdGxknn Wl1r9PrgKtCACTKeUFfF3ZggkNVMagTPUW5jiXKiWkIh8jQfSzqLN1/747tfTHw87VzJE8egbhS HCOBo5p4cAhlc/816TDuAwyAXK

Figure A-31: Change Weekly Schedule ASCII Data (After Firmware Update)

## A.6 Sensi WiFi Thermostat Recorded Data

This section contains the recorded data that was collected when analyzing the Sensi WiFi thermostat. As discussed in the main text, the communication between the smartphone and the Sensi server is encrypted using TLSv1.2. This is shown in figure A-32.

١	lo.				Destination		
		13371	104.6777	192.168.0.101	<pre>rt.sensiapi.io</pre>	TLSv1.2	266
		13442	105.0118	192.168.0.101	<pre>rt.sensiapi.io</pre>	TCP	154
		13446	105.0122	192.168.0.101	<pre>rt.sensiapi.io</pre>	TCP	154
		13452	105.0157	192.168.0.101	<pre>rt.sensiapi.io</pre>	TLSv1.2	244
		13482	105.1213	192.168.0.101	<pre>rt.sensiapi.io</pre>	TCP	154
		13488	105.1236	192.168.0.101	<pre>rt.sensiapi.io</pre>	TCP	154

Figure A-32 Communication Between Smartphone and Sensi Server

Figures A-33 and A-34 show examples of the binary data used to turn the thermostat to Auto mode, which is transmitted from the server to the Sensi WiFi thermostat. The TCP packets transmitted from the server are encrypted. It can be seen in the screenshots below that the data for each example is different.

•	🕨 🛑 turn_therm_auto_20	4s					
0	17030300A086C07B6A6703E8BC547120	†Ü¿{jg ˰Tq					
16	5CB12691239F7AFD8A29E97E5B3ACC44	\±&ë#üz″ä)È~[:ÃD					
32	760332BB5412F1A2AF317665D114DDB7	v 2°T Ò¢Ø1ve- >Σ					
48	BF9626D07CCB3D8DB82915B98271EE8B	øñ&-lÀ=ç∏) πÇqÓã					
64	589A73D530A1AC784182382AC1F4E4B3	Xös'0°¨xAÇ8*;Ù‰≥					
80	F2C1B3DE4345E833F8498F8A7AD9F8E5	Ú¦≥fiCEË3⁻IèäzŸ⁻Â					
96	6B571B75E4D8C90E39E2330F85A5FFB2	kW u‰ÿ… 9,3 Ö•`≤					
112	A1EEA0561879A6BBA797ED38EAF95B44	°Ó†V y¶°ßóÌ8Ͱ[D					
128	A8C9D8E2E48270DBCC7F87659E9B5C8E	®…ÿ,‰Çp€Ã áeûõ∖é					
144	A37596A87CCC68A3347139D481098F97	£uñ®lÃh£4q9'Å èó					
160	3699B77991	6ô∑yë					
	0 out of 165 bytes						

Figure A-33 Turn WiFi Thermostat to Auto Mode (Example 1)

•	🕒 🛑 🖬 turn_therm_auto_27	8s				
0	17030300A0BDD3AA13A882720CFB3C45	†Ω"™ ®Çr ° <e< th=""></e<>				
16	1097791EA8B17525BCA802DB74D1DDF2	óy ®±u%°® €t->Ú				
32	340088A80208B72B901BD589FC17B185	4 à® ∑+ê 'â, ±Ö				
48	C9342B87E15BFB6AE6933F4764921A74	…4+á∙[°jÊì?Gdí t				
64	AF6BA88063F3926C241C7D3C1655F26A	Øk®ÄcÛíl\$ }< UÚj				
80	2E1B9686BDAE209AB08B4F3AE85A643D	. ñÜΩÆ ö∞ãO:ËZd=				
96	ACE8BC6C46F989FA54B063F51D07E5A5	"˰lFĭâ'T∞cı Â●				
112	9899784CC3E39998C95A316246C280DB	òôxL√"ôò…Z1bF⊣Ä€				
128	3EE12C96F1512C988AC19E89CBB02CE3	>·,ñÒQ,òä¡ûâÀ∞,"				
144	BA9CE4372438291D26712E7E358B0D09	∫ú‰7\$8) &q.~5ã				
160	716A77EBB5	qjwε				
	0 out of 165 bytes					

Figure A-34 Turn WiFi Thermostat to Auto Mode (Example 2)

Figure A-35 and figure A-36 contain screenshots of the binary data transmitted from the server to the Sensi WiFi thermostat to turn it off. In each instance, the binary data is encrypted.

•	🕨 🛑 🛄 turn_therm_off_186	s				
0	17030300A0196324FF148498E97C8F39	† c\$* ÑòÈlè9				
16	155E796D684CD76F4D4175E584211F10	^ymhL≎oMAuÂÑ!				
32	E7D56AB90B4E7F8F80C293EAF068F79C	Á'jπ N èĬìÍ≰h~ú				
48	08F36BF27418C8D7F54E38CEE84F09CB	ÛkÚt »¢ıN8ŒËO À				
64	71F3968B32AC2C8B2D5E205101086E87	qÛñã2¨,ã-^ Q ná				
80	F8EA279EB43B118F382A8946C070BA25	ʻÍ'û¥; è8*âF¿p∫%				
96	A142B2767414A3C388EB84BEC7D8C74D	°B≤∨t £√àÎÑœ«ÿ«M				
112	8980888BA628B9F9445231531346FC91	âÄàã¶(π DR1S F,ë				
128	48BBE04E8E66CAB39D00BF985B1AA8A0	H°‡Néf ≥ù øò[ ®†				
144	BC4FB62507E9709656F6A6498C52C7C8	°0∂% ÈpñV^¶IåR«»				
160	BE2680D31F	æ&Ä"				
	0 out of 165 bytes					

Figure A-35 Turn WiFi Thermostat to Off Mode (Example 1)

•	🕨 🛑 🛄 turn_therm_off_220	)s					
0	17030300A01B7815589B824FCDABAE59	† x XõÇOÕ´ÆY					
16	DA94F5BE301D695C9FEA6C6D53F5D196	/îıœ0 i∖üÍlmSı–ñ					
32	1EC5E1BABEC488EEA9F7FF84B475602A	≈.∫œfàÓ©~ĭÑ¥u`*					
48	385FBBD93BE15C0DBF8AC5B83F80546E	8_ªŸ;∙∖ øä≈∏?ÄTn					
64	294728C4BA6AAC20CC7F92FBA6A732DC	)G(f∫j″Ãí°¶B2∢					
80	7D021530698FAD5A9913C37D577490B1	} 0iè≠Zô √}Wtê±					
96	F2453B81D39791C7924183D3B0C3FFF5	ÚE;Å"óë«íAÉ"∞√ĭı					
112	038ABCCC4C9718639BCA94EE865C7148	ä°ÃLó cõ îÓÜ∖qH					
128	E730ADB285F88201B7AA7E65C947BA66	Á0≠≤Ö⁻Ç ∑™~e…G∫f					
144	E174927A7A5C802DA6F89407B9481F42	∙tízz\Ä-¶⁻î πH B					
160	582A450140	X*E @					
	0 out of 165 bytes						

Figure A-36 Turn WiFi Thermostat to Off Mode (Example 2)

### A.7 Amazon Echo Dot Recorded Data

This section contains screenshots of examples of the Amazon Echo Dot communicating with the servers. Figure A-37 shows the server transmitting data to the Amazon Echo Dot and figure A-38 shows the Amazon Echo Dot transmitting data to the server. In both cases, TLSv1.2 is used to encrypt the communication session so that it cannot be subject to a man in the middle attack.

No.		Time 🔺	Source	Destination	Protocol	Length
	7574	47.089694	Android.local	dp-gw-na.amazon.com	TLSv1.2	344
	7575	47.089890	Android.local	pindorama.amazon.com	TCP	1598
1	7576	47.090020	Android.local	pindorama.amazon.com	TLSv1.2	1080
	7582	47.146048	dp-gw-na.amazon.com	Android.local	TLSv1.2	148
ł	7584	47.146245	dp-gw-na.amazon.com	Android.local	TLSv1.2	187

Figure A-37 Amazon Echo Dot Receiving Data Example

No.		Time		Source	Destination	Protocol	Length
	7642	47.29288	32	Android.local	224.0.0.22	IGMPv3	142
	7645	47.29317	2	Android.local	pindorama.amazon.com	TLSv1.2	265
	7646	47.29331	.7	Android.local	pindorama.amazon.com	TLSv1.2	1017
	7651	47.31193	88	Android.local	pindorama.amazon.com	TLSv1.2	584

Figure A-38 Amazon Echo Dot Transmitting Data Example

# **Bibliography**

[1] M. G. Samaila, M. Neto, D. A. B. Fernandes, M. M. Freire, and P. R. M. Inácio, "Security Challenges of the Internet of Things," *Internet of Things Beyond the Internet of Things*, pp. 53–82, 2017.

[2] P. Schaumont, "Security in the Internet of Things: A challenge of scale," *Design, Automation & Test in Europe Conference & Exhibition (DATE), 2017,* 2017.

[3] B. Copos, K. Levitt, M. Bishop, and J. Rowe, "Is Anybody Home? Inferring Activity From Smart Home Network Traffic," *2016 IEEE Security and Privacy Workshops (SPW)*, 2016.

[4] M. Moody and A. Hunter, "Exploiting known vulnerabilities of a smart thermostat," 2016 14th Annual Conference on Privacy, Security and Trust (PST), 2016.

[5] S. Notra, M. Siddiqi, H. H. Gharakheili, V. Sivaraman, and R. Boreli, "An experimental study of security and privacy risks with emerging household appliances," *Workshop on Security and Privacy in Machine-to-Machine Communications (M2MSec'14)*, 2014.

[6] M. Morgenstern, "Hue! Let there be light!," *AV-TEST Internet of Things Security Testing Blog*, 12-Jul-2017. [Online]. Available: https://www.iot-tests.org/2017/06/hue-let-there-be-light/.

[7] N. Dhanjani, "Hacking Lightbulbs: Security Evaluation of the Philips Hue Personal Wireless Lighting System," *Internet of Things Security Evaluation Series*, 2013.

[8] T. J. Seppala, "Hackers hijack Philips Hue lights with a drone," *Engadget*, 03-Nov-2016. [Online]. Available: https://www.engadget.com/2016/11/03/hackers-hijack-a-philips-hue-lights-with-a-drone/.

[9] O. Pursche, "Testing Amazon Echo Dot & Alexa App," *AV-TEST Internet of Things Security Testing Blog*, 31-Mar-2017. [Online]. Available: https://www.iot-tests.org/2017/02/testing-amazon-echo-dot-alexa-app/.

[10] R. Moskowitz, "Weakness in Passphrase Choice in WPA Interface," *WNN Wi-Fi Net News*, 04-Nov-2003. [Online]. Available:

 $https://wifinetnews.com/archives/2003/11/weakness\_in\_passphrase\_choice\_in\_wpa\_interface.ht~ml.$ 

[11] A. H. Lashkari, M. Mansoor, and A. S. Danesh, "Wired Equivalent Privacy (WEP) versus Wi-Fi Protected Access (WPA)," 2009 International Conference on Signal Processing Systems, 2009.

[12] M. Vanhoef and F. Piessens, "Key Reinstallation Attacks: Forcing Nonce Reuse in WPA2," *Proceedings of the 2017 ACM SIGSAC Conference on Computer and Communications Security - CCS 17*, 2017.

[13] N. Aviram, S. Schinzel, J. Somorovsky, N. Heninger, M. Dankel, J. Steube, L. Valenta, D. Adrian, J. A. Halderman, V. Dukhovni, Käsper Emilia, S. Cohney, S. Engels, C. Paar, and Y. Shavitt, "DROWN: Breaking TLS using SSLv2," *Proceedings of the 25th USENIX Security Symposium*, Aug. 2016.

[14] "SSL Pulse," *Qualys SSL Labs - SSL Pulse*. [Online]. Available: https://www.ssllabs.com/ssl-pulse/.

[15] D. J. Rani and S. E. Roslin, "Light weight cryptographic algorithms for medical internet of things (IoT) - a review," 2016 Online International Conference on Green Engineering and Technologies (IC-GET), 2016.

[16] S. Singh, P. K. Sharma, S. Y. Moon, and J. H. Park, "Advanced lightweight encryption algorithms for IoT devices: survey, challenges and solutions," *Journal of Ambient Intelligence and Humanized Computing*, May 2017.

[17] S. A. Salami, J. Baek, K. Salah, and E. Damiani, "Lightweight Encryption for Smart Home," 2016 11th International Conference on Availability, Reliability and Security (ARES), 2016.