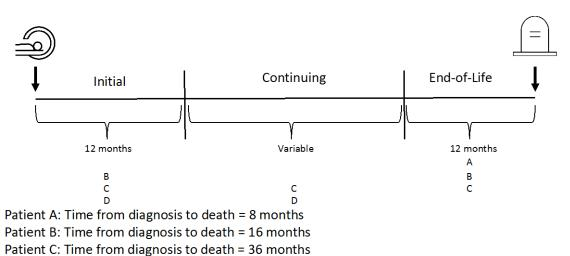


Supplemental Figure for: Costs of cancer care across the disease continuum Deborah Kaye et al.

Figure S1: Example patient attribution over the cancer care continuum

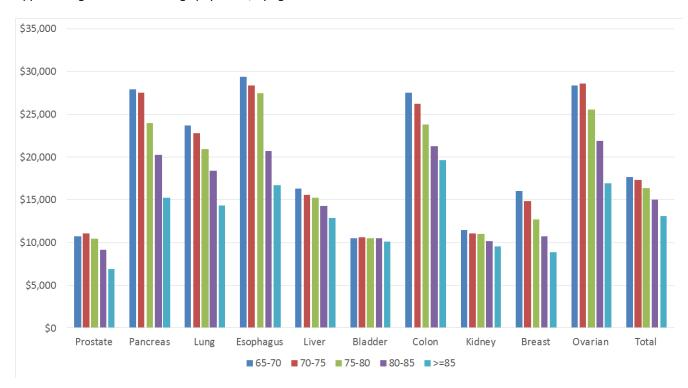


Cancer care continuum

Patient D: Patient still alive 15 months after diagnosis



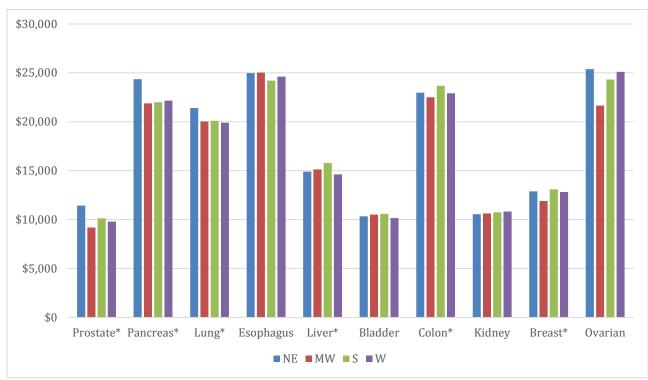
Supplemental Figure for: Costs of cancer care across the disease continuum Deborah Kaye et al.



Appendix Figure 2: Total average payments, by age



Supplemental Figure for: Costs of cancer care across the disease continuum Deborah Kaye et al.



Appendix Figure 3: Overall annual payments for cancer care, by geographic region

* p <0.05