CONTRIBUTIONS FROM THE MUSEUM OF PALEONTOLOGY UNIVERSITY OF MICHIGAN

Vol. XV, No. 3, pp. 33-38 (1 pl., 1 fig., 1 map)

OCTOBER 2, 1959

A NEW SPECIES OF *MAHONIA* FROM THE OLIGOCENE RUBY FLORA OF SOUTHWESTERN MONTANA

BY HERMAN F. BECKER



MUSEUM OF PALEONTOLOGY THE UNIVERSITY OF MICHIGAN ANN ARBOR

CONTRIBUTIONS FROM THE MUSEUM OF PALEONTOLOGY

Director: LEWIS B. KELLUM

The series of contributions from the Museum of Paleontology is a medium for the publication of papers based chiefly upon the collection in the Museum. When the number of pages issued is sufficient to make a volume, a title page and a table of contents will be sent to libraries on the mailing list, and to individuals upon request. A list of the separate papers may also be obtained. Correspondence should be directed to the Museum of Paleontology, The University of Michigan, Ann Arbor, Michigan.

Vols. II-XIV. Parts of volumes may be obtained if available.

VOLUME XV

- 1. Leiopteria rafinesquii Hall and A New Species of the Genus from the Thedford-Arkona Region of Southwestern Ontario, by George M. Ehlers and Edward P. Wright. Pages 1–13, with 2 plates.
- Quasillitid and Alanellid Ostracods from the Centerfield Limestone of Western New York, by Robert V. Kesling, Emadeddin Kavary, Robert S. Takagi, John R. Tillman, and George R. Wulf. Pages 15-31, with 4 plates.
- 3. A New Species of *Mahonia* from the Oligocene Ruby flora of Southwestern Montana, by Herman F. Becker. Pages 33–38, with 1 plate.

A NEW SPECIES OF MAHONIA FROM THE OLIGOCENE RUBY FLORA OF SOUTHWESTERN MONTANA

BY HERMAN F. BECKER

CONTENTS

Introduction	33
Systematic description	35
Literature cited	36
Plate	38

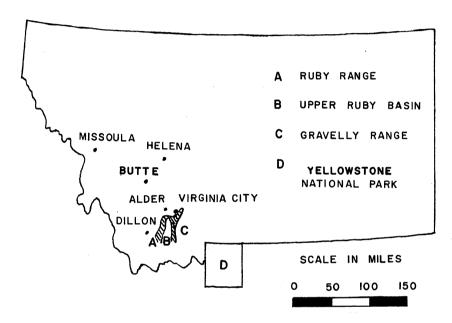
INTRODUCTION

A NEW species of Mahonia, M. lobodonta, from the Oligocene of the upper Ruby Basin, Madison County, southwestern Montana, is described here. It was discovered in the fossiliferous shales exposed in dry washes and on bench surfaces along the eastern Ruby Range (T. 7 S., R. 5 W.). The fossil-bearing strata comprise three facies, each with a distinct florule. The one in which the new species occurred, the paper shales, is the most productive.

The Ruby Flora, first known in 1947 and recently described by Becker (in press) is closely related to the Florissant flora of central Colorado (MacGinitie, 1953). In the Rockies of Oligocene time there were several large botanical provinces; the Ruby and Florissant floras belonged to one of them. Situated in an intermontane basin between the pre-Cambrian, Ruby and Gravelly ranges, about 60 miles west of Yellowstone National Park (see Map 1), the Tertiary shales containing the Ruby flora rest presumably on the pre-Cambrian and are partly overlain by the Madison Valley formation (upper Miocene or lower Pliocene) equivalent (Dorr and Wheeler, 1948). The strata consist of three lithofacies, all of which abound in plant remains. They are: (1) a fine paper shale which yields the bulk of the fossils; (2) a blocky, conchoidally fracturing shale known for an abundance of Metasequoia, Alnus, and Cercidiphyllum; and (3) a distinct deposit of highly fossiliferous, light gray to white silt, which occurs about 2 miles south of the paper-shale sites. The flora from these beds is probably of Green River age. Insects were found only in the paper shales.

All fossils obtained from the paper-shale facies were collected at 9 sites, within an area of about 4 square miles west of the Passamari guide meridian in secs. 15, 16, 22, and 23, T. 7 S., R. 5 W. Because of the lithological identity and proximity of the sites, they comprise the source

INDEX MAP OF MONTANA



MAP 1. Index map of Montana showing the Ruby Basin locality.

of the Ruby flora. At one of the sites, No. 7 (sec. 22) in a slightly sandy phase 300 feet west of paper shale site No. 4 in the dry wash, a distinctly trifoliate leaf of *Mahonia* was found. Even though the leaflets are incomplete, sufficient remains to permit reconstruction of the leaf (Fig. 1) and to recognize it as representing a new species. Hitherto, because of the generally brittle nature of the matrix and the fragmentary condition of most specimens, material from this site has not been included in this flora.

The *Mahonia lobodonta* specimen (UMMP 39566) was collected by the author in 1957 in the course of field work under a grant from the Geological Society of America.




Fig. I. Reconstruction of leaf of Mahonia lobodonta Becker, sp. nov.

SYSTEMATIC DESCRIPTION
Family Berberidaceae
Genus Mahonia Nuttall
Mahonia lobodonta Becker, sp. nov.
(Pl. I)

Description—Leaf 3-pinnate, 4 cm. long, 8 cm. wide; petiole 1½ cm. long (incomplete), 1 mm. wide with 5 minute, longitudinal striations or grooves; leaflets elongate, inaequilateral, deeply dentate, 4 cm. in length, 2½ cm, in total width, sessile, terminal to petiole; lobed teeth 5, prominent, 2 pairs of teeth opposite, central tooth apical; lobed teeth entire, 10 to 13 mm. long, 3 to 5 mm. wide at base, tapering sharply to an (presumably) acute or spinose tip; lamina 7 to 9 mm. wide above basal lobes, 4 to 5 mm. above second pair in the middle of the leaflet; sinuses slightly rounded to angular, mostly 80°, but ranging from 60° to 100°; base broadly cuneate in lateral leaflets which are perpendicular to petiole, narrowly cuneate in central leaflet; midrib strong, curved, flanked by prominent, upward-curving primaries from which abaxial secondaries enter the basal teeth; pair of strong secondaries arising in the middle of the blade at 40° to 50° angle, entering second pair of teeth; primaries and secondaries branching irregularly, forming a coarse, longitudinal mesh; tertiary venation obscure; structure curled; margin thickened; texture coriaceous.


Remarks—Of the Tertiary western species of Mahonia, only M. simplex (Newberry) Arnold displays possible relationship to M. lobodonta. Of a leaf and several leaflets of M. simplex figured by Arnold (1936), a single leaflet (Pl. I, Fig. 1) approaches the Ruby specimen in size and shape, but it differs in having a wider blade, shorter and narrower teeth, incipient lobes, and in the pattern of venation. The Ruby specimen, with its extremely narrow blades and deep sinuses, possesses the longest lobed teeth on record for a fossil Mahonia. These foliar differences far outweigh the similarity between the two species. Chaney's (1927) figures of several leaflets (Pl. XIV, Fig. 11) of M. simplex emphasize the distinctions. All diagnostic details place M. lobodonta outside an expected range of intraspecific variation. Similarities, however, between the Oligocene Crooked River (Chaney, 1927) and Miocene Trout Creek (Arnold, 1936) specimens of M. simplex and the Ruby specimen undoubtedly suggest a relationship between the two species. All three may be regional forms derived from the same ancestral stock.

With three previously described species of *Mahonia* from the Ruby shales (Becker, in press), *M. marginata* (Lesquereux) Arnold, *M. obliqua* MacGinitie, and *M. subdenticulata* (Lesquereux) MacGinitie, *M. lobodonta*, as the fourth, emphasizes the diversity of this genus and the semidesert character of the Ruby flora.

Among the living forms, only *Mahonia trifoliata* Fedde, from the arid hills of Texas, southern California, and central Mexico, resembles *M. lobodonta*, and that in a general way, but it is smaller, lacks basal primaries, and has just one pair of lateral teeth. There are no living species of *Mahonia* in the Ruby Basin today.

LITERATURE CITED

- Arnold, Chester A. 1936. Some Fossil Species of Mahonia from the Tertiary of Eastern and Southeastern Oregon. Contrib. Mus. Paleontol. Univ. Mich., Vol. 5, No. 4, pp. 57-66.
- Becker, Herman F. An Oligocene Flora from the Ruby River Basin in Southwestern Montana. In press.
- CHANEY, RALPH W. 1927. Geology and Paleontology of the Crooked River Basin, with Special Reference to the Bridge Creek Flora. Carnegie Instit. Wash., Publ., No. 346, pp. 139-48.
- DORR, JOHN A. Jr., and WHEELER, WALTER H. 1948. The Geology of a Part of the Ruby River Basin of Madison County, Montana. Univ. Mich. Unpublished Master's thesis.
- MacGinitie, Harry D. 1953. Fossil Plants of the Florissant Beds, Colorado. Washington, D. C.: Carnegie Instit. Wash. Publ., No. 599, 198 pp., 75 pls.



EXPLANATION OF PLATE I

Mahonia lobodonta Becker, sp. nov. UMMP No. 39566. X 1½.

PLATE I



