open.michigan

Unless otherwise noted, the content of this course material is licensed under a Creative Commons Attribution – Non-commercial – Share Alike 3.0 License. http://creativecommons.org/licenses/by-nc-sa/3.0/

Copyright © 2009, Joan C. Durrance.

You assume all responsibility for use and potential liability associated with any use of the material. Material contains copyrighted content, used in accordance with U.S. law. Copyright holders of content included in this material should contact open.michigan@umich.edu with any questions, corrections, or clarifications regarding the use of content. The Regents of the University of Michigan do not license the use of third party content posted to this site unless such a license is specifically granted in connection with particular content. Users of content are responsible for their compliance with applicable law. Mention of specific products in this material solely represents the opinion of the speaker and does not represent an endorsement by the University of Michigan. For more information about how to cite these materials visit http://michigan.educommons.net/about/terms-of-use.

Any medical information in this material is intended to inform and educate and is not a tool for self-diagnosis or a replacement for medical evaluation, advice, diagnosis or treatment by a healthcare professional. You should speak to your physician or make an appointment to be seen if you have questions or concerns about this information or your medical condition. Viewer discretion is advised: Material may contain medical images that may be disturbing to some viewers.





SI 623: Experimental Design & Outcome Evaluation

Week 6

SI 623

Feb 17, 2009

Experimental Design & Outcomes

- Very influential in many evaluation circles.
- The Rand Corp suggests that a tight experimental design is

The only way you can **prove** that your program is responsible for the outcomes

Experimental Design

- Methodologists: Donald Campbell & Julian Stanley (1966) followed by many others
- EXPERIMENTAL DESIGNS
- QUASI-EXPERIMENTAL DESIGNS
- Rand: Federal contractor on outcome evaluation
- High/Scope Longitudinal Studies

Image of the Evaluation Theory Tree removed

The Evaluation Theory Tree can be found on page 13 of "An Evaluation Theory Tree" by Marvin C. Alkin and Christina A. Christie (Chapter 2 of *Evaluation Roots Tracing Theorists Views and Influences*) at http://www.sagepub.com/upm-data/5074_Alkin_Chapter_2.pdf.

Experimental Design Randomized

GRP 1: R

X

O

GRP 2: **R**

0

R=RANDOM
X=TREATMENT (program)
O=MEASUREMENT

QUASI-EXP. DESIGN (Non-Randomized)

N O X ON O O

(pre & post measurement; plus control group)

N-non-random

O-observation

X-treatment

EXP. DESIGN With More than one 'Treatment'

O X(1)O X(2)

(pre-test—post-test)

Rand: Getting to Outcomes

- Funded by U.S. Centers for Disease Control and Prevention-CDC
- Focus on programs such as community drug prevention & treatment programs
- http://www.rand.org/pubs/ technical_reports/TR101/

Definition of an Outcome Evaluation

An outcome evaluation attempts to document whether or not the program caused an improvement among the participants on certain areas of interest (e.g., drug use, risk and protective factors) and by how much.

Randomly assign (e.g., flip a coin) people from the same target population to →	PROGRAM Group	Measure Program Group Before X	Implement Program to Program Group	Measure Program Group After
OR →	CONTROL Group	Measure Control Group Before X		Measure Control Group After

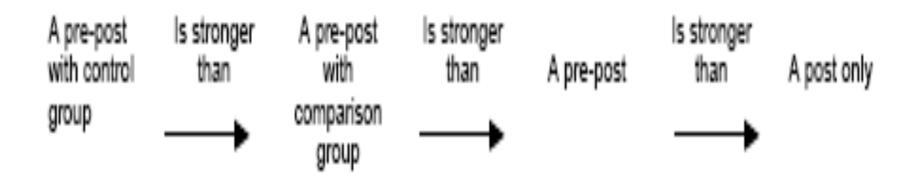
Process Evaluation

The process evaluation showed:	and the outcome evaluation showed:	Then it is likely that staff chose the:
High-quality implementation	Positive outcomes	Appropriate program and program theory
High-quality implementation	Negative outcomes	Inappropriate program and program theory
Poor-quality implementation	Negative outcomes	Appropriate OR Inappropriate program and program theory

Sample Outcome Evaluation Results and Interpretations

If the process evaluation showed:	and the outcome evaluation showed:	A likely interpretation is:
Very low attendance or "dose" for	Positive outcomes	Participants changed on their own
all participants		NOT due to the program
Very low attendance or "dose" for	Negative outcomes	Participants did not get enough of
all participants		the program
Very high attendance or "dose" for	Negative outcomes	The program chosen might not be
all participants		the right one for this target group

to just assess change in the target population or see if your target group met criteria for your program, then a Pre-Post (explained below) may be all that is needed. The "strength" of your evaluation design will impact your confidence that the program caused the change (cause and effect relationship).



Comparisons of the Common Evaluation Designs

Methods	Pros	Cons	Costs	Expertise Needed to Gather and Use
Post Only	Easy to do, provides some information	Cannot measure change	Inexpensive	Low
Pre-Post	An easy way to measure change	Only moderate confidence that your program caused the change	Moderate	Moderate
Retrospective Pre-Post	Easier than the standard Pre-Post	Only moderate confidence that your program caused the change AND it may be hard for participants to recall how they were at the start	Inexpensive	Low
Pre-Post with Comparison Group	Provides good level of confidence that your program caused the change	Can be hard to find group that is similar to program group	High; doubles the cost of the evaluation	Moderate to high
Pre-Post with Control Group	Provides excellent level of confidence that your program caused the change	Hard to find group willing to be randomly assigned; ethical issues of withholding beneficial program from control participants	High; doubles the cost of the evaluation	High

OUR RECOMMENDATION	Strive to do the Pre-Post with Comparison Group. If that is not possible, than at least do a Pre-Post.
--------------------	--

- Quantitative methods answer who, what, where, and how much. Emphasizing numbers, they target larger groups of people and are more structured and standardized (this means the same exact procedure is used with each person) than qualitative methods.
- Qualitative methods answer why and how and usually involve talking to or observing people. Emphasizing words instead of numbers, qualitative methods present the challenge of organizing the thoughts and beliefs of those who participate into themes. Qualitative evaluations usually target fewer people than quantitative methods.

High/Scope Perry Preschool Study

Lifetime Effects: The High/Scope Perry Preschool Study Through Age 40 (2005)

This study — perhaps the most well-known of all High/Scope research efforts — examines the lives of 123 African Americans born in poverty and at high risk of failing in school.

See http://highscope.org/Content.asp?ContentId=219 for a full description of the study.

High/Scope Goal & Design

For more about the High/Scope Experiment Goal & Design see the "Lifetime Effects: The High/Scope Perry Preschool Study Through Age 40" at

http://www.strategiesforchildren.org/eea/6research_summaries/05_HighScope.pdf

Major Findings: High/Scope Perry Preschool Study at 40

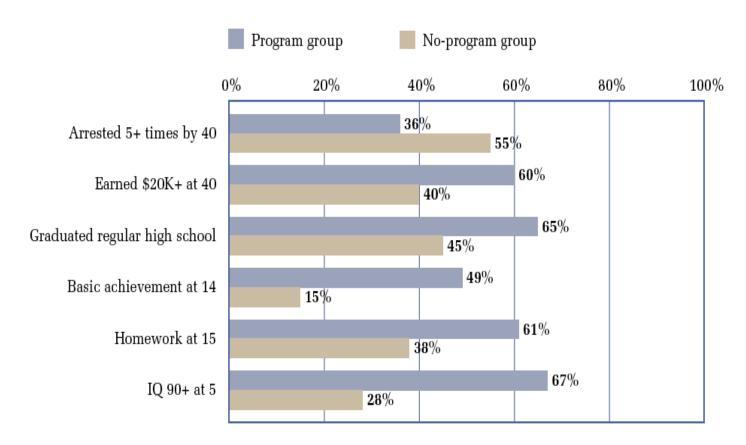
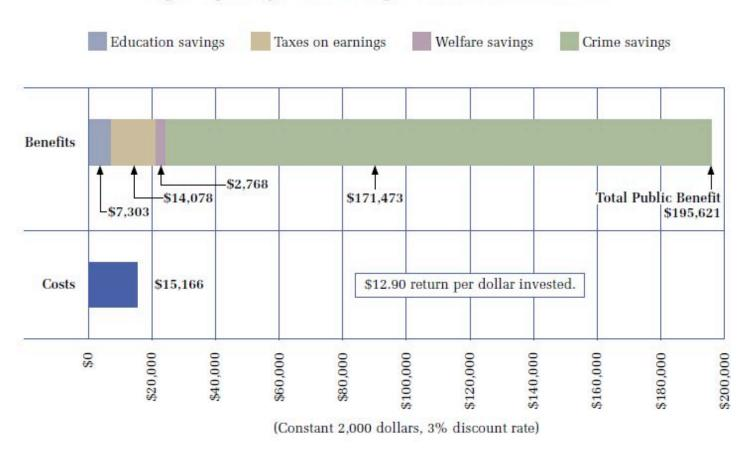


Figure 2
High/Scope Perry Preschool Program Public Costs and Benefits



Source: http://www.highscope.org/file/Research/PerryProject/3_specialsummary%20col %2006%2007.pdf

Patton Ch 10

 Conceptualizing the Intervention: Alternatives for Evaluating Theories of Change

Outcome Study Examples

- Washtenaw Literacy: Ripples of Impact HLLH Ch 9
- Empowering Youth: PL youth technology HLLH 10
- Community Info Services: HLLH Ch 11
- Senior Book Deposit Program HLLH Ch 12
- C-Tools Sample Final Reports
 - LBPD Report
 - OSLIS (Oregon School Library Info System)
 - A2-Ypsi Community Read Partnerships

623 Projects: Design & Data Collection Plan

- Ann Arbor District Library Programming Partnerships
- Ypsilanti District Library
 Public Programs
- Chelsea Programming Partnerships
- Canton PL Books by Mail Service
- Canton PL Teen Programs
- CEW Women of Color TF Annual Career Conference

- Eastern Michigan
 University Academic

 Projects Center
- EMU Information Literacy Project
- Lakewood Elementary
 School Media Center
- Chelsea DL 6-11 Club after school program
- Community Action Network Homework Help Programs