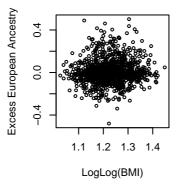
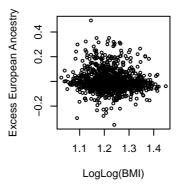
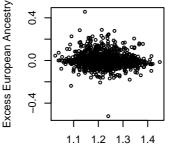
Scatter Plot of Excess European Ancestry at D3S1311 and LogLog(BMI)



Scatter Plot of Excess European Ancestry at D15S652 and LogLog(BMI)



Scatter Plot of Excess European Ancestry at D15S816 and LogLog(BMI)



LogLog(BMI)