Structural Correlations of the Lanthanide Halides and Related Compounds. Derivatives of the Anti-Nickel–Arsenide Structure

JOHN M. HASCHKE

Department of Chemistry, University of Michigan, Ann Arbor, Michigan 48109

Received December 29, 1975

An examination of structural data for lanthanide halides and related compounds has shown that a substantial number of different structure types are conveniently described as layered structures derived from anti-NiAs by removal or shear of cation layers and distortion of the residual layers. The structural correlations of various MX, $MX_{1.5}$, MX_2 , MXY, MX_3 , and MX_2Y compositions (M = cation, X and Y = anions) are described by the presentation of a subgroup-supergroup diagram relating their space groups and by comparison of their structural projections. A close relationship between the CsCl- and NiAs-type structures is observed. The occurrence of displacive and order-disorder phase transitions, the formation ternary derivatives by ion accommodation processes and the possible formation of intermediate halides, M_2X_{2n+1} , by coherent intergrowth of MX_2 and MX_3 structures are discussed. The effects of radius ratio and cation coordination number on the stabilities of halide structures and on the formation of complex MX_2 layers derived from hexagonal-closest-packed metal arrays are examined.

Introduction

The lanthanide halides have an extensive halide chemistry with stoichiometries that correspond to both normal and unusual valence states. Observed compositions include MX_4 , MX_3 , MX_2 , $MX_{1.5}$ phases (1) (M =cation, X = anion) as well as a large number of intermediate halides (2) which are defined by the general formula $M_n X_{2n+1}$ (3). Approximately 10 years ago Thoma (4) reviewed the halides and observed that little was known about their crystal chemistry. The cubicrelated dihalide structures have since been described by Baernighausen (5), but the definition of additional structural relationships is necessary for clarification of phase transitions, coherent intergrowth, and other structurerelated phenomena of halide systems.

In a recent communication on the formation of ternary phases by anion substitution in $M^{III}X_3$ phases of the lanthanides and actinides (6), several similarities of the UCl₃- and PuBr₃-type structures were described. The characteristically short crystallographic axes (3.5-4.0 Å) of these trihalide structures and their tendency toward nine-coordinate cations are observed for their substitution phases, $MX_{3-x}Y_x$ (Y = second anion) (6), as well as for $MX_{1.5}$, MY_2 , and other MX_3 halides (1, 4, 7). These similarities suggest the existence of additional structural relationships.

The need for unifying the crystal chemistry of the halides and related materials has prompted an extensive examination of their structural data. This effort, which includes the correlation of structures and their derivation from a common highest-symmetry structure, has been aided by an elementary consideration of radius ratios and by the examination of the subgroup-supergroup relationships of the space groups.

Space Group Relationships

A subgroup diagram of the space groups derived from P6/mmc is given in Fig. 1. The subgroup relationships have been obtained

Copyright \bigcirc 1976 by Academic Press, Inc. All rights of reproduction in any form reserved. Printed in Great Britain

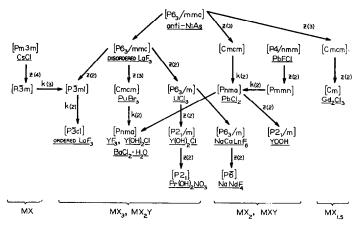


FIG. 1. Subgroup diagram of space groups derived from $P6_3/mmc$.

from the tables of Neubueser and Wondratschek (8) and are indicated by arrows. The symbols z(n) and k(n) refer, respectively, to zellengleich (same cell) and klassengleich (same class) relationships of the index n(9).

The structural correlations of this report concern the various structure types shown with their respective space groups in Fig. 1. The diagram implies that the lower symmetry structures of MX_3 (plus MX_2Y), MX_2 (plus MX), $MX_{1.5}$, and other MX phases are derivatives of the highest symmetry anti-NiAs-type structure. Symmetry losses are observed for changes in structure type and for changes in both composition and structure type. Relationships indicated by unlabeled arrows involve composition changes which are not accompanied by a loss of symmetry.

The existence of subgroup-supergroup relationships between the space groups of two structures is a necessary condition for the existence of a derivative relationship, but its occurrence does not demand the presence of a close structural relationship. Figure 1 provides an overview of the structural correlations described in this report and demonstrates that the essential symmetry criteria are satisfied.

Structural Relationships

The Anti-Nickel–Arsenide Type Structure

A discussion of the structural relationships outlined in Fig. 1 is facilitated by examination of the $(11\overline{2}0)$ projection of the anti-NiAs structure in Fig. 2. Unique features of the NiAs-type structure have been described by

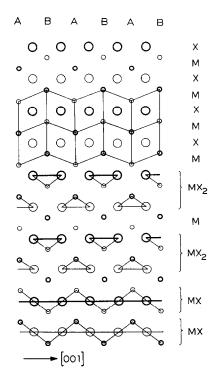


FIG. 2. The anti-NiAs-type structure projected on (1120). Large and small circles represent, respectively, anions (X or Y) and cations (M). Heavy and light circles are at 0 and $\frac{1}{2}$ along the projection axis, respectively.)

Andersson and his co-workers (10, 11); however, the inequivalence of ionic sites in the normal and inverse structures and the use of different projection symbols in this report necessitates a brief examination of the antistructure. In Fig. 2, the projection axis is coincident with the a-axis of the centered orthorhombic cell of anti-NiAs $(a_{ort} = a_{hex})$, $b_{ort} = 3a_{hex}, c_{ort} = c_{hex}$) and with the twofold axes of the octahedral sites in the structure. Consequently ions appear at only two levels in the structure, and the following set of identification symbols is employed in Fig. 2: Small circles represent the cation (M) and large circles represent the anions (X or Y); heavy and light circles are, respectively, at fractional coordinates of 0 and $\frac{1}{2}$ along the projection axis. Except for two special cases, the ions are exclusively bilevel in all of the structure types given in Fig. 1. Therefore, the same identification symbols are used throughout this report. For consistency and ease of comparison, the origins of space groups with positional coordinates of $\frac{1}{4}$ and $\frac{3}{4}$ on the projection axis have been translated by one-quarter along the unit vector.

Examination of Fig. 2 shows that anti-NiAs may be described by two layer sequences. The usual sequence of closest-packed metal layers, A, B, A, B, A, --, and intervening layers of anions in octahedral sites is normal to [001]. However, the layer sequence of primary interest is parallel to [001] and may be represented by the alternation of simple metal and anion layers, M, X, M, X, M---, or of various complex layers such as MX, MX, MX, -- and MX_2 , M, MX_2 , M, --. The ions have been connected by lines which assist in the definition of the octahedral sites and in the identification of different complex layers.

MX₃ and MX₂Y Structures

Disordered and ordered LaF₃-type structures. Definition and clarification of the LaF₃ (tysonite)-type structure has spanned a period of approximately 35 years. The original work of Oftedal (12) indicated the presence of a substructure-superstructure relationship and resulted in the assignment of a hexagonal (P6₃/mcm, Z = 6) supercell. Subsequent investigation (13) showed no evidence for the large cell, and the study of Schlyter (14) resulted in the assignment of a bimolecular hexagonal ($P6_3/mmc$) cell. More recent examinations of high-quality synthetic crystals (15, 16) have verified the larger cell and shown that the space group is P3c1. Since the disordered structure is apparently observed for lanthanide and actinide trifluorides and other phases such ThO₂F and M^{11} (Th, U)F₆ (M = Ca, Sr, Ba, Pb) (13) and since it holds a key position in the correlation at trihalide structures, both the disordered and ordered structures are discussed.

Derivation of the disordered and ordered LaF₃-type structures from anti-NiAs is shown in Fig. 3. In Fig. 3a, the anti-NiAs structure is represented by the layer sequence X, M, MX_2 , $M, X, MX_2, M, X - - -$ A projection of the disordered LaF_3 structure on (100) of the centered orthorhombic cell $(Z = 4, a_{ort} =$ a_{hex} , $b_{\text{ort}} = 3a_{\text{hex}}$, $c_{\text{ort}} = c_{\text{hex}}$) is presented in Fig. 3b. Comparison of Figs. 3a and 3b show that shear of the anti-NiAs structure by removal of the *M* layers from Fig. 3a produces the disordered LaF₃-type structure without loss of symmetry. An alternate view of disordered LaF₃ in Fig. 3c shows the trigonal prismatic metal coordination polyhedra which are similar to those observed in the UCl₃- and PuBr₃-type structures (6). The positions of adjacent polyhedra are staggered along the projection axis such that each prism is pentacapped. The cations have an elevenfold coordination in which two M-X distances (3.01 \AA) are somewhat longer than the other nine (2.41–2.64 Å).

Comparison of the ordered LaF₃ structure in Fig. 3d with that of disordered LaF₃ in Fig. 3b shows that the superstructure arises primarily from the ordered displacement of anions within the X layers. The ordered structure is projected on (100) of the centered orthorhombic cell ($a_{ort} = 3a_{hex}$, $b_{ort} = a_{hex}$, $c_{ort} = c_{hex}$) of the trigonal (P3c1) structure. Since this orthorhombic cell is a threefold volume multiple of the orthorhombic cell of disordered LaF₃ and is derived from it by trippling the projection axis of Fig. 3b, heavy and light circles represent, respectively, ions at 0, $\frac{1}{3}$, and $\frac{2}{3}$ and at $\frac{1}{6}$, $\frac{1}{2}$, and $\frac{5}{8}$ along the projection axis. The positional coordinates

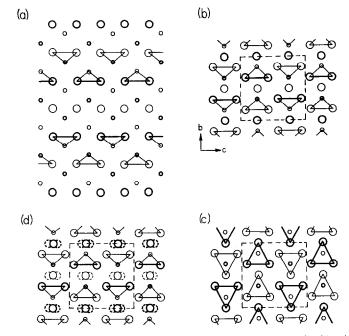


FIG. 3. The derivation of disordered and ordered LaF₃-type structures from anti-NiAs. (a) The projection of anti-NiAs on (1120). (b) The structure of disordered LaF₃ projected on (100) of its centered orthorhombic cell. (c) A (100) projection showing the trigonal prismatic coordination polyhedra in disordered LaF₃. (d) The structure of ordered LaF₃ projected on (100) of its centered orthorhombic cell. (Because of ordering along the projection axis, heavy circles are at 0, $\frac{1}{3}$, and $\frac{2}{3}$ and light circles are at $\frac{1}{5}$, $\frac{1}{2}$, and $\frac{5}{5}$.)

of ions in the MX_2 layers of both structures are essentially identical, but two-thirds of the anions in X layers of the ordered structure have z coordinates that differ by ± 0.036 from the fixed values ($z = \pm \frac{1}{4}$) of corresponding ions in the disordered structure. The ordered displacement of these ions (0.46 Å in LaF₃) is indicated by the dashed circles on both sides of the $z = \frac{1}{4}$ (solid circle) positions occupied by one-third of the ions.

PuBr₃- and YF₃-type structures. The PuBr₃and YF₃-type structures are readily derived from that of disordered LaF₃. Comparison of the disordered LaF₃ structure in Fig. 4a with the projection of orthorhombic PuBr₃ (17) on (100) in Fig. 4b shows that the structures are very closely related. In LaF₃, the arrangement of anions in the X layers is planar, with y coordinates of 0 or $\frac{1}{2}$; in PuBr₃, their arrangement is nonplanar with y coordinates of ± 0.07 and ± 0.43 . These displacements lower the symmetry and, in conjunction with an increase in thickness of the MX_2 layer, decrease the cation coordination number to eight.

The relationship between the structures of orthorhombic YF₃ (18) and disordered LaF₃ is demonstrated by comparison of Fig. 4a with the projection of YF₃ on (001) in Fig. 4c. Alternating layers of MX_2 and X are again readily discernible. Like PuBr₃, the structure has nonplanar X layers. However, as the dashed lines and numbers in Fig. 4c indicate, the cations and anions are both slightly displaced (± 0.04 for M and ± 0.10 or ± 0.14 for X) from bilevel positions (0 or $\frac{1}{2}$) along the projection axis. This distortion reduces the symmetry and decreases the cation coordination number from 11 to 9.

The UCl₃-type structure. The relationship of the UCl₃ (Y(OH)₃)-type structure (17) to that of disordered LaF₃ is shown by Figs. 5a-5c. If the trigonal prismatic coordination polyhedra of the LaF₃ structure (cf. Fig. 3c) are

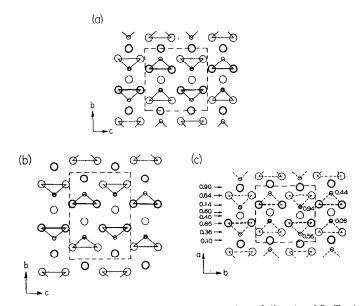


FIG. 4. The relationship of PuBr₃- and YF₃-type structures to that of disordered LaF₃. (a) The structure of disordered LaF₃ (cf. Fig. 3b). (b) The structure of orthorhombic PuBr₃ projected on (100). (c) The structure of orthorhombic YF₃ projected on (001). (Since heavy and light circles are not at 0 and $\frac{1}{2}$, the positional coordinates for anions in layers are given at the left. Values for cations are shown within the projection.)

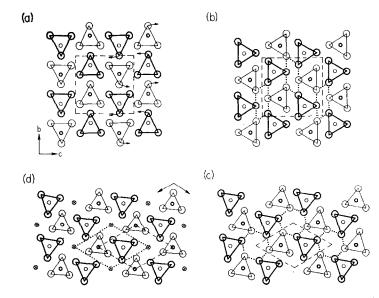


Fig. 5. The derivation of UCl₃- and NaNdF₂-type structures from disordered LaF₃. (a) The structure of disordered LaF₃ (cf. Fig. 3c). (b) An intermediate structural arrangement obtained by distortion of LaF₃. (c) The structure of hexagonal UCl₃ projected on (001). (c) The projection of hexagonal NaNdF₄ on (001). (The positions of Na ions ordered at z = 0.656 in one-half of the octahedral sites arc shown by crossed circles. The projected NaNdF₄ cell is indicated by dashed lines; the equivalent cell which is coincident with that of UCl₃ is outlined by dots.)

rotated slightly, as indicated by the arrows in Fig. 5a, the arrangement in Fig. 5b is obtained. Several of the anions connected by dots are in positions of high electrostatic repulsion; expansion of the structure to relieve this interaction leads directly to the hexagonal UCl₃-type structure which is projected on (001) in Fig. 5c. In Fig. 5b, the six coordination polyhedra connected by a given set of dots are alternately staggered by one-half unit along the projection axis, and their rectangular faces are mutually capped by adjacent prisms at each of the six interfaces within the set. During expansion, the anions involved in mutual coordination at four of the interfaces are exchanged by slippage parallel to the polyhedral faces. The resulting UCl₃ structure has a symmetric ninefold cation coordination with channels of vacant octahedra normal to the projection plane. The UCl₃ structure is also readily described by alternation of MX_2 and X layers (6); however, the arrangement of ions within the MX_2 layers is different from that observed in the LaF₃-, YF₃-, and PuBr₃type structures.

Derivatives of the trihalide structures. The subgroup relationships in Fig. 1 imply that the structures of several multicomponent phases are derived from those of binary trihalides. Substitution processes (replacement of ions by other ions) and addition processes (occupancy of interstitial sites by other components) are observed methods for obtaining multicomponent derivatives of trihalide structures. The existence of alternating MX_2 and X layers in the trihalide structures is emphasized by the apparent facility of anion replacement in the X layers. It has been demonstrated previously (6, 19) that total substitution of monovalent anions in the Xlayers of PuBr₃- and UCl₃-type structures leads, respectively, to the orthorhombic La(OH)₂NO₃- and monoclinic Y(OH)₂Cltype structures. The lower-symmetry Pr(OH)₂- NO_3 and twinned orthorhombic $Y(OH)_2Cl$ structures (6, 20) are closely related to that of monoclinic Y(OH)₂Cl.

Substitution of divalent anions into the disordered LaF_3 -type structure is apparently based on a layering sequence involving the alternation of MX and 2X layers. Examination

of Fig. 3c shows that M ions are not centered in the prismatic polyhedra, but are displaced toward the anions at y = 0 or $\frac{1}{2}$. The MX layers which are composed of these closely positioned M and X pairs alternate with 2X layers normal to [001] of LaF₃. The $P\overline{6}2c$ space group of CeFCO₃ (bastnaesite) is a direct subgroup of $P6_3/mmc$ (8), and the structure (21) is readily obtained from that of disordered LaF₃ by ordered replacement of the 2X layers with layers of carbonate ions.

The existence of derivative mixed-metal halides is also indicated by Fig. 1. The formation of disordered LaF₃-type structures for BaThF₆ and related phases (13) demonstrates isomorphous substitution processes. Structural derivatives are demonstrated by the relationships between UCl_3 and MX_2 structures. Gargaranite (22), which apparently varies in composition from NaCaLaF₆ to $Na_2Ca_2Ln_3F_{15}$ (*Ln* = trivalent lanthanide) and NaNdF₄ (23), a lower symmetry phase which is structurally related to it, are derived from UCl_3 as shown by the projection of hexagonal NaNdF₄ on (001) in Fig. 5d. The bimolecular UCl₃-type cell of NdCl₃ in Fig. 5c contains two vacant octahedral sites. The composition change from MX_3 to MX_2 is accomplished by the ordered placement of $M^{1}(Na^{+})$ on one-fourth of the $M^{III}(Nd^{3+})$ sites and on one-half of the vacant octahedral sites. The higher symmetry $(P6_3/m)$ of NaCaLnF₆ (22), $NaYF_4$ (24), and several $NaLnF_4$ phases (23) obviously arises from the disordered accommodation of the substituted and interstitial cations.

Phase transitions of the MX₃ Phases. The close similarity and facile interconversion of the LaF₃-, YF₃-, PuBr₃-, and UCl₃-type structures suggests the possibility of displacive phase transitions, which have been observed in both X-ray diffraction and calorimetric experiments (25–26). The lighter YF₃-type lanthanide (Sm-Ho) trifluorides have been shown to form LaF₃-type phases at high temperatures. The conversion of metastable LaF₃-type EuF₃ to the stable YF₃-type modification at temperatures as low as 50°C (27) is also consistent with the close correspondence of atomic coordinates in the two structures. The YF₃-type trifluorides of the heavier lanthanides (Er-Lu) and yttrium also exhibit thermal transitions; however, the high-temperature forms are not LaF₃-type. The diffraction data for the high temperature phases (25) may be indexed on hexagonal systems which are consistent with UCl₃-type structures. However, the reflection intensities are inconsistent, and the high-temperature forms of the heavier lanthanide trifluorides appear to be α -UO₃-type phases as proposed by Sobolev and Fedorov (28). Examination of the α -UO₃ structure shows that it is a distorted cubic closest packed arrangement of anions with one-third of the octahedral sites occupied by cations and that it is related to the YF_3 - or LaF_3 -type structures by a simple displacive process.

MX₂ and MXY Structures

YOOH-, $Sr(OH)_2$ -, $PbCl_2$ -, and PbFCl-type structures. The derivation of MX_2 structures from the anti-NiAs-type is shown in Fig. 6. The (1120) projection of anti-NiAs in Fig. 6a is represented by the layer sequence MX_2 , M,

 MX_2 , M, ---. Removal of the M layers leads directly to the monoclinic YOOH-type structure (29) projected on (010) in Fig. 6b. The MX_2 layers parallel to (001) are like those observed in the LaF₃- and PuBr₃-type structures; MX_2 layers like those in UCl₃-type structures are parallel to (101). Although the direct relationship between the UCl₃- and YOOH-type structures is not shown in Fig. 1, it has been demonstrated in a previous report (6) that removal of X layers from the UCl_3 structure reduces the cation coordination from ninefold to sevenfold and that thermal decomposition of UCl₃-type lanthanide trihydroxides to form YOOH-type oxide hydroxides apparently proceeds by a topotactic process.

The YOOH structure provides a convenient reference for examination of MX_2 and other MXY structures. Grueninger and Baernighausen (30) have described the orthorhombic $Sr(OH)_2$ -type (*Pnma*) structure and observed that it is closely related to that of YOOH. A slight tilting of the triangular-shaped MX_2

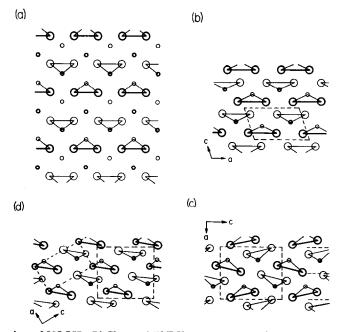


FIG. 6. The derivation of YOOH-, PbCl₂-, and PbFCl-type structures from Anti-NiAs. (a) The anti-NiAs structure projected on (1120). (b) The structure of monoclinic YOOH projected on (010). (c) The Structure of orthorhombic PbCl₂ projected on (010). (d) The structure of tetragonal PbFCl projected on (010). (The bimolecular tetragonal cell is shown at the left and a PbCl₂-type cell is shown at the right.)

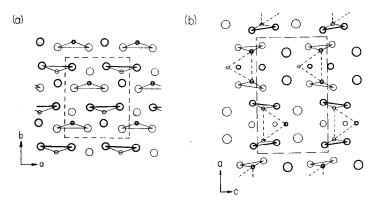


FIG. 7. Derivative and similar structures. (a) The structure of orthorhombic $BaCl_2 \cdot H_2O$ on (001). (Unattached circles indicate the oxygen positions of water molecules.) (b) The structure of orthorhombic $Y_3(OH)_3OCl_2$ projected on (010). (The largest circles in layers parallel to (001) represent chloride. The smallest circles in tetrahedral sites shown by dashed triangles represent oxide. Intermediate circles represent hydroxide.)

units from their orientations parallel to (100) in Fig. 6b increases the symmetry, but maintains the cation coordination number at seven. The $PbCl_2$ -type structure (31) projected on (010) in Fig. 6c also has Pnma symmetry, but the coordination number is increased to nine by a substantial tilting of the MX_2 units. Dashed lines in the right portion of Fig. 6c define the distorted MX_2 layers. Comparison of Figs. 6b and 6c also shows that the relative positions of MX_2 layers in adjacent cells of PbCl₂ are slightly displaced from those of YOOH. The tetragonal PbFCl-type structure (32) projected on (010) in Fig. 6d is also closely related to those of YOOH and PbCl₂. For comparison, the projection of a tetramolecular PbCl₂-type cell is indicated along with that of a bimolecular tetragonal cell. In YOOH, the oxide ions are in a slightly staggered layer about (001)(6); the hydroxides are in layers about (002). In PbFCl, the corresponding fluoride positions are exactly confined to (001) layers and the cation number is increased to eight with a ninth anion (C1) at 3.25 Å.

Derivatives of dihalide and related structures. Several of the previously described MX_2Y structures can be derived from MX_2 structures by anion accommodation processes. However, this approach is useful only for the BaCl₂· H₂O-type structure (33) which is projected on (001) in Fig. 7a. Cation and anion positions are identified by triangular-shaped MX_2

groups which form layers of the PuBr₃ (or LaF_3)-type. The lattice parameters and cation coordination geometry of BaCl₂·H₂O are similar to those of PuBr₃, but a careful comparison of Figs. 4b and 7a shows that adjacent MX_2 layers are different in the two structures. Although equivalent structures are obtained by displacement of alternate layers (3), the relationship to the YOOH structure in Fig 6b is simple. Addition of water molecules in the open channels between the MX_2 layers of YOOH leads directly to the nine-coordinate $BaCl_2 \cdot H_2O$ structure. The facile hydration of lanthanide dihalides to form crystalline monohydrates (34), which apparently exhibit variable water content (3), is entirely consistent with these structural correlations and the occurrence of a topotactic hydration reaction for PbCl₂-type dihalides.

Phase transitions of MX_2 and MXY phases. The feasibility of displacive phase transitions between YOOH-, $Sr(OH)_2$ -, $PbCl_2$ -, and PbFCl-type structures is clearly evident from their close structural relationships. The transition of YOOH-type phases to a highercoordinate structure is expected at high pressure. However, the potential for polymorphism of MX_2 phases is substantially more extensive because the $PbCl_2$ -type structure is also related to the CaF_2 -type structure by a process involving displacement of the MX_2 layers (35). Temperature- and pressureinduced transitions of this type are known (36) and may well include other structures which are derivatives of CaF₂ (5).

M₂X₃ Structures

The Nd_2Cl_3 -type structure. Derivation of the Nd₂Cl₃-type structure (37) from the anti-NiAs-type structure is indicated in Fig. 8. The anti-NiAs structure is represented by the layer sequence M_2X_3 , M, M_2X_3 , M, -- in Fig. 8a. Removal of the *M* layers produces the M_2X_3 composition in Fig. 8b. An ordered displacement of anions from their octahedral positions and into layers defined by the dashed lines is shown by the arrows in Fig. 8b. These displacements are accompanied by distortion of the residual octahedra and lead directly to the monoclinic Nd₂Cl₃-type structure projected on (010) in Fig. 8c. The strings of vacant edge-shared metal octahedra normal to the projection plane seem unusual, but the close relationship between the Nd_2Cl_3 and anti-NiAs structures demonstrates that these one-dimensional channels are fragments of the extended edge-shared octahedral arrays found in closest packed metals and other metalrich binary compounds (38).

Related structures. Simple derivatives of the Nd_2Cl_3 structure are not known, but a comparison of the $Y_3(OH)_5OCl_2$ structure (39) projected on (010) in Fig. 7b with that of Nd_2Cl_3 (Fig. 8c) shows that they are closely related. Both structures contain complex cationic layers which alternate with similar chloride-containing anion layers parallel to (001). In $Y_3(OH)_5OCl_2$, the cationic layers are composed of back-shared $[M_2X_4]$ columns which are intergrown with columns of OM_4 tetrahedra and OH (6). In Nd_2Cl_3 , the $[M_2X_4]$ columns are intergrown with columns of vacant metal octahedra.

Other MX Structures

Examination of the anti-NiAs structure shows that it is closely related to that of CsCl. In Fig. 9a, anti-NiAs is represented by the layer sequence MX, MX, MX, - - . The relative positions of adjacent layers differ by one-half unit along the projection axis. Displacement of alternate MX layers by one-

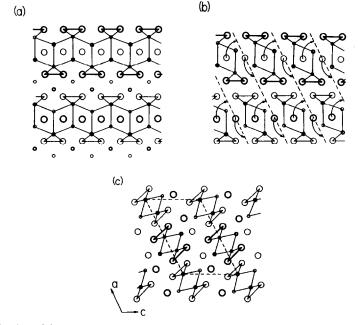


FIG. 8. The derivation of the Nd_2Cl_3 -type structure from anti-NiAs. (a) The projection of anti-NiAs on (1120). (b) An intermediate structural arrangement obtained by removal of cation layers from anti-NiAs. (c) The structure of monoclinic Nd_2Cl_3 projected on (010).

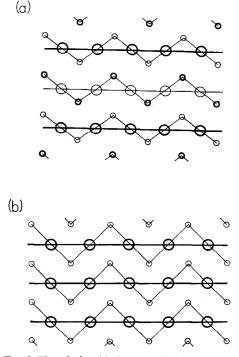


FIG. 9. The relationship between the CsCl- and anti-NiAs-type structures. (a) The anti-NiAs structure projected on (1120); (b) The structure of cubic CsCl projected on (100).

half brings the anions and cations into separate levels and produces the eight-coordinate CsCl-type structure projected on (100) in Fig. 9b. The existence of this relationship apparently precludes the crystallization of metal halides in either the normal- or anti-NiAs-type structures (40). Although thermally-induced phase transitions of CsCl-type phases involve structures with sixfold coordination, the NaCl-type polymorph is observed (41).

Conclusions

Examination of various $MX_{1.5}$, MX_2 , and MX_3 structures has shown that they are layered structures which may be derived from the anti-NiAs structure by removal of metal layers which are parallel to [001]. A predominant feature of MX_2 and MX_3 structures is the presence of MX_2 layers which are similar to those shown for anti-NiAs in Fig. 2. An analy-

sis of their origin shows that the triangular MX_2 columns normal to the projection plane are composed of an M column shared by two adjacent metal octahedra and the columns of X which occupy those octahedra. The PuBr₃- (or LaF₃-) type MX_2 layers, which may be anionic, neutral, or cationic, and the $[M_2X_4]$ units described previously (6) are tragments of octahedra found in the anti-NiAs structure. The MX_2 layers of UCl₃ and related structure types are composed of identical $[M_2X_4]$ units (6); the presence of back-shared $[M_2X_4]$ units in Nd₂Cl₃ has been described previously. The characteristically short crystallographic vectors and bilevel arrangements of atomic positions in these structures are inherent features of octahedra and their fragments and of their relationship to hexagonal closest packed metal structures.

Isolation of MX_2 layers in these structures may seem arbitrary, but substantial experimental and theoretical evidence indicates that they are particularly stable arrangements. Numerous examples of MX_2 layers are found in anion substitution phases (MX_2Y) of the lanthanides and actinides, and the phase equilibria and crystal growth habits of hydroxide anion phases are consistent with their existence (6). The relationship between CaF_{2} and PbCl₂-type structures (35) also depends on the existence of these layers. The apparent stability of MX_2 layers is best understood by examination of intralayer cation coordination, which is sixfold in both the UCl₃- and PuBr₃type layers. The presence of intimate sixfold coordination in essentially two dimensions permits the attainment of high coordination numbers in three dimensions. Packing of adjacent layers and, in some cases, distortion of the MX_2 layers gives cation coordination numbers of seven in YOOH, eight in PuBr₃ and Y(OH)₂Cl, nine in PbCl₂ and UCl₃, and eleven in LaF_3 . The extensive occurrence of MX_2 layers seems to reflect the stability and versatility of sixfold coordination in two dimensions.

An enhanced understanding of the crystal chemistry of lanthanide halides and related phases is obtained from the present correlations. Structural data (40), which are summarized for the lanthanide trihalides in Table I,

STRUCTURAL DATA FOR THE LANTHANIDE TRIHALIDES, MX_3						
Structure type	LaF3	YF₃	UCl₃	PuBr ₃	YCl ₃	BiI3
F	La-Pm	Sm–Lu				
Cl	_		La-Gd	Tb	Dy-Lu	
Br	_		La-Pr	Nd-Eu		Gd-Lu
Ι	-			La-Nd		Sm-Lu ^a
X^{-}/M^{3+} range ^b	1.28-1.39	1.41-1.60	1.63-1.93	1.96-2.17	1.99-2.13	2.08-2.55
Cation coordinate number	11	9	9	8	6	6

TABLE I

* EuI₃ is unknown.

^b Values are in part from (42) and include data for isostructural actinide compounds.

show two distinct categories, derivatives of hexagonal closest packed cation arrays and derivatives of hexagonal closest packed (Bil₃-(or FeCl₃-) type) or cubic closest packed (YCl₃- (or AlCl₃-) type) anion arrays. A previous examination of radius ratios values has demonstrated that derivatives of closest packed anion arrays have low (sixfold) cation coordination numbers and are stable at rX^{-1} rM^{3+} values greater than 2.0-2.2 (42). The radius ratio boundaries for the YCl₃- and Bil₃-type structures are rather diffuse and contrast with the well-defined limits for the derivatives of the closest packed metal arrays. A curious aspect of these data is that the closely related LaF₃- and PuBr₃-type structures (cf. Fig. 4) are at opposite extremes of the radius ratio range. The expected decrease in coordination number with increase in radius ratio is observed, but the number is held constant at nine for the YF₃- and UCl₃-type structures. These intermediate types apparently derive substantial stability from ninefold coordination which is achieved by structural distortion in YF₃ and by the ability of ions to pack in back-shared layers (6) in UCl₃.

The derivation of dihalide structures from either closest packed anion or cation arrays is also apparent. The situation is, however, less clearly defined because of the infrequent occurrence of lanthanide dihalides and because of the lack of structural information. Available data (5) show that CaF₂- and PbCl₂-type structures or derivatives of CaF_2 are observed at low X^{-}/M^{2+} ratios. The CdI₂-type structure, which is derived from closest packing of anions, is observed at higher X^{-}/M^{2+} ratios. These observations, the formation of anti-NiAs derivatives at $MX_{1.5}$ and MX, and the apparent absence of relationships between MX_4 structures and closest packed metal arrays are consistent with the radius ratio trends established by the trihalides.

The utility of structural correlations in the interpretation of phase equilibria has been demonstrated by the clarification of displacive and order-disorder phase transitions and by interpretation of topotactic ion accommodation processes. However, their importance in identifying coherent intergrowth and crystallographic shear mechanisms merits comment. The localized intergrowth of $[M_2X_4]$ units with OM_4 tetrahedra and M_6 octahedra has been described above, but the possibility of extended intergrowth of structures with common origins also must be recognized. Such intergrowth processes are expected if similar layers or other features exist in two phases with different compositions. They may well provide the structural mechanism for the formation of the homologous series compositions, $M_n X_{2n+1}$, of the intermediate halides. Derivation of the PbCl₂-type structure by shear of UCl_3 (43) and the coherent intergrowth of PbCl₂- and PuBr₃-type structures (3) have been described. A similar intergrowth mechanism has been proposed for the intermediate halides of the heavier lanthanides which have structures derived from closest packed anion arrays (44).

Application of the present structural correlations in elucidating the crystal chemistry of lanthanide halides and in stimulating experimental work is anticipated. Ion accommodation processes of layered materials and structural features of the intermediate halides are recognized as important areas for examination. However, the availability of new data and the recognition of additional relationships will obviously necessitate reexamination and expansion of these correlations.

References

- 1. D. BROWN, "Halides of the Lanthanides and Actinides," Wiley, New York (1968).
- 2. J. D. CORBETT, Rev. Chim. Mineral. 10, 239 (1973).
- 3. J. M. Haschke, Inorg. Chem. 15, 298 (1976).
- R. E. THOMA, in "Progress in Science and Technology of Rare Earths," (L. Eyring, Ed.), Vol. II, pp. 90–121, Pergamon Press, New York, (1966).
- 5. H. BAERNIGHAUSEN, P. H. BECK, AND H.-W. GRUENINGER, "Proceedings of the Ninth Rare Earth Research Conference," National Technical Information Service, CONF-711001, Vol. 1, p. 74 (1971).
- 6. J. M. HASCHKE, J. Solid State Chem. 14, 238 (1975).
- T. MOELLER, *in* "Comprehensive Inorganic Chemistry," (J. C. Bailar, Jr., H. J. Emeléus, R. Nyholm, and A. F. Trotman-Dickenson, Eds.), Vol. 4, pp. 1–101, Pergamon Press, Oxford (1973).
- J. NEUBUESER AND H. WONDRATSCHEK, "Maximal Subgroups and Minimal Supergroups of the Space Groups," private communication with H. Wondratschek, University of Karlsruhe, Karlsruhe, West Germany (1974).
- 9. J. NEUBUESER AND H. WONDRATSCHEK, Krist. Tech. 1, 529 (1966).
- S. ANDERSSON AND J. GALY, J. Solid State Chem.
 1, 576 (1970).
- 11. S. ANDERSSON AND B. G. HYDE, J. Solid State Chem. 9, 92 (1974).
- 12. I. Oftedal, Z. Phys. Chem. 5B, 272 (1929).
- 13. W. H. ZACHARIASEN, Acta Crystallogr. 2, 388 (1949).
- 14. K. SCHLYTER, Ark. Kemi 5, 73 (1953).
- 15. M. MANSMANN, Z. Kristallogr. Kristallgeometr. Kristallphys. Kristallchem. 122, 375 (1965).
- A. ZALKIN, D. H. TEMPLETON, AND T. E. HOPKINS, Inorg. Chem. 5, 1466 (1966).
- 17. W. H. ZACHARIASEN, Acta. Crystallogr. 1, 265 (1948).
- 18. A. ZALKIN and D. H. TEMPLETON, J. Amer. Chem. Soc. 75, 2453 (1953).

- 19. J. M. HASCHKE, L. R. WYLES, T. A. DELINE, AND D. R. PEACOR, *in* "Proceedings of the Eleventh Rare Earth Research Conferences," National Technical Information Service, CONF-74102-P2, p. 550 (1974).
- M. LUNDBERG AND A. J. SKARNULIS, private communication with M. Lundberg, Arizona State University, Tempe, Ariz.
- 21. G. DONNAY AND J. D. H. DONNAY, Amer. Mineral. 38, 932 (1953).
- 22. A. A. VORONKOV, N. G. SHUMYATSKAYA, AND YU. A. PYATEMKO, *Zh. Strukt. Khim.* 3, 691 (1962).
- 23. J. H. BURNS, Inorg. Chem. 4, 881 (1965).
- 24. B. P. SOBOLEV, D. A. MINEEV, AND P. V. PUSHUTIN, Dokl. Akad. Nauk. SSSR 150, 791 (1963).
- 25. R. E. THOMA AND G. D. BRUNTON, *Inorg. Chem.* 5, 1937 (1966).
- F. H. SPEDDING AND D. C. HENDERSON, J. Chem. Phys. 51, 2476 (1971); F. H. SPEDDING, D. J. BEAUDRY, D. C. HENDERSON, AND J. MOORMAN, J. Chem. Phys. 60, 1978 (1974).
- 27. O. GREIS AND T. PETZEL, Z. Anorg. Allgem. Chem. 403, 1 (1974).
- B. P. SOBOLEV AND P. P. FEDEROV, Kristallografiya 18, 624 (1973).
- 29. A. N. CHRISTENSEN, Acta Chem. Scand. 19, 1391 (1965).
- 30. H. W. GRUENINGER AND H. BAERNIGHAUSEN, Z. Anorg. Allgem. Chem. 368, 62 (1969).
- 31. H. BAERNIGHAUSEN, Rev. Chim. Mineral. 10, 77 (1973)
- 32. W. NIEUWENKAMP AND J. M. BIJVOET, Z. Kristallogr. 84, 469 (1932).
- 33. B. K. VAJNSTEJN AND Z. G. PINSKER, Zh. Fiz. Khim. 24, 432 (1951).
- 34. J. M. HASCHKE AND H. A. EICK, J. Inorg. Nucl. Chem. 32, 2153 (1970).
- 35. J. M. HASCHKE, High Temp. Sci. 7, 152 (1975).
- 36. K.-F. SEIFERT, Fortschr. Mineral. 45, 214 (1968).
- D. A. LOKKEN AND J. D. CORBETT, *Inorg. Chem.* 12, 566 (1973).
- A. L. BOWMAN, Nat. Bur. Stds. (U.S.) Spec. Publ. No. 364, p. 561 (1972).
- 39. R. F. KLEVTSOVA, L. P. KOZEEVA, AND P. V. KLEVTSOV, Izv. Akad. Nauk. SSSR, Neorgan. Materialy 3, 1430 (1967); Inorg. Mater. 3, 1247 (1967).
- 40. A. F. WELLS, "Structural Inorganic Chemistry," 4th ed., Oxford Univ. Press, London (1975).
- 41. C. D. WEST, Z. Kristallogr. A 88, 941 (1934).
- 42. D. BROWN, S. FLETCHER, AND D. G. HOLAH, J. Chem. Soc. A 1968, 1889 (1968).
- 43. B. G. Hyde, A. N. Bagshaw, S. Andersson, and M. O'Keeffe, Ann. Rev. Mater. Sci. 4, 43 (1974).
- P. E. CARO, Nat. Bur. Stds. (U.S.) Spec. Publ. 364, p. 367 (1972).