First generation college student's perceived support and depressive affect: Examining the similarities and differences by parental education status

Nathanael Boorsma, PhD Angela Ebreo, PhD Phillip Bowman, and Michele Rudolph MS Center for Study of Higher and Postsecondary Education, University of Michigan, Ann Arbor, Michigan

Existing research on first generation college students (FGCS) documents the unique academic and psychological challenges they face. Current literature demonstrates that perceived social support is an important predictor of student adjustment, including depressive affect. Students' perceptions of support and its relationship to depressive affect among first and second generation college students (SGCS) were studied by conducting a secondary data analysis. A third intermediate generation student group (e.g. parents with some college) was also examined. Participants were applicants to the CIC Summer Research Opportunity Program (SROP). Firstly, similarities and differences in perceptions of five dimensions of support received from different sources (e.g., faculty, family, and friends) were explored. Secondly, the relationships between support and depressive affect were analyzed. Thirdly, I examined whether students whose parents have had some college experience should be considered separately from the conceptualization of first and second generation college students in the analyses. Some researchers have included students in the some college group with FGCS, while others have included those students with SGCS. Findings from MANOVA's indicate that only perceptions of advice/guidance support from family differed across groups, with FGCS' perceiving less support than SGCS. Correlational analyses showed that, overall, the five dimensions of support were negatively related to depressive affect. Further examination, however, of the correlations within each student group shows that perceived support and depressive affect are unrelated for FGCS. Suggestions for future research and implications of the findings for policy and practice are discussed.



First generation college students' perceived support and depressive affect: Examining the similarities and differences by parental education status



Nathanael Boorsma, Angela Ebreo, Ph.D, Phillip Bowman, Ph.D, and Michele Randolph, M.S.

Center for Study of Higher and Postsecondary Education

University of Michigan

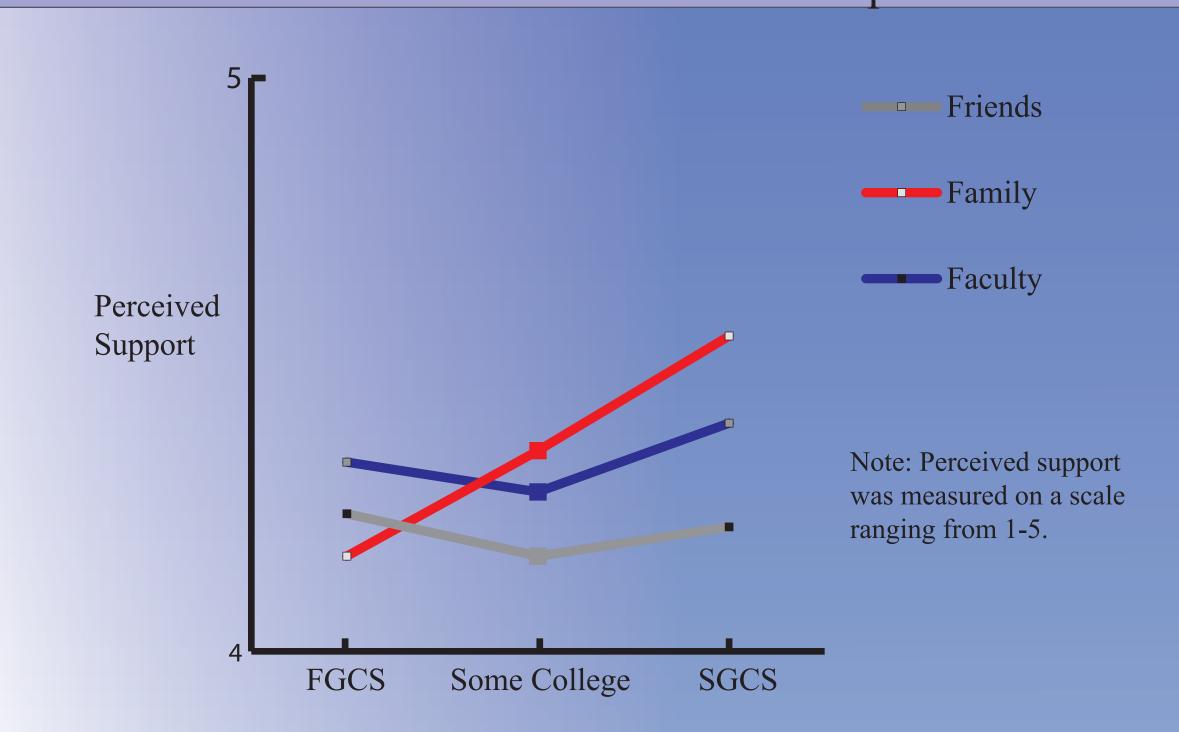
Abstract

- This study examines perceptions of social support for undergraduate students whose parents' educational levels vary. In addition, the study examines the relationship between social support and student adjustment. Lastly, the study examines an alternative categorization of students by parental education status.
- The sample includes 259 students who applied to the CIC Summer Research Opportunities Program (SROP) and similar research programs.
- My study addresses these questions related to parental education status:
 - 1. Do perceptions of support differ between the parental education groups?
 - 2. Are dimensions of perceived support related to student adjustment?
 - 3. Should "some college" be considered its own distinct category?
- Findings from MANOVA's indicate that only perceptions of advice/guidance support differed across groups.
- Overall, the five dimensions of support were negatively related to depressive affect.
- Suggestions for future research and implications for policy and practice are discussed.

Introduction

- First generation students are an increasing population on college campuses for various reasons including increased opportunities, financial aid, government mandates to diversify universities.
- First generation college students (FGCS) face greater challenges in addition to the typical stressors of college. Evidence has shown that FGCS often lack knowledge regarding higher education expectations and plans. In addition, they also are more likely to suffer from depressive symptoms and perceive a smaller support network in college.
- FGCS' parents are not able to offer first-hand college support regarding college expectations and planning that SGCS' parents are able to provide.
- Perceptions of support has been shown to be a strong predictor of life satisfaction and decreased negative affect.
- There is some disagreement regarding the categorization of parental education groups. Students whose parents have some college experience (less than a Bachelor's degree) are often placed into either the first generation or second generation category, but not often are they considered as a seperate group.

Figure 1: Differences in Perceived Advice/Guidance Between Parental Education Groups



Method

- Data originated from the first wave of a longitudinal survey study. There were 259 participants in total (FGCS n=51, "some college" n=58, SGCS n=150)
- Students answered questions regarding their parents' educational status. The scale was as follows: 1=1-8 years, 2=9-11 years, 3=High school graduate, 4=Some college, 5=Four year degree (e.g., BA, BS), 6=Master's degree (e.g., MA, MS), 7=Doctoral degree (e.g., PhD, MD), and 8=Not sure.
- FGCS were defined as sudents whose parents' had no previous college experience. SGCS were defined as students whose parents' had a Bachelor's degree or more. The final category of students refered to as "some college" indicates students whose parents' had some college college experience but did not attain a Bachelor's degree.
- MANOVA's were conducted to determine if perceived support differed across the 3 student groups.
- Correlational analyses were executed to determine if perceived support was related to depressive affect.

Figure 2: Type of Community Lived in during K-12

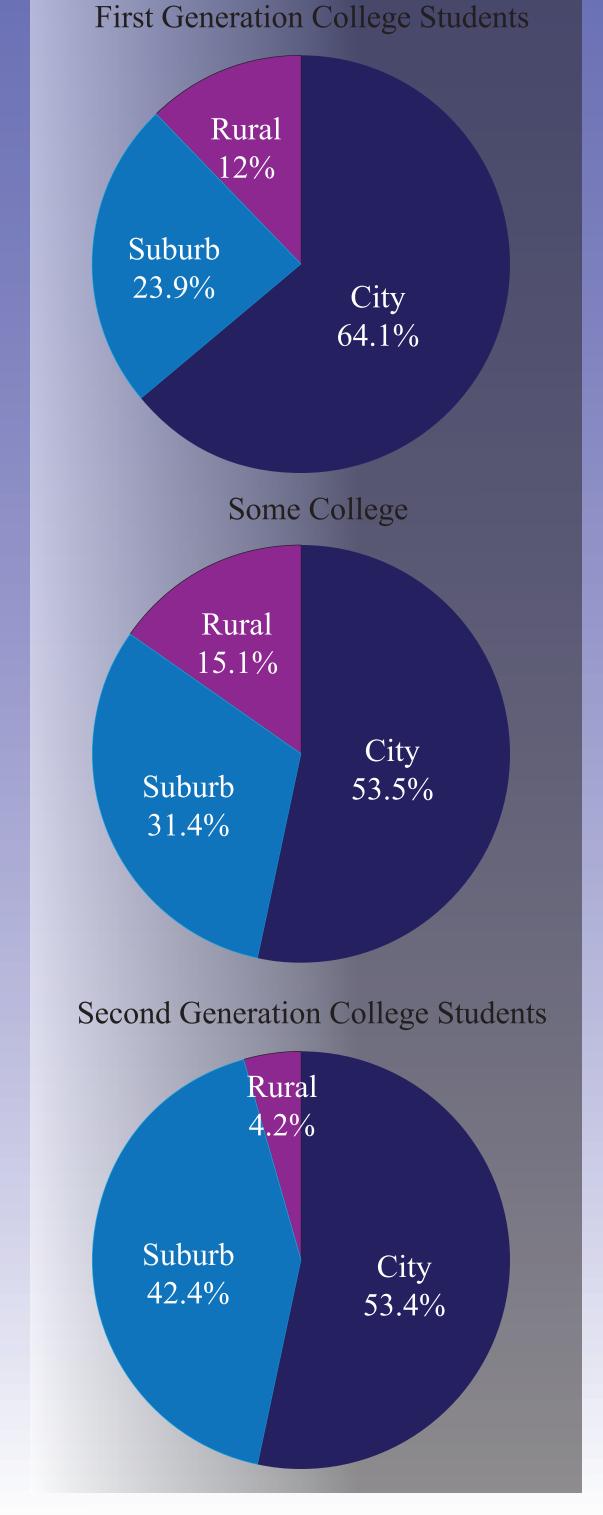
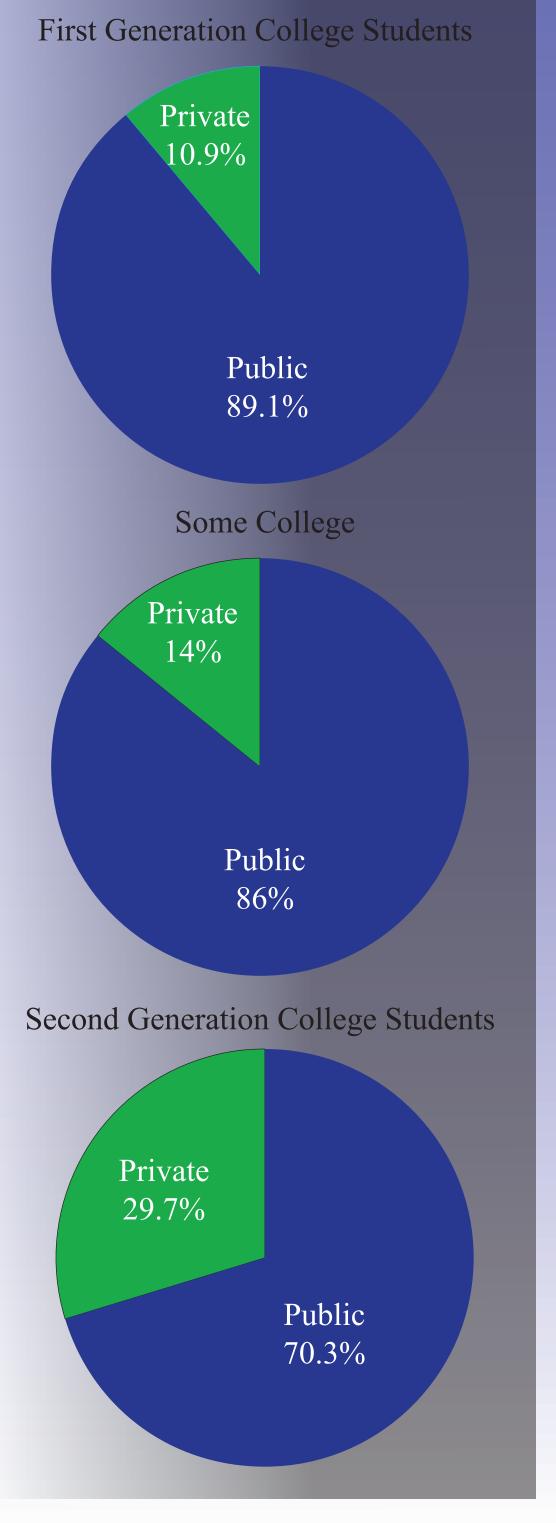


Figure 3: Type of High School Attended



Measures

- The modified SS-B (social support behaviors) scale assesses support from three sources (i.e. faculty, family, friends). It also measures support on five dimensions (i.e. emotional, socializing, practical, financial, advice/guidance). Higher scores indicate greater levels of perceived support.
- The modified CES-D (Center for Epidemiological Depression Studies) scale assesses depressive affect in nonclinical populations. Higher scores indicate higher degrees of depressive affect.
- Additional questions assessed student's background characteristics.

Table 1.	Correlations between sources of support and depressive affect					
Sources	FGCS	Some college	SGCS	All groups		
Faculty	257	285*	023	415*		
Family	.030	323*	293**	215**		
Friends	030	314**	193*	203**		
* p < .05						
** p < .01						

Correlations between sources of support and depressive affect by first generation status

Items	FGCS	Some college	SGCS	All Groups
Emotional support				
a. Faculty	232	284*	.057	095
b. Family	.023	208*	277**	210**
c. Friends	043	171	200*	181**
Socializing support				
a. Faculty	209	251	054	133*
b. Family	.009	254	232**	181**
c. Friends	.005	139	190*	154*
Practical assistance				
a. Faculty	256	197	076	152*
b. Family	.058	183	190*	137*
c. Friends	008	277*	212**	198**
Financial assistance				
a. Faculty	108	344**	.032	092
b. Family	.042	295**	261**	199**
c. Friends	017	327*	110	152*
Advice/Guidance				
a. Faculty	348*	164	077	169**
b. Family	.020	399**	247**	218**
c. Friends	050	339**	173*	196**
* p < .05				

** p < .01

Conclusion

This study examined FGCS, some college, and SGCS' perceptions of different dimensions of support from different sources. It then explored the relationship between perceptions of support and depressive affect. Our findings suggest future research questions that can attempt to further explain what different student groups perceive to be important for adjustment. Additional research can investigate why perceptions of support do not differ between these 3 groups of students, as well as why perceived support is unrelated to depressive affect for FGCS. The findings have practical implications for programs, services, and faculty members on how to better serve and understand this population of students. Hopefully, this research will be a welcomed addition to the current FGCS literature seeking to diminish the presence of depression on college campuses.

Acknowledgements

I would like to acknowledge Dr. Bowman, Dr. Ebreo, and Michele Randolph for their support and guidance throughout this study. Thank you for giving me the opportunity to work alongside a dedicated and passionate team of researchers such as yourselves. I would also like to thank everyone involved with CCSFP for creating such an incredible research experience. The learning experiences from this ten week fellowship have had a profound and positive impact on me The project described was supported by Award Number R01GM088750 from the National Institute of General Medical Sciences. The content is solely the responsibility of the authors and does not necessarily represent the official view of the National Institute of General Medical Sciences or the National Institutes of Health.

Support dimensions	FGCS	Some college	SGCS	F	P
Emotional support				2.23 _a	$.040_{a}$
a. Faculty	3.53	3.48	3.36	.90	.41
b. Family	4.37	4.45	4.65	3.87	.022
c. Friends	4.58	4.65	4.67	.55	.58
Socializing				2.37_{a}	$.029_{a}$
a. Faculty	3.14	2.97	2.90	1.82	.16
b. Family	4.33	4.43	4.60	3.07	.05
c. Friends	4.60	4.69	4.70	.86	.42
Practical assistance				1.37 _a	NS
a. Faculty	3.06	2.92	2.86	1.21	.30
b. Family	4.54	4.60	4.72	2.06	.13
c. Friends	4.37	4.40	4.39	.02	.98
Financial assistance				3.33_{a}	$.003_{a}*$
a. Faculty	2.11	1.86	1.73	4.10	.02
b. Family	4.29	4.29	4.55	3.48	.03
c. Friends	3.60	3.53	3.45	.47	.63
Advice/Guidance				2.65_{a}	.015 _a *
a. Faculty	4.24	4.17	4.22	.13	.875
b. Family	4.17	4.35	4.55	5.77	.004
c. Friends	4.33	4.28	4.40	.77	.47

A=multivariate F Test

^{*} p < .05 ** p < .01