The Judicial Common Space¹

Lee Epstein^{*} Northwestern University

Andrew D. Martin** Washington University

Jeffrey A. Segal*** Stony Brook University

Chad Westerland**** University of Arizona

To say that positive political theory (PPT) scholarship on the hierarchy of justice is theory rich and data poor is to make a rather uncontroversial claim. For over a decade now, scholars have offered intriguing theoretical accounts aimed at understanding why lower courts defy (comply with) higher courts. But only rarely do they subject the accounts to rigorous empirical interrogation. The chief obstacle, it seems, is the lack of a *reliable* and *valid* measurement strategy for placing judges of lower courts and justices of higher courts in the same policy space. Without such a strategy, we can systematically test few, if any, hypotheses flowing from PPT models of the judicial hierarchy. With such an approach not only can we investigate the implications of these models, we can assess many others flowing from the larger PPT program on judging, as well. It is to

The Journal of Law, Economics, & Organization doi:10.1093/jleo/ewm024

© The Author 2007. Published by Oxford University Press on behalf of Yale University. All rights reserved. For permissions, please email: journals.permissions@oxfordjournals.org

^{1.} We intentionally adopt our title from Keith Poole's work on the NOMINATE Common Space measures (Poole 1998).

^{*}Beatrice Kuhn Professor of Law and Professor of Political Science, Northwestern University. Email: lee-epstein@ northwestern.edu.

^{**}Professor of Law and Political Science, Washington University, St. Louis.

^{***}Chair and Distinguished Professor of Political Science, Stony Brook University.

^{****}Assistant Professor of Political Science, University of Arizona.

This is a revised version of papers we presented at the Law and Positive Political Theory Conference, Northwestern University School of Law, Chicago, IL, 2005, and at the annual meeting the Law and Society Association, Las Vegas, NV, 2005. We are grateful to Tracey E. George, Nancy Scherer, Pablo Spiller, Emerson Tiller, and the anonymous referees for their comments. We also owe thanks to Charles M. Cameron and Scott Comparato for supplying valuable insights; to the National Science Foundation for supporting our research on the hierarchy of justice and ideal point estimation; and to Micheal Giles for making available his data on appellate judges. On the project's Web site (http://epstein.law. northwestern.edu/research/JCS.html) is a full replication archive, including databases housing the JCS scores, as well as the documentation necessary to reproduce our results.

the challenge of scaling judges and justices (as well as legislatures and executives) that we turn in this article. We begin by explicating our measurement strategy, and then by explaining its advantages over previous efforts. Next we explore the results of our approach and provide a descriptive look at data it yields: a "Judicial Common Space" (JCS) score for all justices and judges appointed since 1953. The last section offers three applications designed to shore up the suitability and adaptability of the JCS for a range of positive projects on the courts.

1. Introduction

The US Supreme Court's decision in *Roper v. Simmons* (2005), which invalidated the death penalty for defendants under the age of 18, already has elicited unusually searching commentary. Some analysts have taken *Roper* as yet another indication of the Court's growing wariness of the death penalty; others have focused on the escalating battle between the majority and Justice Scalia over the use of "international opinion" to adjudicate questions of American Constitutional Law; and still a third group has drawn attention to the Court's willingness to overturn its relatively recent decision in *Stanford v. Kentucky* (1989) to hold for Christopher Simmons (see, e.g., Babbin 2005; Banner 2005; Greenhouse 2005).

What has received virtually no attention, somewhat surprisingly, is that the justices were not the first to overturn *Stanford*: the Missouri Supreme Court set aside Simmons's death sentence on the ground that "a national consensus has developed against the execution of juvenile offenders . . . since *Stanford*." But only Justices O'Connor and Scalia, writing in dissent, seemed to notice that a state court had directly defied precedent established by the top of the judicial hierarchy, the Supreme Court of the United States. "To add insult to injury," Scalia wrote, "the Court affirms the Missouri Supreme Court without even admonishing that court for its flagrant disregard of our precedent in *Stanford*. Until today, we have always held that 'it is this Court's prerogative alone to overrule one of its precedents.' . . . Today, however, the Court silently approves a state-court decision that blatantly rejected controlling precedent."

Scalia, of course, could have said much the same of the Fourth Circuit's decision in *United States v. Dickerson* (1999),² and the Fifth's in *Hopwood v. Texas* $(1996)^3$ —not to mention any number of subtler forms of lower

^{2.} In *Dickerson*, the circuit court held that states under its supervision need not follow *Miranda v. Arizona* (1966).

^{3.} In *Bakke v. California* (1978), the US Supreme Court ruled that, under certain circumstances, universities may take race and other factors into account when they make admissions decisions. But in *Hopwood* (1996:963), the Fifth Circuit held "that the University of Texas School of Law may not use race as a factor in deciding which applicants to admit in order to achieve a diverse student body, to combat the perceived effects of a hostile environment at the law school, to alleviate the law schools poor reputation in the minority community, or to eliminate any present effects of past discrimination by actors other than the law school."

court deviation from precedents set by a higher court (e.g., distinguishing, limiting, or avoiding precedents). Indeed, as one observer noted well over half a century ago, "[Many] precedents have been rejected through the stratagem of distinguishment; others have been the subject of conscious judicial oversight. As a consequence, judicial discretion among 'inferior' judges is not so confined and limited as legal theorists would have it" (Comment 1941, 1448–9).

This observation raises a question that, depending on one's perspective, may be posed two different ways: *Why do lower courts defy higher courts*, or, given the minute percentage of lower court cases that are heard and reversed (these days, under 1%), *why do lower courts comply with higher courts?*

No shortage of scholarly responses exists but strategic models following from agency theory are particularly prominent in the contemporary literature. In general, these accounts assume heterogeneous policy preferences among judges and examine the incentives and opportunities created by various institutional features of the modern judicial hierarchy. But the specifics of the models vary, as do (at least some of) their empirical implications. One class emphasizes litigant policing by affected parties and suggests that lower courts will be more likely to deviate from Supreme Court precedent when the trial court judge and the appellate court panel share similar ideological dispositions (thereby enabling them implicitly to collude against a litigant and thus to keep information from the Supreme Court) (see generally, McCubbins and Schwartz 1984; Lupia and McCubbins 1994). A second set stresses strategic auditing by the Supreme Court in settings of "adverse selection," and anticipates a higher likelihood of disobedience when ideological diversity on the lower court panel is low (thereby decreasing the likelihood of dissent and thus of an audit) (see, e.g., Cross and Tiller 1998; Cameron et al. 2000). Yet a third class highlights implicit tournaments to avoid review among lower court judges in a setting of "moral hazard" (see, e.g., Cameron 1993; McNollgast 1994). Among the many implications of this approach is that the odds of deviation increase as the ideological distance grows between the population of judges on the appellate courts and the Supreme Court.

Other specific hypotheses from principal-agent accounts are easy enough to derive. What may be more challenging, if past efforts are any indication, is empirically assessing them. The chief obstacle, it seems, is the lack of a *reliable* and *valid* measurement strategy for placing judges of lower courts and justices of higher courts in the same policy space. Without such a strategy, we can systematically test few, if any, hypotheses flowing from agency accounts. With such an approach not only can we investigate the implications of these models, we can assess many others flowing from the general positive political theory (PPT) program on judging, as well. So, for example, assuming that legislatures and executives too can be placed in the same space, we can consider the extent to which the separation-of-powers (SoP) system constrains lower courts—an understudied subject but nonetheless one of considerable interest to scholars working in the field (e.g., Revesz 2001).

It is to the challenge of scaling judges and justices (as well as legislatures and executives) that we turn in this article. We begin by explicating our measurement strategy, and then by explaining its advantages over previous efforts. Next we explore the results of our approach, and provide a descriptive look at data it yields: a "Judicial Common Space" (JCS) score for all justices and judges serving between 1953 and 2000. The last section offers three contemporary applications—all of which, we hope, shore up the suitability and adaptability of the JCS for the PPT project.

2. Measurement Strategy

The goal of our measurement strategy is to place Supreme Court justices and Court of Appeals judges into a policy space that we call the JCS.⁴ Any measurement strategy that meets this goal should have a number of properties. The measures should be reliable and valid, they should not be issue or time dependent (e.g., they should be amenable to backdating and updating with the availability of new data), and, ideally, they should be comparable to measures developed for members of Congress and the President. The measurement strategy we outline below meets these desirata.

The starting point for our approach is the NOMINATE Common Space scores (Poole and Rosenthal 1997; Poole 1998) that are the result of a scaling algorithm that takes a set of issue scales (in this case, a set of measures for Representatives, Senators, and Presidents) fit term by term. Using legislators who have served in both chambers, Presidents who have served in the legislature, and stated presidential vote intentions, the algorithm provides an ideal point for all Representatives, Senators, and Presidents in a two-dimensional Downsian issue space (Downs 1957). We use only the predominant first dimension for our analysis (available for the 75th [1937] through the 108th [2004] Congress) (Poole 2005).⁵

Developed by Giles et al. (2001, 2002), the state-of-the-art measure for the preferences of US Court of Appeals judges (and, for that matter, federal district court judges) too relies on the Common Space scores but exploits the norm of senatorial courtesy. If a judge is appointed from a state where the President and at least one home-state Senator are of the same party, the nominee is assigned the NOMINATE Common Space score of the home-state Senator (or the average of the home-state Senators if both members of the delegation are from the President's party). If neither home-state Senator is of the President's party, the nominee receives the NOMINATE Common Space score of the appointing President.

For our purposes, the approach of Giles et al. has several key advantages. For one, its developers already have demonstrated that their measure exhibits face, convergent, and construct validity and outperforms other common

^{4.} Our strategy hinges crucially on Poole's (1998) NOMINATE Common Space measures, and we have adopted this name to recognize the profound contribution of his measures to the study of American political institutions.

Supporting this choice are statistical analyses indicating that a single liberal-conservative dimension structures judicial preferences (see Grofman and Brazill 2002; Martin and Quinn 2002).

measures, such as the party of the appointing President or the ideology of the state from which the judge is selected (Giles et al. 2002). Second, the strategy of Giles et al. locates all sitting circuit court judges in the Common Space.

Which leaves us with only one challenge: locating Supreme Court justices in the same space. To meet it, we rely on a vote-based measure of Supreme Court ideology developed by Martin and Quinn (2002).⁶ These "Martin-Quinn" scores, which are available for all justices in all terms from 1937 to 2003 (Martin and Quinn 2005a), are derived from voting patterns on the Supreme Court, and allow justices' ideal points to change over time. They are dynamic in that each justice has an ideal point in each term served.⁷

Because we can calculate the median on the Court for each term from the Martin-Quinn scores (see Martin et al. 2005), they may seem ideal for our purposes—but a problem of no small consequence emerges: the Martin-Quinn measures are not directly comparable to the NOMINATE Common Space scores. The Common Spaces scores are bounded below by -1 and above by 1, whereas the Martin-Quinn scores are theoretically unbounded (currently, they range from about -6 [Justice Douglas] to 4 [Justice Thomas]). What is more, and as we explain in the Appendix, an insufficient number of "bridging observations" exists to place circuit court judges and Supreme Court justices on the same scale. The solution thus must lie in choosing a reasonable transformation from the Martin-Quinn space to the Common Space.

To make this choice, we turn to work by Sala and Spriggs (2004) whose theoretical tack to transforming Martin-Quinn space into Common Space hinged on an important article by Moraski and Shipan (1999). In seeking to model the nomination game played between the President and the Senate when faced with a vacancy on the Supreme Court, Moraski and Shipan (1999) classified all nominations as "unconstrained" (the President can make a nomination at his ideal point), "semiconstrained" (the President can move the Court median closer to his ideal), or "fully constrained" (the President cannot affect the ideological composition of the Court). Sala and Spriggs (2004) creatively used data from the unconstrained nominations to validate their transformation between the Martin-Quinn and the NOMINATE scores.

Our approach also relies on the unconstrained confirmed nominees to the Supreme Court to *estimate* the transformation between the Martin-Quinn space and the Common Space but we invoke a different transformation (as well as a distinct validation strategy).⁸ What results from this procedure is a score for

^{6.} Another possibility would be to map the Segal-Cover (Segal and Cover 1989) scores to the NOMINATE Common Space. For advantages of the "M-Q" scores over Segal-Cover's, as well as other approaches, see Martin and Quinn (2002) and Martin et al. (2005).

^{7.} Owing to modeling approach taken by Martin and Quinn (2002), their scores also are comparable over time. As such, the mapping estimated below appropriately projects the scores for all justices in all terms into the JCS.

^{8.} Sala and Spriggs (2004, 206–7) linearly transform the average Martin-Quinn scores for each justice to range from -1 to 1, and then compare the resultant scores to those for unconstrained presidential nominations. They demonstrate the robustness of their transformation by varying the mean and variance of the transformed scores.

each term for each justice (and measures for the Court as a whole, such as its median member) who resides in the JCS.⁹

In the next section, we present the details of this estimation exercise, as well as several validations of the transformation; and in the Appendix, we compare our measurement strategy against others. For now, though, it is important to understand the assumptions underlying our approach. First, it requires that the vote-based NOMINATE Common Space scores and the Martin-Quinn scores are reasonable measures of actors' sincere preferences. Although scholars have provided evidence of sophisticated voting in these institutions (see, e.g., Spiller and Gely 1992; Calvert and Fenno 1994; Epstein and Knight 1998; Martin 2001), owing to the large data sets and the overtime nature of the scores, we suspect that the effect of insincere behavior is small. Second, in light of the (solid) case that Giles et al. (2002) make for their inferential measurement strategy, we accept that it is valid.¹⁰ Third, we must assume that the predominant issue dimension across all three institutions taps the same substantive issues. It might be the case, for example, that actors perceive their roles quite differently when placed in different institutional settings, thereby rendering their issue preferences incomparable. If this criticism is to be believed, it damns not only this empirical exercise but also any theoretical work that relies on spatial models. Since it is precisely these models that we wish to assess empirically, we think it sensible to proceed with an empirical approach consistent with those very models. Finally, we must believe that the transformation from the Martin-Quinn space to the NOMINATE Common Space is

^{9.} We restrict the domain of this study to calendar years 1953–2000, although the approach can be backdated and updated using additional data. So, for example, we updated the measures of Giles et al. (2001) using the most recent NOMINATE Common Space scores (Poole 2005).

More generally, we have made available (on our Web site) the following JCS-related databases:

^{1.} For each calendar year 1953–2000, House, Senate, Supreme Court, and Appeals Court (for each circuit) medians.

For all Appeals Court judges in years 1953–2000, updated the scores of Giles et al. (2001); that is, JCS scores.

For all Supreme Court justices in all terms 1952–1999 (calendar year 1953–2000), JCS scores (transformed Martin-Quinn scores).

Poole (2005) provides NOMINATE Common Space scores (i.e., the location of all members of the House, Senators, and Presidents) on his Web site.

^{10.} Scherer (2005) argues that in the 1960s, Presidents Kennedy and Johnson moved away from senatorial courtesy to prevent Southern Democrats from naming segregationists to the bench. Hence, on her account, the ideology of judges appointed during this period (and perhaps thereafter) is closer to the appointing President than to home-state Senators. On the other hand, in e-mail correspondence with us (10 May 2005), Scherer suggests that even if "senators do not choose appellate judges anymore" the approach of Giles et al. may be plausible because it captures "the ideology of the pool of elites in a particular state from which the President selects his appellate judges." For this reason, and those offered by Giles and his colleagues, we rely on the approach of Giles et al. to place judges and justices in the same space. Analysts wishing to make a different choice—that is, assign appellate court judges the score of the appointing President rather than the score of Giles et al.—can obtain the requisite presidential scores from Table 2 or our Web site.

Table 1. Ordinary Least Squares Estimates for Supreme Court Transformation Model in
Equation (1). $R^2 = 0.54$, SE of the estimate = 0.582, $n = 15$. Raw Martin-Quinn Scores are
from Martin and Quinn (2005a)

	Estimate	SE	<i>p</i> value
Intercept	-0.1736	0.1722	0.3319
M-Q score	0.4610	0.1179	0.0018

fundamentally correct. In some ways this is a matter of faith but, as we explain below, it is a matter that we have tried to validate in several different ways.

3. Estimating the JCS

Placing Supreme Court justices in the JCS requires us, for the reasons we suggest above, to transform the Martin-Quinn scores. The data we use are the unconstrained (Moraski and Shipan 1999) confirmed nominees to the Supreme Court (n = 15), in addition to the Common Space score for the President (CS_i) and the Martin-Quinn score for the justice in her (his) first year of service (MQ_i). A linear transformation will not suffice, recall, because the Martin-Quinn scores are unbounded (though empirically run from -6 to 4), whereas the NOMINATE Common Space scores are bounded below at -1 and above at 1. It is thus necessary to estimate a nonlinear transformation between these two variables. We use a rescaled tangent transformation on CS_i and fit the following model using ordinary least squares:

$$\tan\left(\frac{\pi}{2}CS_i\right) = \beta_0 + \beta_1 MQ_i + \varepsilon_i, \ \varepsilon_i \sim N(0, \sigma^2).$$
(1)

The ensuing arctangent prediction equation has the advantage (over a linear predictor) of asymptotes at -1 and 1. It is also strictly monotonic and symmetric. (Table 1 contains estimates of the parameters of equation (1); Figure 1 graphically depicts the model fit.)

In order to map Martin-Quinn scores into the JCS, we must solve equation (1) for CS_i . The resultant prediction equation, which we refer to as the "arc-tangent predictor," is

$$CS = \frac{2}{\pi} \arctan(\hat{\beta}_0 + \hat{\beta}_1 MQ) = \frac{2}{\pi} \arctan(-0.1736 + 0.461 MQ).$$
(2)

In comparing the linear and arctangent predictors, as we do in Figure 1, it is clear that both behave quite similarly in the middle of the Martin-Quinn space. But, as it turns out, for extreme justices the linear predictor inappropriately places them outside the -1 to 1 interval. Substantively speaking, this suggests that the linear predictor, although suitable for moderate justices, is not so for those at the ends of the left-right scale.

Figure 1, although informative, reveals little about the face validity of our transformation. To explore that matter, we first compare the distribution of ideal points for members of Congress, judges on the federal circuits, and

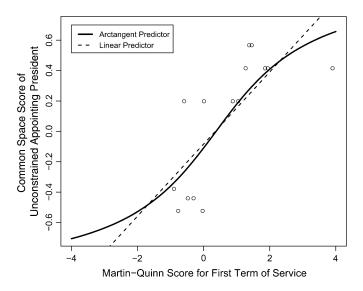


Figure 1. Scatter plot of the Common Space score of an unconstrained appointing President on the Martin-Quinn score for the justice's first term of service, with arctangent and linear predictors. Common Space scores are from Poole (2005). Raw Martin-Quinn scores are from Martin and Quinn (2005a).

justices on the Supreme Court. We plot these empirical densities in Figure 2. Of interest here is the distribution for Supreme Court justices, which, in the transformed Space, looks plausible enough: two modes emerge, one slightly to the left and the other slightly to the right. The very extreme members (Justices Douglas and Marshall on the left, Justices Scalia and Thomas on the right) receive scores near the endpoints of the Common Space. Of note too is the bimodal distribution of ideal points for the Courts of Appeals.

If the arctangent predictor is reasonable, it also should hold that the measures are related across institutions. Since 12 Supreme Court justices confirmed between 1953 and 2000 also served on a circuit court, we can compare their (Giles et al. 2001) Court of Appeals score with their first-term-transformed Martin-Quinn score. Should the measures be comparable, they ought line up on a 45° line.

In Figure 3, we explore this criterion by plotting the scores. Notice, first, that they correlate quite highly ($\hat{\rho} = 0.75$), and fall close to the 45° line. This implies a good model fit. In addition, because half of the points fall above the 45° line and half below, Figure 3 evinces no directional biases in the transformation (i.e., the transformation does not disproportionally predict overly liberal or conservative behavior). What this suggests, in turn, is that the final piece of the JCS—the arctangent predictor in equation (2)—is sensible.

3.1 The Judicial Branch

With the JCS in hand, we can now present comparable measures for the Courts of Appeals and the Supreme Court. In Figure 4, we plot the year-by-year

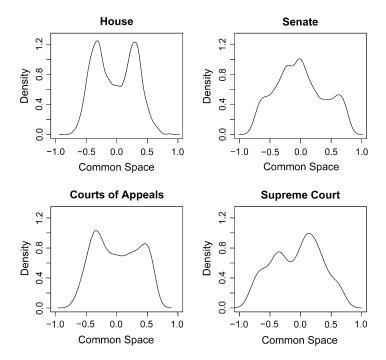


Figure 2. Kernel density plots for all actors in the House, Senate, Courts of Appeals, and Supreme Court, 1953–2000. House and Senate scores are from Poole (2005).

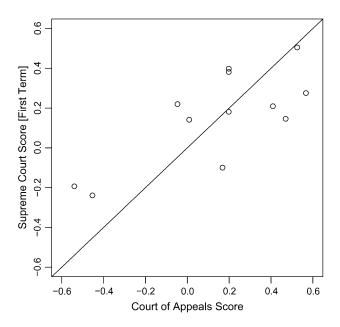


Figure 3. Comparison of Courts of Appeals scores with first-term Supreme Court scores for judges elevated to the Supreme Court.

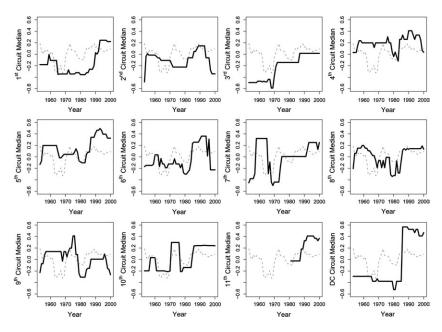


Figure 4. Medians in each Court of Appeals, 1953–2000. The light gray line in each cell is the Supreme Court median.

median for 11 numbered circuits and the D.C. Court of Appeals. We also locate the median of the Supreme Court as a point of reference.

Momentarily, we provide several illustrations of how scholars might deploy these scores for a range of positive research projects. For now, let us simply point out that the JCS appears to square with our impressions of the circuits. So, for example, today's most liberal are the Second and the Ninth, whereas the Fourth and Fifth are among the most conservative. Notice too and just as we might expect, the rightward swing during the Reagan years, followed by a shift to the left in the 1990s when Clinton added 61 appellate court judges (though, as we explore in Section 4, the effect of the Clinton regime was stronger in some circuits than others).

The ideological composition of the entire circuit, as we depict it in Figure 4, is of importance in many contexts but so too is the composition of an individual panel. If scholars are interested in modeling venue shopping or the decision over whether to appeal a district court's decision, the distribution of the median judge in possible three-judge panels would be of interest—and we can deploy the Courts of Appeals measures to identify it. Figure 5 provides a simple example. There we use simulation to create the empirical density of the median judge on three-judge panels for the Fifth and Ninth Circuits in 1998.¹¹ Note that for the Ninth, a 0.67 probability exists that a panel would be to the left of

^{11.} This simulation is based on the assumption that all active judges have an equal probability of being assigned to a panel and, thus, that no geographic constraints or other norms are at work.

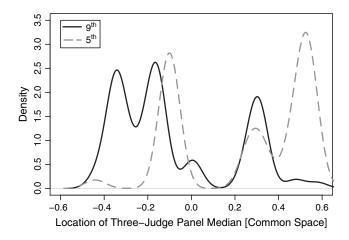


Figure 5. Empirical densities of the location of the median judge on a three-judge panel for the Fifth and Ninth Circuits in 1998.

0 in the JCS; in the much more conservative Fifth Circuit, that probability is only 0.37. Further, although it is possible to attain a moderately conservative panel on the Ninth, far less likely is one that is extremely conservative, though this remains a distinct possibility for the Fifth.

3.2 The Legislative and Executive Branches

A chief advantage of the JCS approach is that the scores are in NOMINATE Common Space (Poole 1998) that makes possible relatively precise empirical explorations of the American SoP system. Figure 6 provides one example: a comparison between the median justice on the Supreme Court with the median member of the House or Senate. But we need not exclude the executive from analyses of interbranch politics. Quite the opposite: Since Common

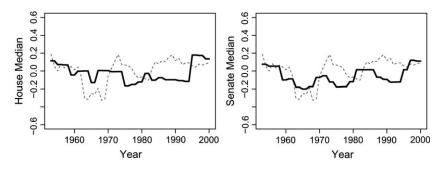


Figure 6. Plot of the median member of the House and Senate, 1953–2000. The light gray line in each cell is the Supreme Court median. House and Senate medians are derived from Poole (2005).

President	Score
Bush I	0.52
Carter	-0.54
Clinton	-0.44
Eisenhower	0.20
Ford	0.41
Johnson	-0.38
Kennedy	-0.52
Nixon	0.41
Reagan	0.57

Table 2. Location of the Presidents in the Common Space, 1953–2000. Scores are from Poole (2005)

Space scores also exist for Presidents (see Table 2), they too can be integrated into the JCS.

4. Further Applications

As we suggested at the onset, our chief motivation for developing the JCS was to facilitate assessment of positive theories of the judicial hierarchy. In what follows we provide a *taste* of how scholars could deploy our approach to do just that. Believing that the JCS may be useful for other types of PPT research, as we have hinted throughout, we supply *quick* examples of two additional applications: one centering on the SoP system and the other on judicial nominations.

Our intent here, as our emphasis on "taste" and "quick" implies, is not to write three additional articles but rather to sketch out how researchers can exploit the JCS for a range of projects. On the other hand, by offering these examples, we do not mean to suggest that the JCS is suitable for the assessment of each and every implication flowing from positive accounts of judging. So, for example, although the JCS scores are perfectly appropriate for explorations of the extent to which the preferences and likely actions of elected actors may constrain the Courts of Appeals, researchers will need to take several additional steps to deploy them to study the effect of the SoP system on the US Supreme Court. The distinction here hinges on the underlying data we used to generate the ideological assessments of the judges and justices: for the former, we invoke data independent of their votes (the President's or Senators' NOMINATE scores); for the justices, we make use of the (transformed) Martin-Quinn estimates, which are, in fact, developed from votes. To the extent that accounting for justices' votes (as is typically the goal in SoP research) via a preference-based measure that relies on their votes is circular, the pure JCS scores (i.e., the transformed Martin-Quinn scores) are problematic-but, we hasten to note, still serviceable. Should analysts wish to study the effect of the SoP system on the Court's decisions in the area of, say, civil rights, all they need to do is remove civil rights cases from data used to generate the Martin-Quinn estimates, recompute those estimates, and then transform them (as we




Figure 7. Preferences of the enacting Supreme Court (E), the contemporaneous Supreme Court (C), and the contemporaneous lower court (L).

have done) into the JCS. By purging the particular issue area of interest, in other words, the JCS scores become perfectly appropriate for use in SoP studies of the Supreme Court, along with any other research on the role of the justices' preferences in decision making. This "purging" step, it is worth reiterating, is not necessary in the applications we sketch below since all three focus on circuit judges, and not justices.

4.1 The Hierarchy of Justice

We began this article with a trio of strategic models flowing from a principalagent approach to lower-higher court interactions: litigant policing, strategic auditing, and "tournaments" among lower courts. To the extent that these represent distinct conceptual accounts of the hierarchy of justice, they are capable of generating unique implications. Tournament models, to provide but one example, suggest that deviations from Supreme Court precedent are more likely to occur by judges on lower court panels who have been reversed by the Supreme Court (relatively) frequently in prior cases. These "repeat offenders" or "reversal-insensitive" judges, to put it succinctly, may be more likely to deviate in future cases.

And yet, since all three strategic models flow from a unifying account agency theory-they share several features. Most relevant here is that they draw a distinction between the preferences of the enacting Court (embodied in the existing legal doctrine), the preferences of the contemporaneous Supreme Court (the preferences of the Court at the time the lower court is considering the case), and the preferences of the lower court hearing the case. Hence, regardless of the specific model, three configurations of the players in ideological space (depicted in Figure 7) are of interest. In Configuration 1, the lower court undertakes doctrinal deviation if it pursues its own preferences. By doing so, however, it engages in what we might call hierarchical conformity, as the lower court's action actually conforms to the preferences of the contemporaneous Supreme Court. In Configuration 2, the lower court-if it pursues its own preferences-engages in doctrinal conformity but hierarchical deviation to the extent that it will reach a decision distant from the preferences of the current Supreme Court. In Configuration 3, a lower court that pursues its own preferences engages in both doctrinal and hierarchical deviation.

Following from these configurations are a number of hypotheses common to all three principal-agent models. For example, lower courts will be more likely to engage in doctrinal deviation when:

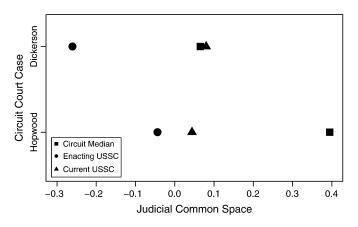


Figure 8. Enacting and contemporaneous judicial regimes in the JCS for the Fourth Circuit in *U.S. v. Dickerson* and the Fifth Circuit in *Hopwood v. Texas.* Enacting USSC, the Supreme Court in *Bakke (Hopwood)/Miranda (Dickerson)*; Circuit Median, the circuit at the time of *Dickerson/Hopwood*; and Current USSC, the Supreme Court at the time the circuit decided *Dickerson/Hopwood*.

- 1. The spatial location of preferences conforms to Configuration 1 rather than to Configurations 2 or 3. That is, a lower court L is most likely to deviate from E when it is allied with the contemporary Court against the enacting Court.
- 2. The distance between E and C increases, controlling for configuration. Thus, even when the lower court prefers the enacting Court's doctrine, increasing the distance from the enacting Court to the contemporary Court leads reversal-sensitive judges to shy away from the enacting Court's doctrine.
- 3. The distance between E and L increases, controlling for configuration.
- 4. The distance between C and L increases, controlling for configuration

We do not attempt here to assess empirically these and other implications; again, that would require another article or two. What we wish to point out instead is that the JCS provides a necessary building bloc—a primitive, real-ly—for undertaking this task. That is because the scores enable us to place the enacting Court (doctrine), the lower court, and the current (contemporaneous) Court in the same policy space.

Figure 8 provides a simple example, depicting the JCS for the two (federal) lower court deviations we referenced at the article's outset: *Dickerson* (a departure from *Miranda*; see note 1) and *Hopwood* (a departure from *Bakke*; see note 2). Beginning with *Dickerson*, note that the JCS resembles Configuration 1 in Figure 7: the enacting *Miranda* (1966) Court is well to the left of the Fourth Circuit *and* the Supreme Court (in 1999, when the Fourth decided *Dickerson*). It is thus not particularly surprising that the lower court engaged in doctrinal deviation but hierarchical conformity. The enacting (*Bakke*) Court also was to the left of the Court in 1996, the year the Fifth Circuit handed

down its decision in *Hopwood*. But note that the contemporaneous Court was closer to *Bakke* than to the Fifth, suggesting that the lower court, to a certain extent, engaged in doctrinal and hierarchal deviation. Perhaps, as a tournament model might suggest, the judges on the lower court panel were repeat offenders and, thus, somewhat more willing to deviate than otherwise expected. Alternatively, a model specifying the conditions of strategic auditing by hierarchical superiors might best capture the Fifth's decision.

These possibilities, as well as many others, require far more consideration than space permits, and they require consideration over a large number of cases at that. But the important point here is that such an empirical evaluation, and a rather precise one, is now possible via the JCS. This is not to say that the JCS supplies all the information necessary to undertake such an analysis: additional data, such as the number of previous overrulings of panel members by the Supreme Court, must be amassed. It is only to say that the JCS takes an important first step.

4.2 The SoP/Checks-and-Balances System

In a seminal article published in the *Yale Law Journal*, Eskridge (1991) reports that between 1967 and 1990, Congress overturned 344 statutory decisions—nearly two-thirds of which (n = 220) were issued by the lower federal courts, not the US Supreme Court. Given these numbers, it is somewhat surprising that few scholars have explored the extent to which the threat of legislative override constrains circuit court decision making; in fact, Revesz (2001) is the only (published) systematic effort of which we are aware.¹² That article examines the impact of changes in the party composition of Congress and the President on the D.C. Circuit's review of "health-and-safety decisions" rendered by federal agencies between 1970 and 1996.

The author found no effect. "The empirical analysis," Revesz asserts, "does not support any of the hypotheses derived from the positive political theory models on the impact of changes in the composition of the political branches on judicial votes." As a result, he contends, that "serious questions [emerge] about the plausibility of the claim by positive political theorists that judicial review of administrative action serves the interests of the current Congress."

Perhaps Revesz is right but in light of his method—which employs political party as a surrogate for the ideology of Congress, the President, and the Circuit—as well as plausible theoretical reasons to expect Congress to have some effect on (lower) federal court decisions (see, e.g., Spiller and Gely 1992; Epstein and Knight 1998; Segal and Spaeth 2002), his rather strong conclusion deserves reconsideration. And that is where the JCS may be of use. No longer do we need deploy party as a (hardly unproblematic) indicator of political preferences;¹³ and no longer do we need to speculate about the relative distance

^{12.} The effect of the SoP system on the Supreme Court, in contrast, has generated many important articles. See, for example, Spiller and Gely (1992), Segal (1997), and Bergara et al. (2003).

^{13.} For a recent critique of the use of political party as a measure of ideology, see Martin et al. (2005).

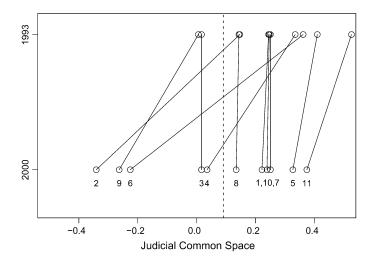


Figure 9. The effects of the Clinton presidency on the composition of the Courts of Appeals and the Supreme Court. Each point represents the circuit median. The vertical line is the estimated Supreme Court median that remained (relatively) constant between 1993 and 2000.

(proximity) of Congress to the lower courts; rather, we can easily place Congress, both houses, specific committees, and even individual members of the legislature in the same policy space as the circuits (see, e.g., Figure 6). So doing will enable far more accurate assessments of claims embedded in the PPT literature.

The President too can be integrated more precisely into tests of SoP models: our JCS database contains an annual score for him, in addition to the legislature and judiciary (see also Table 2). But other examinations of the effect of presidential regimes on the courts also are possible. So, for example, we can now assess the impact of any given administration's appointments on the circuits, as we do for the Clinton presidency in Figure 9. Note that for some—most notably the First, Seventh, and Tenth—the President and his advisors barely made a dent in their ideological composition. For others (especially the Second and the Sixth), Clinton was able to move them considerably to the left (or at least to a position far more liberal than the Supreme Court).

4.3 The Judicial Appointments Game

Deploying the JCS to study the effect of presidential regimes on the circuits may be useful for any number of research projects but perhaps none more so than appointments to the federal bench. When it comes the circuits, an emerging body of literature suggests that the duration of delays over appointments to these courts increases when Senators perceive the nomination as "critical"— meaning that it could swing the ideological balance of the circuit toward the left or right (see, e.g., Binder and Maltzman 2002). Extant studies tend to define a critical nomination vis-à-vis the party affiliation of the nominee or the

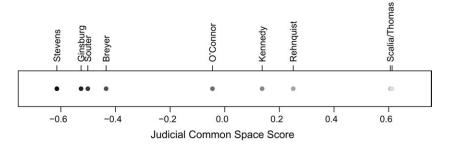


Figure 10. JCS scores for the October 2003 term of the US Supreme Court.

appointing President (e.g., Binder and Maltzman [2002] deem a "critical nomination" as one in which the percentage of Democratic judges on the particular circuit is between 40 and 60). But again, in light of the concerns many scholars have raised about the use of party-based measures to capture judicial ideology (see note 12), the JCS may provide a more precise and valid indicator (see, e.g., Figures 4 and 9)—along with, crucially so, a method for capturing the distance between the Circuit's political preferences and the Senate's.

This line of research deals with the confirmation of candidates to the courts of appeals; another area of interest is the extent to which appointments to these courts may be telling of the future composition (and perhaps ideological direction) of the US Supreme Court: With only three exceptions since 1969, every justice appointed to the Supreme Court served as a federal circuit judge; since 1986, there have been *no* exceptions. This "norm of prior judicial experience" (Epstein et al. 2003) seems so inculcated that in their widely publicized "tournament of judges," Choi and Gulati (2004a, 2004b); allow only federal circuit court judges to compete for seats on the Supreme Court.

The Choi and Gulati project focuses exclusively on "objective measures of merit": tournament winners are those judges who publish many opinions, have high citation rates, express "independence" via dissents, and so on. Whether this is a desirable approach to filling spots on the high court is arguable. What is not a matter of debate is that the Choi and Gulati approach fails to capture the realities of judicial appointments: As research grounded in PPT tells us, Presidents and Senates—although not inattentive to candidates' qualifications—are quite concerned with moving the Court's ideological median as close as possible to their ideal points; the President, of course, also must attend to critical players within the Senate so as to ensure confirmation of his candidate (see, e.g., Segal et al. 1992; Moraski and Shipan 1999).

Here too the JCS can help in assessing predictions generated by an important line of PPT research. Certainly we can deploy the scores to identify the preferences of the key actors in the appointment process; we also might make use of them to consider how particular candidates from the circuits could affect the Court's median. Figure 10, which employs the JCS scores to map the positions of the current justices, and Table 3, which lists the scores of six leading

Name	Circuit	JCS score
Samuel Alito	Third since 1990	0.525
Emilio Garza	Fifth since 1991	0.532
Michael Luttig	Fourth since 1991	0.250
Michael McConnell	Tenth since 2003	0.347
John Roberts	D.C. since 2003	0.538
J. Harvie Wilkinson	Fourth since 1984	0.259

Table 3. JCS Scores for Leading (G.W. Bush) Candidates for a Seat on the US Supreme Court

candidates for a seat on the Court, provide the makings of such a consideration. $^{\rm 14}$

Beginning with Figure 10, notice that the mapping conforms to common perceptions: Scalia and Thomas anchor the right, with the four "liberals" on the left. O'Connor, of course and in line with virtually every account of the current Court, is the median. Now consider the JCS scores of the oft-mentioned contenders (all sitting circuit court judges) for a position on the Court should O'Connor or Rehnquist depart at the end of the 2004 term. Each possible nominee, as Table 3 shows, is quite conservative—a result that also comports with conventional wisdom about these would-be justices.

Assuming that George W. Bush is free to nominate anyone on this list—a potentially problematic assumption in light of the possibility of a filibuster—and assuming that the President prefers a more conservative to a more liberal median—a far less onerous assumption—will the Court move much to the right? In the case of a Rehnquist retirement the answer is no: all the names in Table 3 are to the right of the median, O'Connor. That is not so if it is O'Connor who vacates her seat: Should Bush appoint any candidate listed in the table, Kennedy would move into the median position, with the resulting Court a good deal more conservative.

Such predictions are of contemporary interest but historical counterfactuals are also possible. Suppose, for example, that Ronald Reagan had appointed Richard Posner rather than Anthony Kennedy to the seat vacated by Lewis Powell in the 1986–1987 term (see Figure 11). This is a hypothetical over which many scholars have speculated but we need not engage in uninformed guesswork. Both Kennedy and Posner were circuit court judges in 1986–1987, with JCS scores of 0.409 and 0.006, respectively. In other words, at the time of Powell's retirement we would predict Kennedy to be among the more conservative members of the Court, whereas Posner would have replaced Powell as the median.

^{14.} We drafted this article prior to Sandra Day O'Connor's departure from and John G. Roberts's nomination to the Supreme Court (as of this writing, Roberts has yet to be confirmed). Owing to the possibility of other vacancies in the near future, not to mention current interest in Roberts, we decided to retain this section as we originally wrote it.

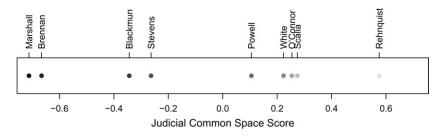


Figure 11. JCS scores for the October 1986 term of the US Supreme Court.

5. Conclusion

Theorizing about the hierarchy of justice could take many forms. But requisite (though insufficient) to assessing the empirical implications of virtually any positive account of lower-higher court interactions is a method for capturing the preferences of both courts and, crucially, the distance between them. In this article, we offer such a measurement strategy—the JCS—a strategy we believe to be both valid and reliable.

At the same time, we have worked to show that the JCS may have something to offer to the PPT program beyond its concern with the judicial hierarchy. Many other projects flowing from that program also have made effective use of spatial bargaining models to generate insights about the formation of law and policy. Some have been subjected to rigorous empirical scrutiny; others are left untested or simply illustrated with one or two exemplary cases. We believe that JCS can offer a corrective—in the form of foundational tool—to test rigorously the predictions of these models. Although it might be tempting to dismiss this measurement strategy—or, for that matter, any measurement strategy that necessitates comparisons between (or among) justices, judges, legislators, and executives—we ought to keep in mind that the theoretical models themselves rest on these assumptions. If we desire to assess adequately their empirical implications, as we should, then measures such as the JCS are fundamental to the enterprise.

Appendix

Other Modeling Strategies

Over the last decade or so, measurement models have enjoyed something of a renaissance in the social sciences (e.g., Poole and Rosenthal 1997; Clinton et al. 2004). Can we identify a model-based strategy for operationalizing a JCS—a strategy that might be distinct from the NOMINATE Common Space but would nonetheless allow scholars to study the judicial hierarchy? We have explored a number of options, and our best guess is "no." Let us elaborate.

Social scientists have developed essentially three model-based strategies to place actors from different institutions into a common space. One set uses individuals to "bridge" observations across institutions. Poole (1998), for example, exploits the fact that many Senators served in the House, and some Presidents served in the House, Senate, or both to derive the NOMINATE Common Space measures (he also counts Presidents as voting when they announce their vote intentions on particular bills).¹⁵ To deploy Poole's scaling algorithm, the researcher must have sufficient data to scale actors in both institutions. Scaling the Supreme Court is relatively straightforward (Martin and Quinn 2002); scaling the circuit courts, however, is essentially impossible due to the existence of three-judge panels. With only three actors casting votes in each individual case, not enough data exist to estimate ideal points and case-specific parameters.¹⁶ Using overlapping service is thus not viable in this context, although, as we show in Figure 3, it can be used to validate measures.

The second model-based approach employs common cases or bills to bridge institutions (Bailey and Chang 2001). If we are willing to believe that choices within an institution are strategically independent of one another, then, we can compare, say, a congressional vote on a statute with a Supreme Court decision in the statutory context. Bailey and Chang (2001) exploit this design to scale members of Congress, the President, and Supreme Court justices. But, for two reasons, this approach is deficient when dealing with data from the Courts of Appeals. First, it is improbable that circuit court judges act sincerely on cases, especially on those they believe the Supreme Court might review. Second, the circuit court sets the reversion point from the Supreme Court. This implies that a "liberal" vote on the appellate tribunal may be distinct from a "liberal" vote on the Supreme Court since the status quo points are different.

Nonetheless, and despite these criticisms, we were interested in how such an approach would perform in practice. Accordingly, we collected data on every circuit court decision that led to a Supreme Court case (1946–2003), and coded the polarity of the decision (liberal or conservative). Typically this (extremely sparse) vote matrix produced 12 votes per case: the nine Supreme Court justices and the three judges on the panel. We then fit a one-dimensional item response theory model to this vote matrix using MCMCpack (Martin and Quinn 2005b), identifying the model by fixing Rehnquist at 3 and Marshall at -3.

In Figure 12, we plot the results of this analysis. In the left-hand cell, we compare the Supreme Court estimates with those from a model fit only to the justices. These points should line up on the 45° line, but it is clear that they do not, that instead a conservative bias emerges. Estimates from the full model are even further to the right.

In the right-hand cell, we compare the distributions of estimated ideal points for the Supreme Court justices with the circuit court judges. Here, we see a liberal bias for the distribution of Court of Appeals judges and a conservative bias for Supreme Court justices. This is not terribly surprising since the Supreme Court typically reverses decisions of the appellate court. But it does suggest

^{15.} Howard and Nixon (2003) exploit federal judges who previously served in Congress to estimate a prediction equation to bridge the Supreme Court and the legislative branch.

^{16.} One interesting approach might be to exploit en banc review that all (or, in the case of some circuits, a significant fraction of) judges in a circuit confront the same legal stimuli.

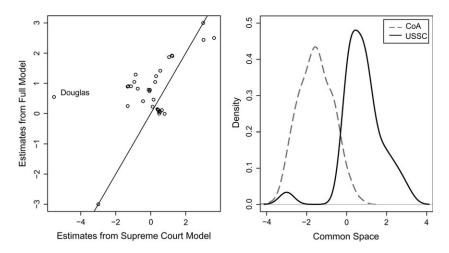


Figure 12. Comparison of estimates from an item response theory model fit to data for the Vinson-Rehnquist Courts (through the 2003 term). The votes cast by the Court of Appeals judges are coded for each Supreme Court case, where applicable. The left cell compares Supreme Court estimates from Supreme Court–only model (Martin and Quinn 2002) to those from a full model that includes the Court of Appeals judges. The right cell shows the densities of the estimated ideal points for the Courts of Appeal judges and Supreme Court justices.

that, facially, the measures derived from this scaling exercise are inappropriate. In other words, bridging via case stimuli will not work in this context.

A final strategy is to embed a strategic model within the statistical measurement model. Two examples of this approach are Clinton and Meriowitz (2004), which explicitly models the agenda over a handful of congressional votes, and Martin and Quinn (2001), which invokes a hierarchical model to recover status quo and alternative points for Supreme Court cases using information about the circuit of origin. These (very technical) approaches exhibit some promise, but the three-judge panel makes them infeasible without extraordinary assumptions about case stimuli. We are thus skeptical about the promise of these approaches in the context of the hierarchy of justice.

References

- Babbin, Jed. 2005. "Poisonous Penumbras." American Spectator. http://www.spectator.org/ dsp_article.asp?art_id=7976. (accessed April 4, 2005) (on-line version).
- Bailey, Michael, and Kelly Chang. 2001. "Comparing Presidents, Senators, and Justices: Inter-Institutional Preference Estimation," 17 Journal of Law, Economics, & Organization 477–506. Banner, Stuart. 2005. "When Killing a Juvenile was Routine." New York Times, March 6, p. 4.
- Bergara, Mario, Barak Richman, and Pablo T. Spiller. 2003. "Modeling Supreme Court Strategic Decision Making: The Congressional Constraint," 28 Legislative Studies Quarterly 247–80.
- Binder, Sarah A., and Forrest Maltzman. 2002. "Senatorial Delay in Confirming Federal Judges, 1947–1998," 46 American Journal of Political Science 477–506.
- Calvert, Randall L., and Richard F. Fenno Jr. 1994. "Strategy and Sophisticated Voting in the Senate," 56 Journal of Politics 349–76.

- Cameron, Charles M. 1993. "Decision-Making and Positive Political Theory (Or, Using Game Theory to Study Judicial Politics)." Paper presented at the Wallis Institute of Political Economy, Rochester, N.Y.
- Cameron, Charles M., Jeffrey A. Segal, and Donald R. Songer. 2000. "Strategic Auditing in a Political Hierarchy: An Informational Model of the Supreme Courts Certiorari Decisions," 94 *American Political Science Review* 101–16.
- Choi, Stephen J., and G. Mitu Gulati. 2004a. "A Tournament of Judges?" 92 California Law Review 299–322.

. 2004b. "Choosing the next Supreme Court Justice," 78 *Southern California Law Review* 23–117.

- Clinton, Joshua, Simon Jackman, and Douglas Rivers. 2004. "The Statistical Analysis of Roll Call Data," 98 American Political Science Review 355–70.
- Clinton, Joshua D., and Adam Meriowitz. 2004. "Testing Explanations of Strategic Voting in Legislatures: A Reexamination of the Compromise of 1790," 48 American Journal of Political Science 675–89.
- Comment. 1941. "The Attitude of Lower Courts to Changing Precedents," 50 Yale Law Journal 1448–59.
- Cross, Frank B., and Emerson H. Tiller. 1998. "Judicial Partisanship and Obedience to Legal Doctrine: Whistleblowing on the Federal Courts of Appeals," 107 Yale Law Journal 2155–75.
- Downs, Anthony. 1957. An Economic Theory of Democracy. New York: Harper & Row.
- Epstein, Lee, and Jack Knight. 1998. The Choices Justices Make. Washington, D.C.: CQ Press.
- Epstein, Lee, Jack Knight, and Andrew Martin. 2003. "The Norm of Prior Judicial Experience and Its Consequences for Career Diversity on the U.S. Supreme Court," 91 California Law Review 903–66.
- Eskridge, William N., Jr. 1991. "Overriding Supreme Court Statutory Interpretation Decisions," 101 Yale Law Journal 331–417.
- Giles, Micheal W., Virgina A. Hettinger, and Todd Peppers. 2001. "Picking Federal Judges: A Note on Policy and Partisan Selection Agendas," 54 Political Research Quarterly 623–41.
- . 2002. "Measuring the Preferences of Federal Judges: Alternatives to Party of the Appointing President." Emory University Typescript.
- Greenhouse, Linda. 2005. "Supreme Court, 5-4, Forbids Execution in Juvenile Crime." *New York Times*, p. 1A.
- Grofman, Bernard, and Timothy J. Brazill. 2002. "Identifying the Median Justice on the Supreme Court through Multidimensional Scaling: Analysis of 'Natural Courts' 1953–1991," 112 Public Choice 55–79.
- Howard, Robert M., and David C. Nixon. 2003. "Local Control of the Bureaucracy: Federal Appeals Courts, Ideology, and the Internal Revenue Service," 13 Washington University Journal of Law and Policy 233–56.
- Lupia, Arthur, and Mathew D. McCubbins. 1994. "Learning from Oversight: Fire Alarms and Police Patrols Reconstructed," 10 Journal of Law, Economics, & Organization 96–125.
- Martin, Andrew D. 2001. "Congressional Decision Making and the Separation of Powers," 95 American Political Science Review 361–78.
- Martin, Andrew D., and Kevin M. Quinn. 2001. "Bayesian Learning About Ideal Points of Supreme Court Justices, 1953–1999." Presented at the 2001 Political Methodology Summer Meeting.
 - ——. 2002. "Dynamic Ideal Point Estimation via Markov Chain Monte Carlo for the U.S. Supreme Court, 1953–1999," 10 Political Analysis 134–53.
 - 2005a. "Ideal Points for the U.S. Supreme Court (November 19, 2004)." http://mqscores.wustl.edu/ (accessed April 1, 2005).
 - ——. 2005b. MCMCpack: Markov Chain Monte Carlo (MCMC) Package. R Package Version 0.6-4. http://cran.rproject.org.
- Martin, Andrew D., Kevin Quinn, and Lee Epstein. 2005. "The Median Justice on the United States Supreme Court," 83 North Carolina Law Review 1275–322.
- McCubbins, Mathew D., and Thomas Schwartz. 1984. "Congressional Oversight Overlooked: Police Patrols Versus Fire Alarms," 28 American Journal of Political Science 165–79.

- McNollgast. 1994. "Politics and the Courts: A Positive Theory of Judicial Doctrine and the Rule of Law," 68 Southern California Law Review 1631–82.
- Moraski, Brian J., and Charles R. Shipan. 1999. "The Politics of Supreme Court Nominations: A Theory of Institutional Choice and Constraints," 43 American Journal of Political Science 1069–95.
- Poole, Keith T. 1998. "Estimating a Basic Space from a Set of Issue Scales," 42 American Journal of Political Science 954–93.

——. 2005. "Common Space Scores, Congresses 75-108 (March 9, 2005)." http://voteview.com/basic.htm (accessed April 1, 2005).

- Poole, Keith T., and Howard Rosenthal. 1997. Congress: A Political-Economic History of Roll-Call Voting. Oxford: Oxford University Press.
- Revesz, Richard L. 2001. "Congressional Influence on Judicial Behavior," 76 New York University Law Review 1100–41.
- Sala, Brian R., and James F. Spriggs III. 2004. "Designing Tests of the Supreme Court and the Separation of Powers," 57 Political Research Quarterly 197–208.
- Scherer, Nancy. 2005. Scoring Points: Politicians, Activists and the Lower Federal Court Appointment Process. Palo Alto, Calif.: Stanford University Press.
- Segal, Jeffrey A. 1997. "Separation-of-Powers Games in the Positive Theory of Law and Courts," 91 American Political Science Review 28–44.
- Segal, Jeffrey A., Charles M. Cameron, and Albert D. Cover. 1992. "A Spatial Model of Roll Call Voting: Senators, Constituents, Presidents, and Interest Groups in Supreme Court Confirmations," 36 American Journal of Political Science 96–121.
- Segal, Jeffrey A., and Albert D. Cover. 1989. "Ideological Values and the Votes of U.S. Supreme Court Justices," 83 American Political Science Review 557–65.
- Segal, Jeffrey A., and Harold J. Spaeth. 2002. The Supreme Court and the Attitudinal Model Revisited. New York: Cambridge University Press.
- Spiller, Pablo T., and Rafael Gely. 1992. "Congressional Control of Judicial Independence: The Determinants of U.S. Supreme Court Labor-Relations Decisions, 1949–1988," 23 RAND Journal of Economics 463–92.