

OPEN ACCESS

Fish Bioenergetics 4.0: An R-Based Modeling Application

David Deslauriers* | Department of Natural Resource Management, Box 2140B, South Dakota State University, Brookings, SD 57007. E-mail: David.Deslauriers@dfo-mpo.gc.ca

Steven R. Chipps | U.S. Geological Survey, South Dakota Cooperative Fish and Wildlife Research Unit, Department of Natural Resource Management, South Dakota State University, Brookings, SD

James E. Breck | School for Environment and Sustainability and Program in the Environment, University of Michigan, Ann Arbor, MI

James A. Rice | Department of Applied Ecology, North Carolina State University, Raleigh, NC

Charles P. Madenjian | U. S. Geological Survey, Great Lakes Science Center, Ann Arbor, MI

*Current address for David Deslauriers: Fisheries and Oceans Canada, Arctic and Aquatic Research Division, Freshwater Institute, 501 University Crescent, Winnipeg, Manitoba, R3T 2N6, Canada

Bioenergetics modeling is a widely used tool in fisheries management and research. Although popular, currently available software (i.e., Fish Bioenergetics 3.0) has not been updated in over 20 years and is incompatible with newer operating systems (i.e., 64-bit). Moreover, since the release of Fish Bioenergetics 3.0 in 1997, the number of published bioenergetics models has increased appreciably from 56 to 105 models representing 73 species. In this article, we provide an overview of Fish Bioenergetics 4.0 (FB4), a newly developed modeling application that consists of a graphical user interface (Shiny by RStudio) combined with a modeling package used in the R computing environment. While including the same capabilities as previous versions, Fish Bioenergetics 4.0 allows for timely updates and bug fixes and can be continuously improved based on feedback from users. In addition, users can add new or modified parameter sets for additional species and formulate and incorporate modifications such as habitatdependent functions (e.g., dissolved oxygen, salinity) that are not part of the default package. We hope that advances in the new modeling platform will attract a broad range of users while facilitating continued application of bioenergetics modeling to a wide spectrum of questions in fish biology, ecology, and management.

INTRODUCTION

The bioenergetics modeling approach provides a sound, theoretical tool for quantifying energy allocation in fishes by partitioning consumed energy into three basic components: (1) metabolism, (2) wastes, and (3) growth (Winberg 1956; Ney 1993). The models are often used to estimate growth or food consumption and are particularly attractive for estimating feeding rates of freeranging fishes given the time and effort required by traditional techniques (Kitchell et al. 1977).

Based on the second law of thermodynamics, bioenergetics models are formulated as an energy balance equation:

$$C = R + A + SDA + F + U + G,$$

where energy input (i.e., consumed food, C) is balanced by metabolic demands (standard metabolism, R; energy expenditure due to activity, A; and specific dynamic action, SDA, or the energy required to digest food), waste losses due to egestion (F) and excretion (U), and somatic and/or gonadal growth (G); units for all terms are typically joules per day.

Traditionally, bioenergetics models have been used to evaluate factors affecting fish growth through diet or environmental constraints (Bevelhimer and Adams 1993) or to quantify the impact a predator may have on its prey (Stewart et al. 1981, 1983). Currently, bioenergetics models are widely used as an analytical tool to address a broad range of questions in physiology, ecology, aquaculture, and fisheries management (Hartman and Hayward 2007; Chipps and Wahl 2008; Bevelhimer and Breck 2009; Armstrong and Schindler 2011; Madenjian 2011; Canale et al. 2013). Bioenergetics modeling has also improved our understanding of feeding and growth of fish at different life stages (Post 1990; Madon and Culver 1993; Beauchamp 2009; Lawrence et al. 2015). As new challenges have arisen, researchers have found new bioenergetics model applications in fisheries management and research (Hartman and Kitchell 2008). Special symposia held at annual meetings of the American Fisheries Society (1989 in Anchorage, Alaska; 1992 in Rapid City, South Dakota; 2004 in Madison, Wisconsin) have advanced the science by broadening the application of bioenergetics modeling, identifying limitations to model inference, and recommending future directions for the field (Bartell et al. 1986; Beauchamp et al. 1989; Boisclair and Leggett 1989; Brandt and Hartman 1993; Hansen et al. 1993; Ney 1993; Megrey et al. 2007; Chipps and Wahl 2008; Hartman and Kitchell 2008; Madenjian et al. 2012). More recently, bioenergetics models have been used to explore whole-life growth patterns of fish (Rose et al. 1999; Hayes et al. 2000), to evaluate the impact of invasive species on aquatic ecosystems (Cooke and

Hill 2010; Cerino et al. 2013), to assess contaminant accumulation by fish (Stafford and Haines 2001; Trudel and Rasmussen 2006), and to quantify the effects of habitat alterations on fish survival (Niklitschek and Secor 2009; Rose et al. 2013). Increasingly, researchers are turning to bioenergetics modeling as a robust approach for evaluating effects of climate change on foraging, growth, and mortality of fishes (Petersen and Kitchell 2001; Megrey et al. 2007; Kishi et al. 2010; Breeggemann et al. 2015).

Often referred to as the "Wisconsin model," the popular modeling approach used today was based on the pioneering work of James F. Kitchell and collaborators at the University of Wisconsin-Madison Center for Limnology (Kitchell et al. 1977), which in turn built upon earlier work on energy partitioning in fish (Ivlev 1939; Fry 1947; Winberg 1956; Brett 1971). This foundation, and the growing interest in bioenergetics modeling applications to research and management, sparked development of computer software applications that included Fish Bioenergetics 1.0 (Hewett and Johnson 1987), Fish Bioenergetics 2.0 (Hewett and Johnson 1992), and Fish Bioenergetics 3.0 (Figure 1; Hanson et al. 1997). The 1997 release of Fish Bioenergetics 3.0 by the Wisconsin Sea Grant Program has been tremendously popular among fisheries scientists worldwide, due to the sound biological foundation of bioenergetics models, the user-friendly environment of the application, and the relatively low cost of the software (Hanson et al. 1997). Since its release, Fish Bioenergetics 3.0 has been cited over 600 times in the scientific literature (Google Scholar Citations).

Although the modeling approach offered by Fish Bioenergetics 3.0 remains popular, the software is 20 years old and out of date with regards to new information and computer technologies. That version, for example, is a 32-bit program that is incompatible with newer 64-bit Microsoft Windows operating systems (and it was never compatible with non-Windows operating systems). In addition, a number of long-standing bugs in the program have been recognized (Madenjian et al. 2012; Canale and Breck 2013) and needed to be corrected in future versions. Most important, prior applications were not amenable to user modifications or additions, a commonly noted limitation (Hartman and Hayward 2007). The new version presented here assures that bioenergetics modeling will continue to be an accessible, user-friendly tool for addressing contemporary fisheries questions. The purpose of this article is to provide an overview of Fish Bioenergetics 4.0, a newly developed modeling application that (1) incorporates new species models; (2) corrects known bugs; (3) offers an adaptable, user-friendly working environment; and (4) updates the user's guide.




Figure 1. User's guide cover pages for previously developed Fish Bioenergetics software. (A) Fish Bioenergetics 1 (Hewett and Johnson 1987), (B) Fish Bioenergetics 2 (Hewett and Johnson 1992), (C) Fish Bioenergetics 3.0 (Hanson et al. 1997), and (D) Fish Bioenergetics 4.0.

FISH BIOENERGETICS 4.0 R-Based Application

The popularity and widespread use of bioenergetics modeling was linked, in no small part, to the availability and user-friendly attributes of previous software versions. The graphical user interface of Fish Bioenergetics 3.0 allowed users to easily navigate the modeling environment. However, because Fish Bioenergetics 3.0 was developed as a compiled program (i.e., C++), users were unable to access the code to fix bugs, customize analyses, or address other program issues. In contrast, Fish Bioenergetics 4.0 (hereafter referred to as FB4) uses an R-based analytical approach that consists of a graphical user interface application (Shiny by RStudio; Chang et al. 2015) and an independent modeling package to be used in the R computing environment (R Core Team 2015). The programming approach of FB4 enables timely updates and bug fixes and can rely on feedback from users to continuously improve the application. We also note that the error in the algorithm to balance the fish's daily energy budget found in Fish Bioenergetics 3.0 (see Madenjian et al. [2012] and Canale and Breck [2013] for more details) has been corrected in FB4. Users will also be able to formulate and incorporate modifications such as habitat-dependent functions (e.g., dissolved oxygen, salinity) and submodels that are not part of the default package and can easily add parameter sets for additional species without modifying the R code. Because the core model code is accessible to users, it can be incorporated as a module in larger models if desired.

Our goal in developing FB4 was to provide a user-friendly, menu-driven environment for bioenergetics modeling that appeals to users with little or no experience in R programming. During development of FB4, we conserved many aspects of the previous version (Fish Bioenergetics 3.0) while adding features that improved efficiency and ease of working from the user interface. It is our hope that advances in the new modeling platform will attract a broad range of users while facilitating continued use of bioenergetics modeling to address ecological and management questions.

Open Access

FB4 is free, open-access software that is available for download at fishbioenergetics.org and on the Fisheries Information and Technology Section website of the American Fisheries Society (www.fishdata.org/software). Once downloaded, FB4 offers users the ability to run bioenergetics simulations on a personal computer without access to the Internet. In addition to program files, instructions for Getting Started, as well as an updated User's Guide are available for download on these websites.

Updated Species Models

Bioenergetics models are now available for a wide range of freshwater and marine fish species, as well as for several aquatic invertebrate species (Table 1). The number of published bioenergetics models has increased appreciably from five models covering three species in the late 1970s to 105 models covering 73 species in 2017 (Figure 2). In addition, a number of studies have been published that provide revisions of alternative formulations for previously existing models (Table 1).

Working Environment

The user interface allows users to manage initial settings for a model simulation, review input data, and view and download simulation output. Once a species is selected from the drop-down list on the Initial Settings page, the parameter set for that model is displayed (Figure 3). After the user specifies the initial and final day of the simulation and starting weight of the fish, he or she can choose among several options for the type of simulation to run the following: Table 1. List of models included in Fish Bioenergetics 4.0 (FB4). Bioenergetics models that are new to FB4 are indicated by an asterisk (*). † denotes new or revised versions of existing models found in previous versions of Fish Bioenergetics software. A = adult, J = juvenile, L = larvae.

Family	Species	Number of models; life stages	References
Acipenseridae	Pallid Sturgeon Scaphirhynchus albus*	2; L, J	Chipps et al. (2009); Heironimus (2015)
Cambaridae	Rusty Crayfish Orconectes rusticus*	1; A	Roth et al. (2006)
Centrarchidae	Largemouth Bass Micropterus salmoides	1; A	Rice et al. (1983)
	Smallmouth Bass Micropterus dolomieui	3; J, A	Shuter and Post (1990); Whitledge et al. (2003)†
	White Crappie Pomoxis annularis*	1; A	Zweifel (2000); Bajer et al. (2004)
	Bluegill Lepomis macrochirus	2; J, A	Kitchell et al. (1974)
	Sacramento Perch Archoplites interruptus*	1; A	Bliesner (2005)
Channidae	Snakehead Channa striatus*	1; J	Qin et al. (1997)
Cichlidae	Blue Tilapia Oreochromis aureus	1; A	Nitithamyong (1988)
Clupeidae	Alewife Alosa pseudoharengus	4; L, J, A	Stewart and Binkowski (1986); Klumb et al. (2003)†
	Atlantic Menhaden Brevoortia tyrannus*	1;L	Rippetoe (1993); Annis et al. (2011)†
	Baltic Herring Clupea harengus*	1; J	Arrhenius (1998); Rudstam (1988); Blaxter (1960)
	Gizzard Shad Dorosoma cepedianum*	1; J, A	Sebring (2002)
	Herring Clupea harengus	2; J, A	Rudstam (1988)
Cottidae	Prickly Sculpin Cottus asper*	1; J, A	Moss (2001)
Cyprinidae	Bighead Carp Hypophthalmichthys nobilis*	1; J, A	Cooke and Hill (2010)
	Dace <i>Phoxinus</i> spp.	1; J,A	He (1986); Trudel and Boisclair (1994)
	Fathead Minnow Pimephales pomelas*	1; J, A	Duffy (1998)
	Humpback Chub <i>Gila cypha</i> *	1; J, A	Petersen and Paukert (2005)
	Northern Pikeminnow <i>Ptychocheilus oregonensis</i> *	1; J, A	Petersen and Ward (1999)
	Red River Shiner Notropis bairdi*	1; A	Offill (2003)
	Roach <i>Rutilus rutilus*</i>	1; A	Karjalainen et al. (1997)
	Silver Carp Hypophthalmichthys molitrix*	1; J, A	Cooke and Hill (2010)
Dreissenidae	Zebra Mussel Dreissena polymorpha*	1; A	Schneider (1992)
Engraulidae	Bay Anchovy Anchoa mitchilli*	1; J, A	Luo and Brandt (1993)
0	European Anchovy Engraulis encrasicolus*	3; L, J, A	Politikos et al. (2011)
Esocidae	Muskellunge <i>Esox masquinongy</i>	1; A	Bevelhimer et al. (1985)
	Northern Pike <i>Esox lucius</i>	1; A	Bevelhimer et al. (1985)
	Tiger Muskellunge Esox lucius x E. masquinongy	2; J, A	Bevelhimer et al. (1985); Schoenebeck et al. (2008)†
Fundulidae	California Killifish Fundulus parvipinnis*	1; J, A	Madon et al. (2001)
	Plains Killifish <i>Fundulus zebrinus</i> *	1; J, A	Offill (2003)
Gadidae	Atlantic Cod Gadus morhua*	2; J, A	Hansson et al. (1996); Mateo (2007)
	Walleye Pollock Theragra chalcogramma	5; J, A	Buckley and Livingston (1994)
Gasterosteidae	Threespine Stickleback <i>Gasterosteus aculeatus</i> *	1; J, A	Hovel et al. (2015)
Gobiidae	Round Goby <i>Neogobius melanostomus</i> *	1; J, A	Lee and Johnson (2005)
Hexagrammidae	Lingcod <i>Ophiodon elongatus</i> *	1; A	Beaudreau and Essington (2009)
Latidae	Nile Perch Lates niloticus	1; J	Kitchell et al. (1997)
Lotidae	Burbot <i>Lota lota</i> *	1; J, A	Pääkkönen et al. (2003)
Moronidae	Striped Bass Morone saxatilis	5; L, J, A	Hartman and Brandt (1995); Johnson (1995)
	White Bass Morone chrysops*	1; L	Johnson (1995)
Mysidae	Mysis Mysis diluviana	1; A	Rudstam (1989); Rudstam et al. (1999)†
Osmeridae	European Smelt Osmerus eperlanus*	1; L, J	Karjalainen et al. (1997)
	Rainbow Smelt <i>Osmerus mordax</i>	3; L, J, A	Lantry and Stewart (1993)
Paralichthyidae	Southern Flounder Paralichthys lethostigma*	1; J, A	Burke and Rice (2002)
Percidae	Eurasian Perch <i>Perca fluviatilis</i> *	3; L, J, A	Karas and Thoresson (1992); Karjalainen et al. (1997)
		-	•
	Ruffe Gymnocephalus cernuus*	1; J, A	Tarvainen et al. (2008)

		Number of models:	
Family	Species	life stages	References
	Walleye Sander vitreus	2; L, J, A	Kitchell et al. (1977); Madon and Culver (1993)
	Yellow Perch Perca flavescens	3; L, J, A	Kitchell et al. (1977); Post (1990)
	Zander Zander zander*	1; A	Keskinen et al. (2008)
Petromyzontidae	Sea Lamprey Petromyzon marinus	1; A	Kitchell and Breck (1980)
Poeciliidae	Western Mosquitofish Gambusia affinis*	1; J, A	Chipps and Wahl (2004)
Pomatomidae	Bluefish Pomatomus saltatrix	1; L, J, A	Hartman and Brandt (1995)
Salmonidae	Baikal Grayling Thymallus arcticus baicalensis*	1; J, A	Hartman and Jensen (2017)
	Bloater Chub Coregonus hoyi	1; A	Rudstam et al. (1994)
	Brook Trout Salvelinus fontinalis*	1; J, A	Hartman and Sweka (2003); Hartman and Cox (2008)
	Brown Trout Salmo trutta*	1; J, A	Dieterman et al. (2004)
	Bull Trout Salvelinus confluentus*	1; J, A	Mesa et al. (2013)
	Chinook Salmon Oncorhynchus tshawytscha	1; J, A	Stewart and Ibarra (1991); Plumb and Moffitt (2015)
	Coho Salmon Oncorhynchus kisutch	1; J, A	Stewart and Ibarra (1991)
	Cutthroat Trout Oncorhynchus claki	1; J, A	Beauchamp et al. (1995)
	Generalized coregonid Coregonus spp.	1; A	Rudstam et al. (1994)
	European Whitefish Coregonus lavaretus*	1; L, J	Huuskonen et al. (1998)
	Lake Trout Salvelinus namaycush	1; A	Stewart et al. (1983)
	Lake Whitefish Coregonus clupeaformis*	1; A	Madenjian et al. (2006, 2013)
	Lenok Brachymystax lenok*	1; A	Hartman and Jensen (2017)
	Pink Salmon Oncorhynchus gorbuscha	1; J, A	Beauchamp et al. (1989)
	Rainbow Trout Oncorhynchus mykiss*	2; J, A	Railsback and Rose (1999); Tyler and Bolduc (2008)
	Sockeye Salmon Oncorhynchus nerka	1; J, A	Beauchamp et al. (1989)
	Steelhead Oncorhynchus mykiss	1; J, A	Rand et al. (1993)
	Vendace Coregonus albula*	1; L, J	Karjalainen et al. (1997)
Sciaenidae	Weakfish Cynoscion regalis	2; L,J,A	Hartman and Brandt (1995)
Scomberesocidae	Pacific Saury Cololabis saira*	2; J, A	lto et al. (2004); Mukai et al. (2007)
Scorpaenidae	Indo-Pacific lionfish Sander lucioperca	1; J, A	Cerino et al. (2013)

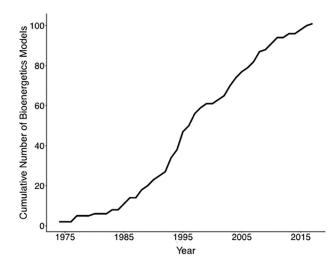


Figure 2. Cumulative number of published bioenergetics models, 1974–2017, representing 70 fish species (some at multiple life stages) and three invertebrate species.

- 1. *fit to final weight*, where the user specifies the mass in grams of wet weight the fish will reach at the end of the simulation; FB4 uses this information to iteratively calculate a *P* value (proportion of maximum consumption, i.e., Cmax) that will allow for the simulated final weight to equal the input final weight;
- 2. *fit to cumulative food consumption*, where the user specifies the total amount of food (in grams of wet weight of prey) that will be consumed by an individual fish during the simulation; FB4 uses this information to iteratively calculate a *P* value (proportion of Cmax) that will allow for the simulated final cumulative consumption to equal the input final cumulative consumption;
- 3. *fit to a fixed ration*, where the user specifies a constant mass of prey eaten by an individual fish on each day of the simulation;
- 4. *fit to ration*, where the user specifies a constant percentage of predator body weight eaten by an individual fish on each day of the simulation; or
- 5. *fit to a proportion of Cmax (P value)*, to calculate consumption that will be applied to each day of the simulation.



Output

	Parameter	Value
Species	Species	Yellow Perch (adult)
	Scientific name	Perca Flavescens
Yellow Perch (adult) ▼	Reference	Kitchell et al (1974)
	Consumption equation	2
nitial Day	CA	0.25
-	СВ	-0.27
1	CQ	2.3
	СТО	23
Final Day	СТМ	28
	CTL	NA
365	CK1	NA
	CK4	NA
nitial Weight (g)	Respiration equation	2
0 (0)	RA	0.0108
60	RB	-0.2
	RQ	2.1
Oxycaloric Coefficient (J/g O₂)	RTO	28
,	RTM	33
3560	RTL	NA
	RK1	NA
Fit to:	RK4	NA
	RK5	NA
 Final Weight (g of wet predator body weight) 	ACT	1
body weight) Consumption (g of total prey	BACT	NA
wet weight)	SDA	0.15
Ration (g of daily wet prey	Egestion equation	2
weight)	FA	_ 0.158
Ration (% of daily wet predator	FB	-0.22
weight)	FG	0.631
p-value (proportion of C _{max})	Excretion equation	2
	UA	0.0292
120	UB	0.58
	UG	-0.299
	Predator equation	1
	Energy density	4186
	Alpha 1	NA
	Beta 1	NA
	Cutoff	NA
	Alpha 2	NA
	Beta 2	NA
	Notes	

Figure 3. User interface for FB4 showing Initial Settings page. Parameter values are shown at right for the species selected by the user, providing original reference(s) and values used in the bioenergetics model.

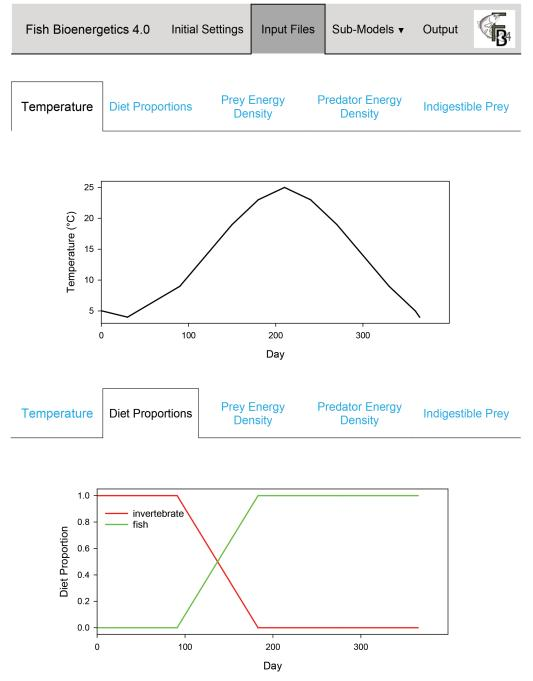


Figure 4. Example of temperature (top panel) and diet proportion (bottom panel) input data in FB4. The Input Files page allows users to quickly visualize their input data to ensure accuracy prior to performing a simulation. Note: Data are linearly interpolated for missing data points.

The file structure of FB4 is organized into three primary folders: a "Fish Bioenergetics" (or user defined) main folder and two subfolders, "Main Inputs" and "Sub-models." All user input (and output) data are saved as comma-delimited (.csv) files that can be easily modified in Microsoft Excel or other spreadsheet programs. Species-specific bioenergetics parameter estimates derived from published models are contained in a file listed in the main folder. The Main Inputs folder contains files of input data for diet proportions, proportion of indigestible prey, predator energy density, prey energy density, and water temperatures. The content of these files can be visualized instantly in a plot format, which allows the user to quickly verify whether data were entered correctly (Figure 4).

The Sub-models page has options to simulate a population, incorporate spawning losses, or track contaminant uptake or nutrient regeneration by fishes. As for the main inputs, contents of data files for these submodels (e.g., mortality rates, prey contaminant concentrations) can be visualized instantly for verification.

Once a simulation is run, users can select from a large number of output variables to be visualized in plot format or tabulated in spreadsheet format before being downloaded as a .csv file for further analyses (Figure 5).

Fish Bioenergetics 4.0	Initial Settings	Input Files	Sub-Models 🔻	Output
FISH DIDENEIGERCS 4.0	initial Settings	input riles		լ Ծաւթաւ



	Table	Plot	Summary
Table Output	Day	Temperature	Weight
	1.00	5.00	60.03
nterval (days)	34.00	4.33	60.87
33	67.00	7.08	61.95
	100.00	10.67	63.71
ndividual Variables (click box for options)	133.00 166.00	16.17 21.13	67.84 75.31
ay Temperature Weight (g)	199.00	21.13	82.70
opulation Variables	232.00	24.27	87.37
	265.00	19.67	97.17
	298.00	14.33	107.88
utrient Regeneration Variables	331.00	8.87	115.43
	364.00	4.20	119.91
	001.00	1.20	110.01
ontaminant Analysis Variables			
Lownload Table			
Plot Output			
(Axis			
Day 🔻			
Axis			
Гemperature ▼			
Axis 2			
Weight v			
25 -		130	
Temperature		- 120	
20 - Weight		- 110	
		- 100 +	
15 -	\mathbf{X}	Weight	
	\mathbf{X}	_ ₈₀ Š	
10 -	\sim	- 70	
5	\sim	- 60	
		<u> </u>	
0 100 200 Day	300		

Figure 5. Tabulated (top panel) and plotted (bottom panel) output options available in FB4. The tabulated output can be downloaded as a .csv file using the "Download Table" button. Note that the output variables shown here are only a small subset of those available.

USER'S GUIDE

The user's guide for FB4 is organized around core concepts with an emphasis on topics such as the "Science of Bioenergetics" and "Learning the Software." In addition, we added sections describing "Model Limitations" and "Case Study Examples" — along with other topics applicable to a variety of modeling scenarios.

Bioenergetics Community

Last, a listserv has been created to facilitate the exchange of ideas, announce updates, and report any issues associated with FB4. If you wish to participate in this growing community, please send an e-mail to fish-bioen4@googlegroups.com to be added to the list.

Model Verification

We have used several approaches to ensure that the application functions as intended and accurately reflects specific models as presented in the literature. Equations and parameters for each model were thoroughly reviewed by the authors to assure that they were consistent with the information provided in the original source publication(s). Model outputs from FB4 were compared with those generated using the same models coded in Excel spreadsheets. Functionality of the program was also tested extensively by participants in a graduate-level bioenergetics modeling course (taught at North Carolina State University by J. A. Rice) and by participants in two FB4 training workshops held at the 76th Midwest Fish and Wildlife Conference and the 146th Annual Meeting of the American Fisheries Society.

User Responsibilities

Although FB4 is intended to facilitate bioenergetics modeling applications without extensive coding by the user, we emphasize that it is the user's responsibility to understand the assumptions and limitations of the model being used and to assure that it is being applied appropriately for the question being asked. We have made every effort to ensure that the models in FB4 accurately reflect their original sources, but the fact remains that there is substantial variation among models in the rigor with which they were derived. The onus is on the user to understand how the model works and to examine the original model publication(s) to learn how it was developed and what assumptions it relies upon (e.g., parameters borrowed from other species models; Chipps and Wahl 2008). Are the assumptions inherent in the original model application suitable for the intended use? Was the original model developed for the size and age range of fish and the range of environmental conditions (e.g., temperature) to be modeled? Are the most appropriate energy densities being used for predators and prey? How will errors or uncertainties in the model or input data affect interpretation of results for the questions being asked? Have questions or concerns been raised in the literature regarding this model and, if so, what are the implications for the intended application? With adequate attention to these kinds of questions, FB4 will be a powerful and informative tool for fisheries researchers and managers.

ACKNOWLEDGMENTS

We acknowledge the contributions of T. B. Johnson (especially for species parameter updates), D. E. Schindler, J. F. Kitchell, K. Hartman, M. Trudel, and D. Beauchamp in providing feedback at various stages of this project. We also thank T. Neeson and M. Colvin for providing useful R scripts that were used in the development of FB4. Last, we recognize the effort displayed by A. K. Carlson, D. J. Dembkowski, L. B. Heironimus, B. J. Smith, D. A. Schuman, J. D. Grote, C. K. Kaiser, M. D. Wagner, S. C. Sindelar, and J. Kientz in updating and verifying the bioenergetics parameters file. The FB4 logo was designed and created by Erinn L. Ipsen at Field Note Studios.

FUNDING

The South Dakota Cooperative Fish and Wildlife Research Unit is jointly sponsored by the U.S. Geological Survey, South Dakota Department of Game, Fish and Parks, South Dakota State University, the Wildlife Management Institute, and the U.S. Fish and Wildlife Service. Any use of trade names is for descriptive purposes only and does not imply endorsement by the U.S. Government.

REFERENCES

- Annis, E. R., E. D. Houde, L. W. Harding Jr., M. E. Mallonee, and M. J. Wilberg. 2011. Calibration of a bioenergetics model linking primary production to Atlantic menhaden *Brevoortia tyrannus* growth in Chesapeake Bay. Marine Ecology Progress Series 437:253–267.
- Armstrong, J. B., and D. E. Schindler. 2011. Excess digestive capacity in predators reflects a life of feast and famine. Nature (London) 476:84–87.
- Arrhenius, F. 1998. Variable length of daily feeding period in bioenergetics modeling: a test with 0-group Baltic Herring. Journal of Fish Biology 52:855–860.
- Bajer, P. G., R. S. Hayward, G. W. Whitledge, and R. D. Zweifel. 2004. Simultaneous identification and correction of systematic error in bioenergetics models: demonstration with a White Crappie (*Pomoxis annularis*) model. Canadian Journal of Fisheries and Aquatic Sciences 61:2168–2182.
- Bartell, S. M., J. E. Breck, and R. H. Gardner. 1986. Individual parameter perturbation and error analysis of fish bioenergetics models. Canadian Journal of Fisheries and Aquatic Sciences 43:160–168.

- Beauchamp, D. A. 2009. Bioenergetic ontogeny: linking climate and mass-specific feeding to life-cycle growth and survival of salmon. Pages 53–72 in C. Zimmerman and C. C. Krueger, editors. Pacific salmon: ecology and management of western Alaska's populations. American Fisheries Society, Symposium 70, Bethesda, Maryland.
- Beauchamp, D. A., M. G. LaRiviere, and G. L. Thomas. 1995. Evaluation of competition and predation as limits to the production of juvenile Sockeye Salmon in Lake Ozette. North American Journal of Fisheries Management 15:121–135.
- Beauchamp, D. A., D. J. Stewart, and G. L. Thomas. 1989. Corroboration of a bioenergetics model for Sockeye Salmon. Transactions of the American Fisheries Society 118:597–607.
- Beaudreau, A. H., and T. E. Essington. 2009. Development of a new fieldbased approach for estimating consumption rates of fishes and comparison with a bioenergetics model for Lingcod (*Ophiodon elongates*). Canadian Journal of Fisheries and Aquatic Sciences 66:565–578.
- Bevelhimer, M. S., and S. M. Adams. 1993. A bioenergetics analysis of diel vertical migration by kokanee salmon, *Oncorhynchus nerka*. Canadian Journal of Fisheries and Aquatic Sciences 50:2336–2349.
- Bevelhimer, M. S., and J. E. Breck. 2009. Centrarchid energetics. Pages 165–206 in S. J. Cooke and D. P. Philipp, editors. Centrachid fishes: diversity, biology and conservation. Wiley-Blackwell Scientific Publications, Chichester, UK.
- Bevelhimer, M. S., R. A. Stein, and R. F. Carline. 1985. Assessing significance of physiological differences among three esocids with a bioenergetics model. Canadian Journal of Fisheries and Aquatic Sciences 42:57–69.
- Blaxter, J. H. S. 1960. The effects of extremes of temperature on herring larvae. Journal of Marine Biological Association of the United Kingdom 39:605–609.
- Bliesner, K. L. 2005. Trophic ecology and bioenergetics modeling of Sacramento Perch (*Archoplites interruptus*) in Abbotts Lagoon, Point Reyes National Seashore. Master's thesis. Humboldt State University, Humboldt, California.
- Boisclair, D., and W. C. Leggett. 1989. The importance of activity in bioenergetics models applied to actively foraging fishes. Canadian Journal of Fisheries and Aquatic Sciences 46:1859–1867.
- Brandt, S. B., and K. J. Hartman. 1993. Innovative approaches with bioenergetics models: future applications to fish ecology and management. Transactions of the American Fisheries Society 122:731–735.
- Breeggemann, J. J., M. A. Kaemingk, T. J. DeBates, C. P. Paukert, J. R. Krause, A. P. Letvin, T. M. Stevens, D. W. Willis, and S. R. Chipps. 2015. Potential direct and indirect effects of climate change on a shallow natural lake fish assemblage. Ecology of Freshwater Fish 25:487–499.
- Brett, J. R. 1971. Energetic responses of salmon to temperature. A study of some thermal relations in the physiology and freshwater ecology of Sockeye Salmon (*Oncorhynchus nerka*). American Zoologist 11:99–113.
- Buckley, T. W., and P. A. Livingston. 1994. A bioenergetics model of Walleye Pollock (*Theraga chalcogramma*) in the Eastern Bering Sea: structure and documentation. NOAA Technical Memorandum NMFS-AF-SC-37, Alaska Fisheries Science Center, Seattle, Washington.
- Burke, B. J., and J. A. Rice. 2002. A linked foraging and bioenergetics model for Southern Flounder. Transactions of the American Fisheries Society 131:120–131.
- Canale, R. P., and J. E. Breck. 2013. Comments on proper (and improper) solutions of bioenergetic equations for modeling fish growth. Aquaculture 404–405:41–46.
- Canale, R. P., J. E. Breck, K. D. Shearer, and K. G. Neely. 2013. Validation of a bioenergetic model for juvenile salmonid hatchery production using growth data from independent laboratory feeding studies. Aquaculture 416–417:228–237.
- Cerino, D., A. S. Overton, J. A. Rice, and J. A. Morris, Jr. 2013. Bioenergetics and trophic impacts of the invasive Indo-Pacific lionfish. Transactions of the American Fisheries Society 142:1522–1534.
- Chang, W., J. Cheng, J. J. Allaire, Y. Xie, and J. McPherson. 2015. Shiny: web application framework for R. R package version 0.12.0. Available: http://CRAN.R-project.org/package=shiny. (July 2017).
- Chipps, S. R., R. A. Klumb, and E. B. Wright. 2009. Development and application of juvenile Pallid Sturgeon bioenergetics model. South Dakota Department of Game, Fish and Parks, Pierre.
- Chipps, S. R., and D. H. Wahl. 2004. Development and evaluation of a Western Mosquitofish bioenergetics model. Transactions of the American Fisheries Society 133:1150–1162.
- Chipps, S. R., and D. H. Wahl. 2008. Bioenergetics modeling in the 21st century: reviewing new insights and revisiting old constraints. Transactions of the American Fisheries Society 137:298–313.

- Cooke, S. L., and W. R. Hill. 2010. Can filter-feeding Asian carp invade the Laurentian Great Lakes? A bioenergetics modeling exercise. Freshwater Biology 55:2138–2152.
- Dieterman, D. J., W. C. Thorn, and C. S. Anderson. 2004. Application of a bioenergetics model for Brown Trout to evaluate growth in southeast Minnesota streams. Minnesota Department of Natural Resources Investigational Report 513:1–27.
- Duffy, W. G. 1998. Population dynamics, production, and prey consumption of Fathead Minnows (*Pimephales promelas*) in prairie wetlands: a bioenergetics approach. Canadian Journal of Fisheries and Aquatic Sciences 54:15–27.
- Fry, F. E. J. 1947. Effects of the environment on animal activity. The University of Toronto Press, Publications of the Ontario Fisheries Research Laboratory No. 68, Toronto.
- Hansen, M. J., D. Boisclair, S. B. Brandt, S. W. Hewett, J. F. Kitchell, M. C. Lucas, and J. J. Ney. 1993. Applications of bioenergetics models to fish ecology and management: where do we go from here? Transactions of the American Fisheries Society 122:1019–1030.
- Hanson, P. C., T. B. Johnson, D. E. Schindler, and J. F. Kitchell. 1997. Fish bioenergetics 3.0 software for Windows. University of Wisconsin Center for Limnology, Sea Grant Institute, Technical Report WISCU-T-97-001, Madison, Wisconsin.
- Hansson, S., L. G. Rudstam, J. F. Kitchell, M. Hildén, B. L. Johnson, and P. E. Peppard. 1996. Predation rates by North Sea Cod (*Gadus morhua*) predictions from models on gastric evacuation and bioenergetics. ICES Journal of Marine Science 53:107–114.
- Hartman, K. J. 2017. Bioenergetics of Brown Bullhead in a changing climate. Transactions of the American Fisheries Society 146:634–644.
- Hartman, K. J., and S. B. Brandt. 1995. Comparative energetics and the development of bioenergetics models for sympatric estuarine piscivores. Canadian Journal of Fisheries and Aquatic Sciences 52:1647–1666.
- Hartman, K. J., and M. K. Cox. 2008. Refinement and testing of a Brook Trout bioenergetics model. Transactions of the American Fisheries Society 137:357–363.
- Hartman, K. J., and R. S. Hayward. 2007. Bioenergetics. Pages 515–560 in C. S. Guy and M. L. Brown, editors. Analysis and interpretation of freshwater fisheries data. American Fisheries Society, Bethesda, Maryland.
- Hartman, K. J., and O. P. Jensen. 2017. Anticipating climate change impacts on Mongolian salmonids: bioenergetics models for Lenok and Baikal grayling. Ecology of Freshwater Fish 26:383–396.
- Hartman, K. J., and J. F. Kitchell. 2008. Bioenergetics modeling progress since the 1992 symposium. Transactions of the American Fisheries Society 137:216–223.
- Hartman, K. J., and J. A. Sweka. 2003. Development of a bioenergetics model for Appalachian Brook Trout. Proceedings of the Annual Conference Southeastern Association of Fish and Wildlife Agencies 55(2001):38–51.
- Hayes, J. W., J. D. Stark, and K. A. Shearer. 2000. Development and test of a whole-lifetime foraging and bioenergetics growth model for driftfeeding Brown Trout. Transactions of the American Fisheries Society 129:315–332.
- He, X. 1986. Population dynamics of Northern Redbelly Dace (*Phoxinus eos*), Finescale Dace (*Phoxinus neogaeus*), and Central Mudminnow (*Umbra limi*), in two manipulated lakes. Master's thesis. University of Wisconsin, Madison.
- Heironimus, L. B. 2015. The development and application of a larval Pallid Sturgeon (*Scaphirhynchus albus*) bioenergetics model. Master's thesis. South Dakota State University, Brookings.
- Hewett, S. W., and B. L. Johnson. 1987. A generalized bioenergetics model of fish growth for microcomputers. University of Wisconsin, Sea Grant Institute, Technical Report WIS-SG-87-245, Madison.
- Hewett, S. W., and B. L. Johnson. 1992. Fish bioenergetics model 2: an upgrade of a generalized bioenergetics model of fish growth for microcomputers. University of Wisconsin, Sea Grant Institute, Technical Report WIS-SG92-250, Madison.
- Hovel, R. A., D. A. Beauchamp, A. G. Hansen, and M. H. Sorel. 2015. Development of a bioenergetics model for the Threespine Stickleback. Transactions of the American Fisheries Society 144:1311–1321.
- Huuskonen, H., J. Karjalainen, N. Medgyesy, and W. Wieser. 1998. Energy allocation in larval and juvenile *Coregonus lavaretus*: validation of a bioenergetics model. Journal of Fish Biology 52:962–972.
- Ito, S.-I., M. J. Kishi, Y. Kurita, Y. Oozeki, Y. Yamanaka, B. A. Megrey, and

F. E. Werner. 2004. Initial design for a fish bioenergetics model of Pacific Saury coupled to a lower trophic ecosystem model. Fisheries Oceanography 13(1):111–124.

- Ivlev, V. S. 1939. Balance of energy in carp. Zoologicheskii Zhurnal 18:303–318.
- Johnson, T. B. 1995. Long-term dynamics of the zooplanktivorous fish community in Lake Mendota, Wisconsin. Doctoral dissertation. University of Wisconsin–Madison.
- Karas, P., and G. Thoresson. 1992. An application of a bioenergetics model to Eurasian Perch (*Perca fluviatilis L*.) 41:217–230.
- Karjalainen, J., D. Miserque, and H. Huuskonen. 1997. The estimation of food consumption in larval and juvenile fish: experimental evaluation of bioenergetics models. Journal of Fish Biology 51(A):39–51.
- Keskinen, T., J. Jääskeläinen, T. J. Marjomäki, T. Matilainen, and J. Karjalainen. 2008. A bioenergetics model for zander: Construction, validation, and evaluation of uncertainty caused by multiple input parameters. Transactions of the American Fisheries Society 137:1741–1755.
- Kishi, M. J., M. Kaeriyama, H. Ueno, and Y. Kamezawa. 2010. The effect of climate change on the growth of Japanese Chum Salmon (*Oncorhynchus keta*) using a bioenergetics model coupled with a threedimensional lower trophic ecosystem model (NEM-URO). Deep Sea Research Part 2 57(13–14):1257–1265.
- Kitchell, J. F., and J. E. Breck. 1980. Bioenergetics model and foraging hypothesis for Sea Lamprey (*Petromyzon marinus*). Canadian Journal of Fisheries and Aquatic Sciences 37:2159–2168.
- Kitchell, J. F., J. F. Koonce, R. V. O'Neill, H. S. Shugart Jr., J. J. Magnuson, and R. S. Booth. 1974. Model of fish biomass dynamics. Transactions of the American Fisheries Society 103:786–798.
- Kitchell, J. F., D. E. Schindler, R. Ogutu-Ohwayo, and P. N. Reinthal. 1997. The Nile Perch in Lake Victoria: interactions between predation and fisheries. Ecological Applications 7:653–664.
- Kitchell, J. F., D. J. Stewart, and D. Weininger. 1977. Applications of a bioenergetics model to Yellow Perch (*Perca flavescens*) and Walleye (*Stizostedion vitreum vitreum*). Journal of the Fisheries Research Board of Canada 34:1922–1935.
- Klumb, R. A., L. G. Rudstam, and E. L. Mills. 2003. Comparison of Alewife young-of-the-year and adult respiration and swimming speed bioenergetics model parameters: implications of extrapolation. Transactions of the American Fisheries Society 132:1089–1103.
- Lantry, B. F., and D. J. Stewart. 1993. Ecological energetics of Rainbow Smelt in the Laurentian Great Lakes: an interlake comparison. Transactions of the American Fisheries Society 122:951–976.
- Lawrence, D. J., D. A. Beauchamp, and J. D. Olden. 2015. Life-stage specific physiology defines invasion extent of a riverine fish. Journal of Animal Ecology 84:879–888.
- Lee, V. A., and T. B. Johnson. 2005. Development of a bioenergetics model for the Round Goby (*Neogobius melanostomus*). Journal of Great Lakes Research 31:125–134.
- Luo, J., and S. B. Brandt. 1993. Bay Anchovy Anchoa mitchilli production and consumption in mid-Chesapeake Bay based on a bioenergetics model and acoustic measures of fish abundance. Marine Ecology Progress Series 98:223–236.
- Madenjian, C. P. 2011. Bioenergetics in ecosystems. Pages 1675–1680 in A. P. Farrell, editor. Encyclopedia of fish physiology: from genome to environment. Elsevier, Oxford, UK.
- Madenjian, C. P., S. R. David, and S. A. Pothoven. 2012. Effects of activity and energy budget balancing algorithm on laboratory performance of a fish bioenergetics model. Transactions of the American Fisheries Society 141:1328–1337.
- Madenjian, C. P., S. A. Pothoven, and Y.-C. Kao. 2013. Reevaluation of lake trout and lake whitefish bioenergetics models. Journal of Great Lakes Research 39:358–364.
- Madenjian, C. P., D. V. O'Connor, S. A. Pothoven, P. J. Schneeberger, R. R. Rediske, J. P. O'Keefe, R. A. Bergstedt, R. L. Argyle, and S. B. Brandt. 2006. Evaluation of a Lake Whitefish bioenergetics model. Transactions of the American Fisheries Society 135:61–75.
- Madon, S. P., and D. A. Culver. 1993. Bioenergetics model for larval and juvenile Walleyes: an in situ approach with experimental ponds. Transactions of the American Fisheries Society 122:797–813.
- Madon, S. P., G. D. Williams, J. M. West, and J. B. Zedler. 2001. The importance of marsh access to growth of the California Killifish, *Fundulus parvipinnis*, evaluated through bioenergetics modeling. Ecological Modelling 135:149–165.
- Mateo, I. 2007. A bioenergetics based comparison of growth conversion efficiency of Atlantic Cod on Georges Bank and in the Gulf of Maine. Journal of Northwest Atlantic Fishery Science 38:23–35.

Megrey, B. A., K. A. Rose, R. A. Klumb, D. E. Hay, F. E. Werner, D. L. Eslinger, and S. L. Smith. 2007. A bioenergetics-based population dynamics model of Pacific Herring (*Clupea harengus pallasi*) coupled to a lower trophic level nutrient–phytoplankton–zooplankton model: description, calibration, and sensitivity analysis. Ecological Modelling 202:144–164.

Mesa, M. G., L. K. Weiland, H. E. Christiansen, S. T. Sauter, and D. A. Beauchamp. 2013. Development and evaluation of a bioenergetics model for Bull Trout. Transactions of the American Fisheries Society 142:41–49.

- Moss, J. H. H. 2001. Development and application of a bioenergetics model for Lake Washington Prickly Sculpin. Master's thesis. University of Washington, Seattle.
- Mukai, D., M. J. Kishi, S.-I. Ito, and Y. Kurita. 2007. The importance of spawning season on the growth of Pacific Saury: a model-based study using NEMURO.FISH. Ecological Modelling 202:165–173.
- Ney, J. J. 1993. Bioenergetics modeling today: growing pains on the cutting edge. Transactions of the American Fisheries Society 122:736– 748.
- Niklitschek, E. J., and D. H. Secor. 2009. Dissolved oxygen, temperature and salinity effects on the ecophysiology and survival of juvenile Atlantic Sturgeon in estuarine waters: I. Laboratory results. Journal of Experimental Marine Biology and Ecology 381:S150–S160.
- Nitithamyong, C. 1988. Bioenergetics approach to the study of anabolic effects of 17α-methyltestosterone in Blue Tilapia, *Oreochromis aureus*. Doctoral dissertation. University of Wisconsin, Madison.
- Offill, K. R. 2003. Development and applications of a bioenergetics model for the Plains Killifish (*Fundulus zebrinus*) and Red River Shiner (*Notropis bairdi*). Master's thesis. Texas Tech University, Lubbock.
- Pääkkönen, J.-P. J., O. Tikkanen, and J. Karjalainen. 2003. Development and validation of a bioenergetics model for juvenile and adult Burbot. Journal of Fish Biology 63:956–969.
- Petersen, J. H., and J. F. Kitchell. 2001. Climate regimes and water temperature changes in the Columbia River: bioenergetic implications for predators of juvenile salmon. Canadian Journal of Fisheries and Aquatic Sciences 58:1831–1841.
- Petersen, J. H., and C. P. Paukert. 2005. Development of a bioenergetics model for Humpback Chub and evaluation of water temperature changes in the Grand Canyon, Colorado River. Transactions of the American Fisheries Society 134:960–974.
- Petersen, J. H., and D. L. Ward. 1999. Development and corroboration of a bioenergetics model for Northern Pikeminnow feeding on juvenile salmonids in the Columbia River. Transactions of the American Fisheries Society 128:784–801.
- Plumb, J. M., and C. M. Moffitt. 2015. Re-estimating temperature-dependent consumption parameters in bioenergetics models for juvenile Chinook Salmon. Transactions of the American Fisheries Society 144:323–330.
- Politikos, D. V., G. Triantafyllou, G. Petihakis, K. Tsiaras, S. Somarakis, S.-I. Ito, and B. A. Megrey. 2011. Application of a bioenergetics growth model for European Anchovy (*Engraulis encrasicolus*) linked with a lower trophic level ecosystem model. Hydrobiologia 670:141–163.
- Post, J. 1990. Metabolic allometry of larval and juvenile Yellow Perch (*Perca flavescens*): in situ estimates and bioenergetic models. Canadian Journal of Fisheries and Aquatic Sciences 47(3):554–560.
- Qin, J., X. He, and W. Fast. 1997. A bioenergetics model for an air-breathing fish. *Channa striatus*. Environmental Biology of Fishes 50:309– 318.
- R Core Team. 2015. R: a language and environment for statistical computing. R Foundation for Statistical Computing, Vienna, Austria.
- Railsback, S. F., and K. A. Rose. 1999. Bioenergetics modeling of stream trout growth: temperature and food consumption effects. Transactions of the American Fisheries Society 128:241–256.
- Rand, P. S., D. J. Stewart, P. W. Seelbach, M. L. Jones, and L. R. Wedge. 1993. Modeling steelhead population energetics in Lakes Michigan and Ontario. Transactions of the American Fisheries Society 122:977–1001.
- Rice, J. A., J. E. Breck, S. M. Bartell, and J. F. Kitchell. 1983. Evaluating the constraints of temperature, activity and consumption on growth of Largemouth Bass. Environmental Biology of Fishes 9:263–275.
- Rippetoe, T. H. 1993. Production and energetics of Atlantic menhaden in Chesapeake Bay. Master's thesis. University of Maryland, College Park.
- Rose, K. A., W. J. Kimmerer, K. P. Edwards, and W. A. Bennett. 2013. Individual-based modeling of Delta Smelt population dynamics in the upper San Francisco Estuary: II. Alternative baselines and good

versus bad years. Transactions of the American Fisheries Society 142:1260–1272.

- Rose, K. A., E. S. Rutherford, D. S. McDermot, J. L. Forney, and E. L. Mills. 1999. Individual-based model of Yellow Perch and Walleye populations in Oneida Lake. Ecological Monographs 69:127–154.
- Roth, B. M., C. L. Hein, and M. J. Vander Zanden. 2006. Using bioenergetics and stable isotopes to assess the trophic role of Rusty Crayfish (Orconectes rusticus) in lake littoral zones. Canadian Journal of Fisheries and Aquatic Sciences 63:335–344.
- Rudstam, L. G. 1988. Exploring the dynamics of herring consumption in the Baltic: applications of an energetic model of fish growth. Kieler Meeresforsch Sonderheft 6:312–322.
- Rudstam, L. G. 1989. A bioenergetics model for *Mysis* growth and consumption applied to a Baltic population of *Mysis mixta*. Journal of Plankton Research 11:971–983.
- Rudstam, L. G., F. P. Binkowski, and M. A. Miller. 1994. A bioenergetics model for analysis of food consumption patterns of bloater in Lake Michigan. Transactions of the American Fisheries Society 123:344– 357.
- Rudstam, L. G., A. Hetherington, and A. Mohammadian. 1999. Effect of temperature on feeding and survival of *Mysis relicta*. Journal of Great Lakes Research 25:363–371.
- Schneider, D. W. 1992. A bioenergetics model of zebra mussel, Dreissena polymorpha, growth in the Great Lakes Canadian Journal of Fisheries and Aquatic Sciences 49:1406–1416.
- Schoenebeck, C. W., S. R. Chipps, and M. L. Brown. 2008. Improvement of an esocid bioenergetics model for juvenile fish. Transactions of the American Fisheries Society 137:1891–1897.
- Sebring, S. H. 2002. Development and application of a bioenergetics model for Gizzard Shad. Master's thesis. Texas Tech University, Lubbock.
- Shuter, B. J., and J. R. Post. 1990. Climate, population viability, and the zoogeography of temperate fishes. Transactions of the American Fisheries Society 119:314–336.
- Stafford, C. P., and T. A. Haines. 2001. Mercury contamination and growth rate in two piscivore populations. Environmental Toxicology and Chemistry 20:2099–2101.
- Stewart, D. J., and F. P. Binkowski. 1986. Dynamics of consumption and food conversion by Lake Michigan Alewives: an energetics-modeling synthesis. Transactions of the American Fisheries Society 115:643– 661.
- Stewart, D. J., and M. Ibarra, 1991. Predation and production by salmonine fishes in Lake Michigan, 1978–88. Canadian Journal of Fisheries and Aquatic Sciences 48:909–922.
- Stewart, D. J., J. F. Kitchell, and L. B. Crowder. 1981. Forage fishes and their salmonid predators in Lake Michigan. Transactions of the American Fisheries Society 110:751–763.
- Stewart, D. J., D. Weininger, D. V. Rottiers, and T. A. Edsall. 1983. An energetics model for Lake Trout, *Salvelinus namaycush*: application to the Lake Michigan population Canadian Journal of Fisheries and Aquatic Sciences 40:681–698.
- Tarvainen, M., A. Anttalainen, H. Helminen, T. Keskinen, J. Sarvala, I. Vaahto, and J. Karjalainen. 2008. A validated bioenergetics model for Ruffe *Gymnocephalus cernuus* and its application to a northern lake. Journal of Fish Biology 73:536–556.
- Trudel, M., and D. Boisclair. 1994. Seasonal consumption by dace (*Phoxinus eos × P. neogaeus*): a comparison between field and bioenergetics model estimates. Canadian Journal of Fisheries and Aquatic Sciences 51:2558–2567.
- Trudel, M., and J. B. Rasmussen. 2006. Bioenergetics and mercury dynamics in fish: a modeling perspective. Canadian Journal of Fisheries and Aquatic Sciences 63:1890–1902.
- Tyler, J. A., and M. B. Bolduc. 2008. Individual variation in bioenergetics rates of young-of-year Rainbow Trout. Transactions of the American Fisheries Society 137:314–323.
- Whitledge, G. W., R. S. Hayward, and R. D. Zweifel. 2003. Development and laboratory evaluation of a bioenergetics model for subadult and adult Smallmouth Bass. Transactions of the American Fisheries Society 132:316–325.
- Winberg, G. G. 1956. Rate of metabolism and food requirements of fishes. Fisheries Research Board of Canada, Translation Series 194, Biological Station, Nanaimo, British Columbia, Canada.
- Zweifel, R. D. 2000. Development and evaluation of a bioenergetics model for White Crappie. Master's thesis. University of Missouri, Columbia.
- Zweifel, R. D., A. M. Gascho Landis, R. S. Hale, and R A. Stein. 2010. Development and evaluation of a bioenergetics model for saugeye. Transactions of the American Fisheries Society 139:855–867. AFS