

Similar clinical benefits from below-target and target dose enalapril in patients with heart failure in the SOLVD Treatment trial

Phillip H. Lam^{1,2†}, Daniel J. Dooley^{1,2†}, Gregg C. Fonarow³, Javed Butler⁴, Deepak L. Bhatt⁵, Gerasimos S. Filippatos⁶, Prakash Deedwania⁷, Daniel E. Forman⁸, Michel White⁹, Ross D. Fletcher^{1,10}, Cherinne Arundel^{1,11}, Marc R. Blackman^{1,10,11}, Chris Adamopoulos¹², Ioannis E. Kanonidis¹³, Inmaculada B. Aban¹⁴, Kanan Patel¹⁵, Wilbert S. Aronow¹⁶, Richard M. Allman¹⁷, Stefan D. Anker^{18,19}, Bertram Pitt²⁰, and Ali Ahmed^{1,11,14*}

¹Veterans Affairs Medical Center, Washington, DC, USA; ²Georgetown University/MedStar Washington Hospital Center, Washington, DC, USA; ³University of California, Los Angeles, CA, USA; ⁴Stony Brook University, Stony Brook, NY, USA; ⁵Brigham and Women's Hospital Heart and Vascular Center, Boston, MA, USA; ⁶Attikon University Hospital, Athens, Greece; ⁷University of California, San Francisco, Fresno, CA, USA; ⁸University of Pittsburgh and VA Pittsburgh Healthcare System, Pittsburgh, PA, USA; ⁹Université de Montréal, Montreal, Canada; ¹⁰Georgetown University, Washington, DC, USA; ¹¹George Washington University, Washington, DC, USA; ¹²St Paul General Hospital, Thessaloniki, Greece; ¹⁴University of Alabama at Birmingham, Birmingham, AL, USA; ¹⁵University of California, San Francisco, CA, USA; ¹⁶Westchester Medical Center and New York Medical College, Valhalla, NY, USA; ¹⁷Department of Veterans Affairs, Geriatrics and Extended Care, Washington, DC, USA; ¹⁸Division of Cardiology and Metabolism - Heart Failure, Cachexia and Sarcopenia, Department of Cardiology (CVK); and Berlin-Brandenburg Center for Regenerative Therapies (BCRT); Deutsches Zentrum für Herz-Kreislauf-Forschung (DZHK) Berlin, Charité Universitätsmedizin Berlin, Germany; ¹⁹Department of Cardiology and Pneumology, University Medicine Göttingen, Germany; and ²⁰University of Michigan, Ann Arbor, MI, USA

Received 10 April 2017; revised 5 June 2017; accepted 8 June 2017; online publish-ahead-of-print 5 October 2017

Aims

To examine associations of below-target and target dose of enalapril, an angiotensin-converting enzyme (ACE) inhibitor, with outcomes in patients with heart failure and reduced ejection fraction (HFrEF) in the Studies of Left Ventricular Dysfunction (SOLVD) Treatment trial.

Methods and results

Two thousand five hundred and sixty-nine patients with HFrEF (ejection fraction \leq 35%) were randomized to below-target (5–10 mg/day) dose placebo (n=1284) or enalapril (n=1285). One month post-randomization, blind up-titration to target (20 mg/day) dose was attempted for both study drugs in 2458 patients. Among the 1444 patients who achieved dose up-titration (placebo, n=748; enalapril, n=696; mean dose for both groups, 20.0 mg/day), target dose enalapril (vs. target dose placebo) was associated with a 9% absolute lower risk of the combined endpoint of heart failure hospitalization or all-cause mortality [adjusted hazard ratio (HR) 0.70; 95% confidence interval (Cl) 0.60-0.81; P<0.001] during 4 years of follow-up. Among the 1014 patients who could not achieve target dose (placebo, n=486; enalapril, n=528; mean dose for both groups, 8.8 mg/day), below-target dose enalapril (vs. below-target dose placebo) was associated with a 12% absolute lower risk of the combined endpoint of heart failure hospitalization or all-cause mortality (adjusted HR 0.68; 95% Cl 0.57-0.81; P<0.001). Among the 1224 patients receiving enalapril, target (vs. below-target) dose had no association with the combined endpoint of heart failure hospitalization or all-cause mortality (adjusted HR 0.68; 95% Cl 0.87-1.23; P=0.695).

Conclusion

In patients with HFrEF, the clinical benefits of ACE inhibitors appear to be similar at both below-target and target doses.

Keywords

ACE inhibitors • Target dose • Enalapril • Placebo • Heart failure

^{*}Corresponding author. Center for Health and Aging, Washington DC VA Medical Center, 50 Irving St. NW, Washington, DC 20422, USA. Tel: +1 202-745-8386, Email: aliahmedmdmph@gmail.com

[†]These authors contributed equally.

Correction added on 26 October 2017, after first online publication: On page 6, line 3, right column, references "9,10" were corrected to "9,11".

Introduction

Heart failure (HF) is a chronic condition and a major source of mortality and morbidity. 1-4 Angiotensin-converting enzyme (ACE) inhibitors have been shown to reduce the risk of death and hospital admission in patients with HF and reduced ejection fraction (HFrEF). Major HF guidelines recommend initial low-dose ACE inhibitor therapy followed by higher target doses as tolerated.^{5,6} This recommendation is based in part on the findings from the Treatment arm of the double-blind Studies of Left Ventricular Dysfunction (SOLVD) trial, in which patients were randomized to receive 2.5-20 mg daily doses of either placebo or enalapril, an ACE inhibitor.⁷ Although SOLVD was designed to use study drugs at higher target (20 mg/day) doses, the final mean daily dose of either study drug was 11 mg and at the final visit, 49% of patients in either treatment group were receiving target doses.⁷ Thus, the beneficial effects of enalapril in SOLVD may not be attributed to the use of higher target doses. To the best of our knowledge, comparative associations of the two doses of enalapril used in the SOLVD trial have never been published. The objective of the current analysis is to examine associations of target and below-target dose enalapril with outcomes in the SOLVD Treatment trial.

Methods

Data source and study population

The current study is based on the public-use copy of the SOLVD Treatment trial obtained from the National Heart, Lung, and Blood Institute (NHLBI), which also sponsored the trial. The details of the design, methods, and results of the SOLVD trial have been reported previously. Briefly, 2569 patients with HFrEF [ejection fraction (EF) \leq 35%], mostly with NYHA class II or III symptoms, who tolerated a pre-randomization stabilization phase with single-blinded enalapril of 5 mg/day for a week were randomized to receive either placebo (n=1284) or enalapril (n=1285) at an initial dose of 5–10 mg/day in a double-blind fashion.

During the month following randomization, following a protocol-driven up-titration process, study investigators double-blindly up-titrated the dose of both study drugs to a target dose of 20 mg/day if patients did not have symptomatic hypotension or worsening renal function. The current analysis is restricted to 2458 of the 2569 patients who underwent the dose up-titration process. Overall, 61% (748 of 1234) of patients in the placebo group and 57% (696 of 1224) of patients in the enalapril group received the target (20 mg daily) dose (*Figure 1*). Overall, 58.7% (1444 of 2458) of patients received the target dose of the study drugs.

Study outcomes

The primary outcome for the current analysis was all-cause mortality during 4.6 years (average, 2.7 years) of follow-up, which was also the primary outcome in the SOLVD trial.⁷ Secondary outcomes included cardiovascular and HF mortality, all-cause, cardiovascular, and HF hospitalizations, and the combined endpoint of HF hospitalization or all-cause mortality. All endpoints were classified by study investigators at each centre on the basis of blinded chart reviews and interviews of family members.

Statistical analysis

Baseline characteristics of study participants receiving below-target and target doses of the study drugs were compared separately within the placebo and enalapril groups using Pearson's χ^2 test and Student's t-test as appropriate. Because doses of both enalapril and placebo were up-titrated double-blindly, we used two separate approaches to examine the dose response in the SOLVD trial. First, we examined the association of enalapril with outcomes separately in the target and below-target groups. This was done first by comparing target dose enalapril with target dose placebo and then by comparing below-target dose enalapril with below-target dose placebo. Second, we examined the association of target dose with outcomes separately in the enalapril and the placebo groups. This was done by comparing target dose enalapril with below-target dose enalapril and then by comparing target dose placebo with below-target dose placebo.

For both approaches, we used multivariable Cox proportional hazard models that were adjusted for all baseline characteristics displayed in *Table 1*. We used the same models to generate adjusted survival curves for target vs. below-target dose patients, separately for the enalapril and the placebo groups. Because systolic blood pressure and serum creatinine were the two key variables used for dose up-titration eligibility, to examine their confounding effect on the association between dose and primary outcome, we performed additional analysis adjusting for these two variables. We also compared the total number of all-cause, cardiovascular, and HF hospitalizations, and tested for statistical significance as appropriate using Student's *t*-test or the Wilcoxon rank sum test. All statistical tests were two-tailed with 95% confidence intervals (Cls) and a *P*-value <0.05 was considered significant. IBM SPSS Statistics for Windows, version 22.0 (IBM Corp., Armonk, NY, USA) was used for all data analysis.

Results

Baseline characteristics

Overall, the 2458 patients included in the current analysis had a mean age (\pm standard deviation) of 60 (\pm 10) years, a mean EF of 25 (\pm 7)%, 20% were women, and 15% were African American. Baseline characteristics between patients receiving below-target and target dose of the study drugs are presented in *Table 1* separately for patients in the placebo and enalapril groups. Mean systolic blood pressure was higher and mean serum creatinine was lower among patients receiving target dose of both placebo and enalapril, reflecting blind dose up-titration (*Table 1*). Other baseline characteristics are displayed in *Table 1*.

Overall, the mean dose of the study drugs for patients in the placebo and enalapril groups was 15.6 and 15.2 mg/day, respectively (P = 0.077). The mean dose of the study drugs for patients in the below-target and target dose groups was 8.8 and 20.0 mg/day, respectively, which was similar for both placebo and enalapril groups (*Table 1*). All patients in the target dose group received a 20 mg/day dose. The vast majority of the patients in the below-target group received 10 mg/day (n = 774); 76% and 77% of patients in the placebo and enalapril groups, respectively, received this dose. Other below-target doses were: 2.5 mg/day (n = 23), 5 mg/day (n = 215), 7.5 mg/day (n = 1), 15 mg/day (n = 1).

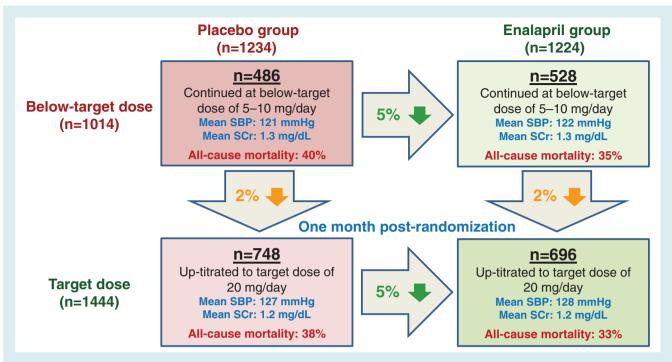


Figure 1 Flow chart for study cohort assembly for the current analysis. In the SOLVD Treatment trial, 2569 patients with heart failure and left ventricular ejection fraction ≤35% were randomized to below-target (5−10 mg/day) dose enalapril or matching placebo at baseline. One month post-randomization, double-blind up-titration to target (20 mg/day) dose was attempted per protocol for both study drugs in 2458 patients, based primarily on systolic blood pressure (SBP) and serum creatinine (SCr). Dose up-titration was achieved in 1444 patients and 1014 patients continued on below-target dose. Baseline SBP and SCr and all-cause mortality during 4.6 (average, 2.7) years of follow-up for each group are displayed in their respective cells.

Enalapril and all-cause mortality in the original SOLVD cohort

As previously reported, among the 2569 patients enrolled in the SOLVD trial, the primary endpoint of all-cause mortality occurred in 40% and 35% of patients in the placebo and the enalapril groups, respectively [hazard ratio (HR) when enalapril was compared with placebo, 0.84; 95% CI 0.74–0.96; P = 0.008).⁷

Enalapril and all-cause mortality in the dose up-titration cohort

Among the 2458 patients included in the current analysis, all-cause mortality occurred in 39% and 34% of patients receiving placebo and enalapril, respectively (HR associated with enalapril use, 0.83; 95% CI 0.73-0.95; P = 0.005).

Enalapril and outcomes within the target dose group

Among patients in the target dose group (n=1444), all-cause mortality occurred in 38% and 33% of patients receiving target dose placebo and target dose enalapril, respectively (HR associated with target dose enalapril, 0.91; 95% CI 0.83–0.99; P=0.029; Table 2 and Figure 2). This association remained unchanged after multivariable

risk adjustment (adjusted HR 0.90; 95% CI 0.82–0.98; P=0.017; $Table\ 2$). Target dose enalapril was also associated with a lower risk of HF hospitalization (adjusted HR 0.75; 95% CI 0.68–0.83; P<0.001), and consequently a lower risk of the combined endpoint of HF hospitalization or all-cause mortality (adjusted HR 0.70; 95% CI 0.60–0.81; P<0.001; $Table\ 2$). Associations of target dose enalapril (vs. target dose placebo) with other outcomes are displayed in $Table\ 2$.

Enalapril and outcomes within the below-target dose group

Among patients in the relatively smaller below-target dose group (n=1014), all-cause mortality occurred in 40% and 35% of patients receiving below-target dose placebo and below-target dose enalapril, respectively (HR associated with below-target dose enalapril, 0.91; 95% CI 0.82–1.01; P=0.068; $Table\ 2$ and $Figure\ 2$). This association remained unchanged after multivariable risk adjustment (adjusted HR 0.90; 95% CI 0.81–1.00; P=0.057; $Table\ 2$). Below-target dose enalapril was also associated with a lower risk of HF hospitalization (adjusted HR 0.79; 95% CI 0.71–0.89; P<0.001) as well as the combined endpoint of HF hospitalization or all-cause mortality (HR 0.68; 95% CI 0.57–0.81; P<0.001; $Table\ 2$). Associations of below-target dose enalapril (vs. below-target dose placebo) with other outcomes are displayed in $Table\ 2$.

Table 1 Baseline characteristics of patients receiving below-target doses vs. target doses of the study drugs in the SOLVD Treatment trial, for the placebo and enalapril groups separately

Below-target dose (n = 486)	Enalapril ($n = 1224$)			
Female " African American 128 (26) 119 (16) <0.001	P-value			
African American 91 (19) 86 (12) <0.001 95 (18) 100 (14) Dose of study drugs (mg/day) 8.8 (±2.3) 2.00 (±0.0) <0.001 8.8 (±2.2) 2.00 (±0.0) Current smoker* 87 (18) 178 (24) 0.014 127 (24) 155 (22) New York Heart Association class I 60 (12) 113 (15) <0.001 63 (12) 110 (16) III 152 (31) 200 (27) 181 (34) 205 (30) IV 22 (5) 7 (1) 9 (2) 7 (1) Past medical history Chronic heart failure aetiology Ischaemic causes 337 (69) 556 (74) 0.118 384 (73) 479 (69) Other causes 54 (11) 62 (8) 59 (11) 71 (10) Unknown causes 95 (20) 130 (17) 85 (16) 146 (21) Acute myocardial infarction 310 (64) 492 (66) 0.474 362 (69) 451 (65) Hypertension 203 (42) 307 (41) 0.800 204 (39) 314 (45) Diabetes mellitus* 135 (28) 159 (26) 0.308 118 (22) 177 (25) Angina pectoris 188 (39) 295 (39) 0.791 199 (38) 247 (36) Atrial fibrillation† 36 (7) 46 (6) 0.386 46 (9) 62 (9) Cardiothoracic ratio >0.5 284 (58) 410 (55) 0.210 307 (58) 402 (58) Clinical findings Pulse (beats/min) 81 (±14) 79 (±13) 0.018 80 (±14) 80 (±13) Systolic blood pressure (mmHg) 75 (±10) 77 (±10) 77 (±10) 77 (±10) 77 (±10) Diastocilc blood pressure (mmHg) 75 (±10) 77 (±10) 0.001 76 (±10) 78 (±10) Weight (kg) 76 (±10) 77 (±9) 0.003 76 (±10) 78 (±10) Serum potassium (mEq/L) 1.3 (±0.32) 1.2 (±0.29) 0.002 1.3 (±0.32) 1.2 (±0.29) Ejection fraction (%) 25 (±7) 25 (±7) 0.608 25 (±7) 25 (±7) Medications Beta-blockers 26 (5) 62 (8) 0.050 41 (8) 59 (9) Digitalis* 305 (63) 541 (72) <0.001 339 (64) 464 (67) Diuretics 3399 (82) 650 (87) 0.021 444 (84) 598 (86) Potassium-sparing diuretics 39 (8) 76 (10) 0.027 46 (9) 68 (10) Calcium channel blockers* 158 (33) 243 (33) 0.993 141 (27) 223 (32) Nitrates*	0.662			
Dose of study drugs (mg/day) 8.8 (±2.3) 20.0 (±0.0) < 0.001 8.8 (±2.2) 20.0 (±0.0) Current smoker* 87 (18) 178 (24) 0.014 127 (24) 155 (22) New York Heart Association class 60 (12) 113 (15) < 0.001 63 (12) 110 (16) II 252 (52) 428 (57) 275 (52) 374 (54) III 152 (31) 200 (27) 181 (34) 205 (30) V 22 (5) 7 (1) 9 (2) 7 (1) Past medical history 7 (1) 62 (8) 59 (11) 71 (10) Ischaemic causes 337 (69) 556 (74) 0.118 384 (73) 479 (69) Other causes 54 (11) 62 (8) 59 (11) 71 (10) Unknown causes 95 (20) 130 (17) 85 (16) 146 (21) Acute myocardial infarction 310 (64) 492 (66) 0.474 362 (69) 451 (65) Hypertension 203 (42) 307 (41) 0.800 204 (39) 314 (45) Diabetes mellitus* 135 (28) 195 (26) 0.508 118 (22) 177 (25) Angina pectoris 188 (39) 295 (39) 0.791 199 (38) 247 (36) Atrial fibrillation* 36 (7) 46 (6) 0.386 46 (9) 62 (9) Cardiothoracic ratio > 0.5 284 (58) 410 (55) 0.210 307 (58) 402 (58) Clinical findings Pulse (beats/min) 81 (±14) 79 (±13) 0.018 80 (±14) 80 (±13) Systolic blood pressure (mmHg) 75 (±10) 77 (±10) <0.001 76 (±10) 78 (±10) Weight (kg) 76 (±10) 77 (±10) <0.001 76 (±10) 78 (±10) Weight (kg) 31 (43) 140 (±3) 0.413 140 (±3) 140 (±3) Serum potassium (mEq/L) 4.3 (±0.47) 4.3 (±0.45) 0.688 4.2 (±0.44) 4.3 (±0.46) Serum potassium (mEq/L) 4.3 (±0.47) 4.3 (±0.45) 0.688 4.2 (±0.44) 4.3 (±0.46) Digitalis* 305 (63) 541 (72) 0.001 339 (64) 464 (67) Diuretics 339 (82) 650 (87) 0.021 444 (84) 598 (86) Potassium-sparing diuretics 319 (8) 76 (10) 0.207 46 (9) 68 (10) Calcium channel blockers* 158 (33) 243 (33) 0.997 141 (17) 223 (32) Nitrates* 226 (47) 312 (42) 0.097 228 (43) 255 (37) 255 (37) Potassium-sparing diuretics 39 (8) 76 (10) 0.007 228 (4	0.634			
Current smoker* 87 (18) 178 (24) 0.014 127 (24) 155 (22) New York Heart Association class I 60 (12) 113 (15) <0.001	0.086			
New York Heart Association class I 60 (12) 113 (15) <0.001 63 (12) 110 (16) III 252 (52) 428 (57) 275 (52) 374 (54) III 152 (31) 200 (27) 181 (34) 205 (30) IV 22 (5) 7 (1) 9 (2) 7 (1) Past medical history Chronic heart failure aetiology Ischaemic causes 337 (69) 556 (74) 0.118 384 (73) 479 (69) Other causes 54 (11) 62 (8) 59 (11) 71 (10) Unknown causes 95 (20) 130 (17) 85 (16) 146 (21) Acute myocardial infarction 310 (64) 492 (66) 0.474 362 (69) 451 (65) Hypertension 203 (42) 307 (41) 0.800 204 (39) 314 (45) Diabetes mellitus 135 (28) 195 (26) 0.508 118 (22) 177 (25) Angina pectoris 188 (39) 295 (39) 0.791 199 (38) 247 (36) Artial fibrillation 3 (67) 46 (6) 0.386 46 (9) 62 (9) Cardiothoracic ratio >0.5 284 (58) 410 (55) 0.210 307 (58) 402 (58) Clinical findings Pulse (beats/min) 81 (±14) 79 (±13) 0.018 80 (±14) 80 (±13) Systolic blood pressure (mmHg) 75 (±10) 77 (±10) <0.001 76 (±10) 78 (±10) Weight (kg) 76 (±10) 77 (±9) 0.003 76 (±9) 77 (±8) Laboratory data Serum sodium (mEq/L) 4.3 (±0.47) 4.3 (±0.45) 0.688 4.2 (±0.44) 4.3 (±0.45) Serum potassium (mEq/L) 4.3 (±0.47) 4.3 (±0.45) 0.688 4.2 (±0.44) 4.3 (±0.45) Serum reratinine (mEq/L) 4.3 (±0.47) 4.3 (±0.45) 0.688 4.2 (±0.44) 4.3 (±0.45) Serum reratinine (mEq/L) 4.3 (±0.47) 4.3 (±0.45) 0.688 4.2 (±0.44) 4.3 (±0.45) Serum reratinine (mEq/L) 4.3 (±0.47) 4.3 (±0.45) 0.688 4.2 (±0.44) 4.3 (±0.45) Serum reratinine (mEq/L) 4.3 (±0.47) 4.3 (±0.45) 0.688 4.2 (±0.44) 4.3 (±0.45) Serum reratinine (mEq/L) 4.3 (±0.47) 4.3 (±0.45) 0.688 4.2 (±0.44) 4.3 (±0.45) Serum reratinine (mEq/L) 4.3 (±0.47) 4.3 (±0.45) 0.688 4.2 (±0.44) 4.3 (±0.45) Serum reratinine (mEq/L) 4.3 (±0.32) 1.2 (±0.29) 0.002 1.3 (±0.32) 1.2 (±0.29) Ejection fraction (%) 25 (±7) 25 (±7) 0.608 25 (±7) 25 (±7) Medications Beta-blockers 26 (5) 62 (8) 0.050 41 (8) 59 (9) Digitalis 305 (63) 541 (72) <0.001 339 (64) 464 (67) Diuretics 399 (82) 650 (87) 0.021 444 (84) 598 (86) Potassium-sparing diuretics 39 (8) 76 (10) 0.207 46 (9) 68 (10) Calcium channel blockers 158 (83) 243 (33)	< 0.001			
I 60 (12) 113 (15) <0.001	0.463			
II				
III	0.083			
IV 22 (S) 7 (T) 9 (2) 7 (T) Past medical history				
Past medical history Chronic heart failure aetiology Ischaemic causes 337 (69) 556 (74) 0.118 384 (73) 479 (69) Other causes 54 (11) 62 (8) 59 (11) 71 (10) Unknown causes 95 (20) 130 (17) 85 (16) 146 (21) Acute myocardial infarction 310 (64) 492 (66) 0.474 362 (69) 451 (65) Hypertension 203 (42) 307 (41) 0.800 204 (39) 314 (45) Diabetes mellitus* 135 (28) 195 (26) 0.508 118 (22) 177 (25) Angina pectoris 188 (39) 295 (39) 0.791 199 (38) 247 (36) Atrial fibrillation† 36 (7) 46 (6) 0.386 46 (9) 62 (9) Cardiothoracic ratio >0.5 284 (58) 410 (55) 0.210 307 (58) 402 (58) Clinical findings Pulse (beats/min) 81 (±14) 79 (±13) 0.018 80 (±14) 80 (±13) Systolic blood pressure (mmHg) 121 (±18) 127 (±16) <0.001 122 (±18) 128 (±17) Diastolic blood pressure (mmHg) 75 (±10) 77 (±10) <0.001 76 (±10) 78 (±10) Weight (kg) 76 (±10) 77 (±9) 0.003 76 (±9) 77 (±8) Laboratory data Serum sodium (mEq/L) 140 (±3) 140 (±3) 0.413 140 (±3) 140 (±3) Serum potassium (mEq/L) 1.3 (±0.32) 1.2 (±0.29) 0.002 1.3 (±0.32) 1.2 (±0.29) Ejection fraction (%) 25 (±7) 25 (±7) 0.608 25 (±7) 25 (±7) Medications Beta-blockers 26 (5) 62 (8) 0.050 41 (8) 59 (9) Digitalis† 305 (63) 541 (72) <0.001 339 (64) 464 (67) Diuretics 3399 (82) 650 (87) 0.021 444 (84) 598 (86) Potassium-sparing diuretics 339 (8) 76 (10) 0.207 46 (9) 68 (10) Calcium channel blockers* 158 (33) 243 (33) 0.993 141 (27) 223 (32) Nitrates* 226 (47) 312 (42) 0.097 228 (43) 255 (37)				
Chronic heart failure aetiology Ischaemic causes 337 (69) 556 (74) 0.118 384 (73) 479 (69) Other causes 54 (11) 62 (8) 59 (11) 71 (10) Cher causes 54 (11) 62 (8) 59 (11) 71 (10) Cher causes 95 (20) 130 (17) 85 (16) 146 (21) Acute myocardial infarction 310 (64) 492 (66) 0.474 362 (69) 451 (65) Chypertension 203 (42) 307 (41) 0.800 204 (39) 314 (45) Diabetes mellitus 135 (28) 195 (26) 0.508 118 (22) 177 (25) Angina pectoris 188 (39) 295 (39) 0.791 199 (38) 247 (36) Atrial fibrillation 36 (7) 46 (6) 0.386 46 (9) 62 (9) Cardiothoracic ratio >0.5 284 (58) 410 (55) 0.210 307 (58) 402 (58) Clinical findings Pulse (beats/min) 81 (±14) 79 (±13) 0.018 80 (±14) 80 (±13) Systolic blood pressure (mmHg) 121 (±18) 127 (±16) <0.001 122 (±18) 128 (±17) Diastolic blood pressure (mmHg) 75 (±10) 77 (±10) <0.001 76 (±10) 78 (±10) 78 (±10) 78 (±9) 0.003 76 (±9) 77 (±8) Cherry data Serum sodium (mEq/L) 1.3 (±0.47) 4.3 (±0.45) 0.688 4.2 (±0.44) 4.3 (±0.46) Serum creatinine (mEq/L) 1.3 (±0.32) 1.2 (±0.29) 0.002 1.3 (±0.32) 1.2 (±0.29) Ejection fraction (%) 25 (±7) 25 (±7) 0.608 25 (±7) 25 (±7) 25 (±7) Digitalis 305 (63) 541 (72) <0.001 339 (64) 444 (67) Cherry data 59 (63) 541 (72) <0.001 339 (64) 444 (67) Cherry data 59 (63) 541 (72) <0.001 339 (64) 444 (67) Cherry data 59 (63) 541 (72) <0.001 339 (64) 444 (67) Cherry data 59 (63) 541 (72) <0.001 339 (64) 444 (67) Cherry data 59 (63) 541 (72) <0.001 339 (64) 444 (67) Cherry data 59 (63) 541 (72) <0.001 339 (64) 444 (67) Cherry data 59 (63) 541 (72) <0.001 339 (64) 444 (67) Cherry data 59 (63) 541 (72) <0.001 339 (64) 444 (67) Cherry data 59 (63) 64 (63) Cherry data 59 (64)				
Ischaemic causes 337 (69) 556 (74) 0.118 384 (73) 479 (69) Other causes 54 (11) 62 (8) 59 (11) 71 (10) Unknown causes 95 (20) 130 (17) 85 (16) 146 (21) Acute myocardial infarction 310 (64) 492 (66) 0.474 362 (69) 451 (65) Hypertension 203 (42) 307 (41) 0.800 204 (39) 314 (45) Diabetes mellitus* 135 (28) 195 (26) 0.508 118 (22) 177 (25) Angina pectoris 188 (39) 295 (39) 0.791 199 (38) 247 (36) Atrial fibrillation† 36 (7) 46 (6) 0.386 46 (9) 62 (9) Cardiothoracic ratio > 0.5 284 (58) 410 (55) 0.210 307 (58) 402 (58) Clinical findings Pulse (beats/min) 81 (±14) 79 (±13) 0.018 80 (±14) 80 (±13) Systolic blood pressure (mmHg) 121 (±18) 127 (±16) <0.001 122 (±18) 128 (±17) Diastolic blood pressure (mmHg) 75 (±10) 77 (±10) <0.001 76 (±10) 78 (±10) Weight (kg) 76 (±10) 77 (±9) 0.003 76 (±9) 77 (±8) Laboratory data Serum sodium (mEq/L) 140 (±3) 140 (±3) 0.413 140 (±3) 140 (±3) Serum creatinine (mEq/L) 4.3 (±0.47) 4.3 (±0.45) 0.688 4.2 (±0.44) 4.3 (±0.46) Serum creatinine (mEq/L) 1.3 (±0.32) 1.2 (±0.29) 0.002 1.3 (±0.32) 1.2 (±0.29) Ejection fraction (%) 25 (±7) 25 (±7) 0.608 25 (±7) 25 (±7) Medications Beta-blockers 26 (5) 62 (8) 0.050 41 (8) 59 (9) Digitalis† 305 (63) 541 (72) <0.001 339 (64) 464 (67) Diuretics 3399 (82) 650 (87) 0.021 44 (48) 59 (86) Potassium-sparing diuretics 39 (8) 76 (10) 0.207 46 (9) 68 (10) Calcium channel blockers* 158 (33) 243 (33) 0.993 141 (27) 223 (32) Nitrates† 226 (47) 312 (42) 0.097 228 (43) 255 (37)				
Other causes 54 (11) 62 (8) 59 (11) 71 (10) Unknown causes 95 (20) 130 (17) 85 (16) 146 (21) Acute myocardial infarction 310 (64) 492 (66) 0.474 362 (69) 451 (65) Hypertension 203 (42) 307 (41) 0.800 204 (39) 314 (45) Diabetes mellitus* 135 (28) 195 (26) 0.508 118 (22) 177 (25) Angina pectoris 188 (39) 295 (39) 0.791 199 (38) 247 (36) Atrial fibrillation† 36 (7) 46 (6) 0.386 46 (9) 62 (9) Cardiothoracic ratio > 0.5 284 (58) 410 (55) 0.210 307 (58) 402 (58) Clinical findings Pulse (beats/min) 81 (±14) 79 (±13) 0.018 80 (±14) 80 (±13) Systolic blood pressure (mmHg) 121 (±18) 127 (±16) < 0.001 122 (±18) 128 (±17) Diastolic blood pressure (mmHg) 75 (±10) 77 (±10) < 0.001 76 (±10) 78 (±10) Weight (kg) 76 (±10) 77 (±9) 0.003 76 (±9) 77 (±8) Laboratory data Serum sodium (mEq/L) 140 (±3) 140 (±3) 0.413 140 (±3) 140 (±3) Serum potassium (mEq/L) 1.3 (±0.32) 1.2 (±0.29) 0.002 1.3 (±0.32) 1.2 (±0.29) Ejection fraction (%) 25 (±7) 25 (±7) 0.608 25 (±7) 25 (±7) Medications Beta-blockers 26 (5) 62 (8) 0.050 41 (8) 59 (9) Digitalis* 305 (63) 541 (72) < 0.001 339 (64) 464 (67) Diuretics 39 (8) 76 (10) 0.207 46 (9) 68 (10) Calcium channel blockers* 158 (33) 243 (33) 0.993 141 (27) 223 (32) Nitrates*				
Unknown causes 95 (20) 130 (17) 85 (16) 146 (21) Acute myocardial infarction 310 (64) 492 (66) 0.474 362 (69) 451 (65) Hypertension 203 (42) 307 (41) 0.800 204 (39) 314 (45) Diabetes mellitus* 135 (28) 195 (26) 0.508 118 (22) 177 (25) Angina pectoris 188 (39) 295 (39) 0.791 199 (38) 247 (36) Atrial fibrillation† 36 (7) 46 (6) 0.386 46 (9) 62 (9) Cardiothoracic ratio >0.5 284 (58) 410 (55) 0.210 307 (58) 402 (58) Clinical findings Pulse (beats/min) 81 (±14) 79 (±13) 0.018 80 (±14) 80 (±13) Systolic blood pressure (mmHg) 121 (±18) 127 (±16) <0.001 122 (±18) 128 (±17) Diastolic blood pressure (mmHg) 75 (±10) 77 (±10) <0.001 76 (±10) 78 (±10) Weight (kg) 76 (±10) 77 (±9) 0.003 76 (±9) 77 (±8) Laboratory data Serum sodium (mEq/L) 1.3 (±0.47) 4.3 (±0.45) 0.688 4.2 (±0.44) 4.3 (±0.46) Serum creatinine (mEq/L) 1.3 (±0.32) 1.2 (±0.29) 0.002 1.3 (±0.32) 1.2 (±0.29) Ejection fraction (%) 25 (±7) 25 (±7) 0.608 25 (±7) 25 (±7) Medications Beta-blockers 26 (5) 62 (8) 0.050 41 (8) 59 (9) Digitalis† 305 (63) 541 (72) <0.001 339 (64) 464 (67) Diuretics 3399 (82) 650 (87) 0.021 444 (84) 598 (86) Potassium-sparing diuretics 39 (8) 76 (10) 0.207 46 (9) 68 (10) Calcium channel blockers* 158 (33) 243 (33) 0.993 141 (27) 223 (32) Nitrates† 226 (47) 312 (42) 0.097 228 (43) 255 (37)	0.095			
Unknown causes 95 (20) 130 (17) 85 (16) 146 (21) Acute myocardial infarction 310 (64) 492 (66) 0.474 362 (69) 451 (65) Hypertension 203 (42) 307 (41) 0.800 204 (39) 314 (45) Diabetes mellitus* 135 (28) 195 (26) 0.508 118 (22) 177 (25) Angina pectoris 188 (39) 295 (39) 0.791 199 (38) 247 (36) Atrial fibrillation† 36 (7) 46 (6) 0.386 46 (9) 62 (9) Cardiothoracic ratio >0.5 284 (58) 410 (55) 0.210 307 (58) 402 (58) Clinical findings Pulse (beats/min) 81 (±14) 79 (±13) 0.018 80 (±14) 80 (±13) Systolic blood pressure (mmHg) 121 (±18) 127 (±16) <0.001 122 (±18) 128 (±17) Diastolic blood pressure (mmHg) 75 (±10) 77 (±10) <0.001 76 (±10) 78 (±10) Weight (kg) 76 (±10) 77 (±9) 0.003 76 (±9) 77 (±8) Laboratory data Serum sodium (mEq/L) 13 (±0.32) 1.2 (±0.29) 0.002 1.3 (±0.32) 1.2 (±0.29) Ejection fraction (%) 25 (±7) 25 (±7) 0.608 25 (±7) 25 (±7) Medications Beta-blockers 26 (5) 62 (8) 0.050 41 (8) 59 (9) Digitalis† 305 (63) 541 (72) <0.001 339 (64) 464 (67) Diuretics 3399 (82) 650 (87) 0.021 444 (84) 598 (86) Potassium-sparing diuretics 39 (8) 76 (10) 0.207 46 (9) 68 (10) Calcium channel blockers* 158 (33) 243 (33) 0.993 141 (27) 223 (32) Nitrates† 226 (47) 312 (42) 0.097 228 (43) 255 (37)				
Acute myocardial infarction 310 (64) 492 (66) 0.474 362 (69) 451 (65) Hypertension 203 (42) 307 (41) 0.800 204 (39) 314 (45) Diabetes mellitus* 135 (28) 195 (26) 0.508 118 (22) 177 (25) Angina pectoris 188 (39) 295 (39) 0.791 199 (38) 247 (36) Atrial fibrillation† 36 (7) 46 (6) 0.386 46 (9) 62 (9) Cardiothoracic ratio >0.5 284 (58) 410 (55) 0.210 307 (58) 402 (58) Clinical findings Pulse (beats/min) 81 (±14) 79 (±13) 0.018 80 (±14) 80 (±13) Systolic blood pressure (mmHg) 121 (±18) 127 (±16) <0.001 122 (±18) 128 (±17) Diastolic blood pressure (mmHg) 75 (±10) 77 (±10) <0.001 76 (±10) 78 (±10) 77 (±8) Laboratory data Serum sodium (mEq/L) 140 (±3) 140 (±3) 0.413 140 (±3) 140 (±3) Serum potassium (mEq/L) 1.3 (±0.32) 1.2 (±0.29) 0.002 1.3 (±0.32) 1.2 (±0.29) Ejection fraction (%) 25 (±7) 25 (±7) 0.608 25 (±7) 25 (±7) Medications Beta-blockers 26 (5) 62 (8) 0.050 41 (8) 59 (9) Election claim channel blockers* 158 (33) 243 (33) 0.993 141 (27) 223 (32) Nitrates† 226 (47) 312 (42) 0.097 228 (43) 255 (37)				
Hypertension 203 (42) 307 (41) 0.800 204 (39) 314 (45)	0.168			
Angina pectoris 188 (39) 295 (39) 0.791 199 (38) 247 (36) Atrial fibrillation 36 (7) 46 (6) 0.386 46 (9) 62 (9) Cardiothoracic ratio > 0.5 284 (58) 410 (55) 0.210 307 (58) 402 (58) Clinical findings Pulse (beats/min) 81 (±14) 79 (±13) 0.018 80 (±14) 80 (±13) Systolic blood pressure (mmHg) 121 (±18) 127 (±16) <0.001 122 (±18) 128 (±17) Diastolic blood pressure (mmHg) 75 (±10) 77 (±10) <0.001 76 (±10) 78 (±10) Weight (kg) 76 (±10) 77 (±9) 0.003 76 (±9) 77 (±8) Laboratory data Serum sodium (mEq/L) 140 (±3) 140 (±3) 0.413 140 (±3) 140 (±3) Serum potassium (mEq/L) 1.3 (±0.32) 1.2 (±0.29) 0.002 1.3 (±0.32) 1.2 (±0.29) Ejection fraction (%) 25 (±7) 25 (±7) 0.608 25 (±7) 25 (±7) Medications Beta-blockers 26 (5) 62 (8) 0.050 41 (8) 59 (9) Digitalis Diuretics 3399 (82) 650 (87) 0.021 444 (84) 598 (86) Potassium-sparing diuretics 39 (8) 76 (10) 0.207 46 (9) 68 (10) Calcium channel blockers 158 (33) 243 (33) 0.993 141 (27) 223 (32) Nitrates Nitrates 26 (47) 312 (42) 0.097 228 (43) 255 (37)	0.023			
Angina pectoris 188 (39) 295 (39) 0.791 199 (38) 247 (36) Atrial fibrillation 36 (7) 46 (6) 0.386 46 (9) 62 (9) Cardiothoracic ratio > 0.5 284 (58) 410 (55) 0.210 307 (58) 402 (58) Clinical findings Pulse (beats/min) 81 (±14) 79 (±13) 0.018 80 (±14) 80 (±13) Systolic blood pressure (mmHg) 121 (±18) 127 (±16) <0.001 122 (±18) 128 (±17) Diastolic blood pressure (mmHg) 75 (±10) 77 (±10) <0.001 76 (±10) 78 (±10) Weight (kg) 76 (±10) 77 (±9) 0.003 76 (±9) 77 (±8) Laboratory data Serum sodium (mEq/L) 140 (±3) 140 (±3) 0.413 140 (±3) 140 (±3) Serum potassium (mEq/L) 1.3 (±0.32) 1.2 (±0.29) 0.002 1.3 (±0.32) 1.2 (±0.29) Ejection fraction (%) 25 (±7) 25 (±7) 0.608 25 (±7) 25 (±7) Medications Beta-blockers 26 (5) 62 (8) 0.050 41 (8) 59 (9) Digitalis Diuretics 3399 (82) 650 (87) 0.021 444 (84) 598 (86) Potassium-sparing diuretics 39 (8) 76 (10) 0.207 46 (9) 68 (10) Calcium channel blockers 158 (33) 243 (33) 0.993 141 (27) 223 (32) Nitrates Nitrates 26 (47) 312 (42) 0.097 228 (43) 255 (37)	0.212			
Atrial fibrillation† 36 (7) 46 (6) 0.386 46 (9) 62 (9) Cardiothoracic ratio > 0.5 284 (58) 410 (55) 0.210 307 (58) 402 (58) Clinical findings Pulse (beats/min) 81 (±14) 79 (±13) 0.018 80 (±14) 80 (±13) Systolic blood pressure (mmHg) 121 (±18) 127 (±16) < 0.001 122 (±18) 128 (±17) Diastolic blood pressure (mmHg) 75 (±10) 77 (±10) < 0.001 76 (±10) 78 (±10) Weight (kg) 76 (±10) 77 (±9) 0.003 76 (±9) 77 (±8) Laboratory data Serum sodium (mEq/L) 140 (±3) 140 (±3) 0.413 140 (±3) 140 (±3) Serum potassium (mEq/L) 4.3 (±0.47) 4.3 (±0.45) 0.688 4.2 (±0.44) 4.3 (±0.46) Serum creatinine (mEq/L) 1.3 (±0.32) 1.2 (±0.29) 0.002 1.3 (±0.32) 1.2 (±0.29) Ejection fraction (%) 25 (±7) 25 (±7) 0.608 25 (±7) 25 (±7) Medications Beta-blockers 26 (5) 62 (8) 0.050 41 (8) 59 (9) Digitalis† 305 (63) 541 (72) < 0.001 339 (64) 464 (67) Diuretics 3399 (82) 650 (87) 0.021 444 (84) 598 (86) Potassium-sparing diuretics 39 (8) 76 (10) 0.207 46 (9) 68 (10) Calcium channel blockers* 158 (33) 243 (33) 0.993 141 (27) 223 (32) Nitrates† 226 (47) 312 (42) 0.097 228 (43) 255 (37)	0.428			
Cardiothoracic ratio >0.5	0.905			
Clinical findings Pulse (beats/min) 81 (±14) 79 (±13) 0.018 80 (±14) 80 (±13) Systolic blood pressure (mmHg) 121 (±18) 127 (±16) <0.001 122 (±18) 128 (±17) Diastolic blood pressure (mmHg) 75 (±10) 77 (±10) <0.001 76 (±10) 78 (±10) Weight (kg) 76 (±10) 77 (±9) 0.003 76 (±9) 77 (±8) Laboratory data Serum sodium (mEq/L) 140 (±3) 140 (±3) 0.413 140 (±3) 140 (±3) Serum potassium (mEq/L) 4.3 (±0.47) 4.3 (±0.45) 0.688 4.2 (±0.44) 4.3 (±0.46) Serum creatinine (mEq/L) 1.3 (±0.32) 1.2 (±0.29) 0.002 1.3 (±0.32) 1.2 (±0.29) Ejection fraction (%) 25 (±7) 25 (±7) 0.608 25 (±7) 25 (±7) Medications Beta-blockers 26 (5) 62 (8) 0.050 41 (8) 59 (9) Digitalis† 305 (63) 541 (72) <0.001 339 (64) 464 (67) Diuretics 3399 (82) 650 (87) 0.021 444 (84) 598 (86) Potassium-sparing diuretics 39 (8) 76 (10) 0.207 46 (9) 68 (10) Calcium channel blockers* 158 (33) 243 (33) 0.993 141 (27) 223 (32) Nitrates† 226 (47) 312 (42) 0.097 228 (43) 255 (37)	0.892			
Pulse (beats/min) 81 (±14) 79 (±13) 0.018 80 (±14) 80 (±13) Systolic blood pressure (mmHg) 121 (±18) 127 (±16) <0.001 122 (±18) 128 (±17) Diastolic blood pressure (mmHg) 75 (±10) 77 (±10) <0.001 76 (±10) 78 (±10) Weight (kg) 76 (±10) 77 (±9) 0.003 76 (±9) 77 (±8) Laboratory data Serum sodium (mEq/L) 140 (±3) 140 (±3) 0.413 140 (±3) 140 (±3) Serum potassium (mEq/L) 4.3 (±0.47) 4.3 (±0.45) 0.688 4.2 (±0.44) 4.3 (±0.46) Serum creatinine (mEq/L) 1.3 (±0.32) 1.2 (±0.29) 0.002 1.3 (±0.32) 1.2 (±0.29) Ejection fraction (%) 25 (±7) 25 (±7) 0.608 25 (±7) 25 (±7) Medications Beta-blockers 26 (5) 62 (8) 0.050 41 (8) 59 (9) Digitalis [†] 305 (63) 541 (72) <0.001 339 (64) 464 (67) Diuretics 3399 (82) 650 (87) 0.021 444 (84) 598 (86) Potassium-sparing diuretics 39 (8) 76 (10) 0.207 46 (9) 68 (10) Calcium channel blockers* 158 (33) 243 (33) 0.993 141 (27) 223 (32) Nitrates [†] 226 (47) 312 (42) 0.097 228 (43) 255 (37)				
Systolic blood pressure (mmHg) 121 (±18) 127 (±16) <0.001 122 (±18) 128 (±17) Diastolic blood pressure (mmHg) 75 (±10) 77 (±10) <0.001 76 (±10) 78 (±10) 78 (±10) Weight (kg) 76 (±10) 77 (±9) 0.003 76 (±9) 77 (±8) Diaptory data Serum sodium (mEq/L) 140 (±3) 140 (±3) 0.413 140 (±3) 140 (±3) 140 (±3) Serum potassium (mEq/L) 4.3 (±0.47) 4.3 (±0.45) 0.688 4.2 (±0.44) 4.3 (±0.46) Serum creatinine (mEq/L) 1.3 (±0.32) 1.2 (±0.29) 0.002 1.3 (±0.32) 1.2 (±0.29) Ejection fraction (%) 25 (±7) 25 (±7) 0.608 25 (±7) 25 (±7) Digitalis† 305 (63) 541 (72) <0.001 339 (64) 464 (67) Diuretics 3399 (82) 650 (87) 0.021 444 (84) 598 (86) Potassium-sparing diuretics 39 (8) 76 (10) 0.207 46 (9) 68 (10) Calcium channel blockers* 158 (33) 243 (33) 0.993 141 (27) 223 (32) Nitrates† 226 (47) 312 (42) 0.097 228 (43) 255 (37)	0.579			
Diastolic blood pressure (mmHg) 75 (±10) 77 (±10) <0.001 76 (±10) 78 (±10) 78 (±10) Weight (kg) 76 (±10) 77 (±9) 0.003 76 (±9) 77 (±8) Laboratory data	< 0.001			
Weight (kg) 76 (\pm 10) 77 (\pm 9) 0.003 76 (\pm 9) 77 (\pm 8) Laboratory data Serum sodium (mEq/L) 140 (\pm 3) 140 (\pm 3) 0.413 140 (\pm 3) 140 (\pm 3) Serum potassium (mEq/L) 4.3 (\pm 0.47) 4.3 (\pm 0.45) 0.688 4.2 (\pm 0.44) 4.3 (\pm 0.46) Serum creatinine (mEq/L) 1.3 (\pm 0.32) 1.2 (\pm 0.29) 0.002 1.3 (\pm 0.32) 1.2 (\pm 0.29) Ejection fraction (%) 25 (\pm 7) 25 (\pm 7) 0.608 25 (\pm 7) 25 (\pm 7) Medications Beta-blockers 26 (5) 62 (8) 0.050 41 (8) 59 (9) Digitalis † 305 (63) 541 (72) <0.001 339 (64) 464 (67) Diuretics 3399 (82) 650 (87) 0.021 444 (84) 598 (86) Potassium-sparing diuretics 39 (8) 76 (10) 0.207 46 (9) 68 (10) Calcium channel blockers * 158 (33) 243 (33) 0.993 141 (27) 223 (32) Nitrates † 226 (47) 312 (42) 0.097 228 (43) 255 (37)	< 0.001			
Laboratory data Serum sodium (mEq/L) 140 (\pm 3) 140 (\pm 3) 0.413 140 (\pm 3) 140 (\pm 3) Serum potassium (mEq/L) 4.3 (\pm 0.47) 4.3 (\pm 0.45) 0.688 4.2 (\pm 0.44) 4.3 (\pm 0.46) Serum creatinine (mEq/L) 1.3 (\pm 0.32) 1.2 (\pm 0.29) 0.002 1.3 (\pm 0.32) 1.2 (\pm 0.29) Ejection fraction (%) 25 (\pm 7) 25 (\pm 7) 0.608 25 (\pm 7) 25 (\pm 7) Medications Beta-blockers 26 (5) 62 (8) 0.050 41 (8) 59 (9) Digitalis† 305 (63) 541 (72) <0.001 339 (64) 464 (67) Diuretics 3399 (82) 650 (87) 0.021 444 (84) 598 (86) Potassium-sparing diuretics 39 (8) 76 (10) 0.207 46 (9) 68 (10) Calcium channel blockers* 158 (33) 243 (33) 0.993 141 (27) 223 (32) Nitrates† 226 (47) 312 (42) 0.097 228 (43) 255 (37)	0.049			
$\begin{array}{cccccccccccccccccccccccccccccccccccc$				
Serum potassium (mEq/L) 4.3 (± 0.47) 4.3 (± 0.45) 0.688 4.2 (± 0.44) 4.3 (± 0.46) Serum creatinine (mEq/L) 1.3 (± 0.32) 1.2 (± 0.29) 0.002 1.3 (± 0.32) 1.2 (± 0.29) Ejection fraction (%) 25 (± 7) 25 (± 7) 0.608 25 (± 7) 25 (± 7) 25 (± 7) Medications Beta-blockers 26 (5) 62 (8) 0.050 41 (8) 59 (9) Digitalis † 305 (63) 541 (72) <0.001 339 (64) 464 (67) Diuretics 3399 (82) 650 (87) 0.021 444 (84) 598 (86) Potassium-sparing diuretics 39 (8) 76 (10) 0.207 46 (9) 68 (10) Calcium channel blockers * 158 (33) 243 (33) 0.993 141 (27) 223 (32) Nitrates † 226 (47) 312 (42) 0.097 228 (43) 255 (37)	0.195			
Serum creatinine (mEq/L)	0.334			
Ejection fraction (%) $25 (\pm 7)$ $25 (\pm 7)$ 0.608 $25 (\pm 7)$ $25 (\pm 7)$ Medications Beta-blockers $26 (5)$ $62 (8)$ 0.050 $41 (8)$ $59 (9)$ Digitalis† $305 (63)$ $541 (72)$ <0.001 $339 (64)$ $464 (67)$ Diuretics $3399 (82)$ $650 (87)$ 0.021 $444 (84)$ $598 (86)$ Potassium-sparing diuretics $39 (8)$ $76 (10)$ 0.207 $46 (9)$ $68 (10)$ Calcium channel blockers* $158 (33)$ $243 (33)$ 0.993 $141 (27)$ $223 (32)$ Nitrates† $226 (47)$ $312 (42)$ 0.097 $228 (43)$ $255 (37)$	0.033			
Medications 26 (5) 62 (8) 0.050 41 (8) 59 (9) Digitalis† 305 (63) 541 (72) <0.001	0.714			
Beta-blockers 26 (5) 62 (8) 0.050 41 (8) 59 (9) Digitalis† 305 (63) 541 (72) <0.001	0.7 1 1			
Digitalis† 305 (63) 541 (72) <0.001	0.652			
Diuretics 3399 (82) 650 (87) 0.021 444 (84) 598 (86) Potassium-sparing diuretics 39 (8) 76 (10) 0.207 46 (9) 68 (10) Calcium channel blockers* 158 (33) 243 (33) 0.993 141 (27) 223 (32) Nitrates† 226 (47) 312 (42) 0.097 228 (43) 255 (37)	0.369			
Potassium-sparing diuretics 39 (8) 76 (10) 0.207 46 (9) 68 (10) Calcium channel blockers* 158 (33) 243 (33) 0.993 141 (27) 223 (32) Nitrates† 226 (47) 312 (42) 0.097 228 (43) 255 (37)	0.373			
Calcium channel blockers* 158 (33) 243 (33) 0.993 141 (27) 223 (32) Nitrates† 226 (47) 312 (42) 0.097 228 (43) 255 (37)	0.528			
Nitrates [†] 226 (47) 312 (42) 0.097 228 (43) 255 (37)	0.043			
	0.043			
A = A = A = A = A = A = A = A = A = A =	0.673			
Potassium supplements 233 (48) 369 (49) 0.633 262 (50) 360 (52)	0.466			
	0.553			
Anti-coagulants 93 (19) 110 (15) 0.040 87 (17) 106 (15) Anti-platelets 189 (39) 230 (31) 0.003 203 (38) 203 (29)	0.333			

Values are mean ($\pm SD$) or numbers and proportion of patients (%).

Target dose and outcomes within the enalapril group

Among patients in the enalapril group (n = 1224), all-cause mortality occurred in 35% and 33% of patients receiving below-target

dose enalapril and target dose enalapril, respectively (HR associated with target dose enalapril, 0.89; 95% CI 0.74–1.09; P=0.26, Table 3). Multivariable-adjusted HR for this association was 1.01 (95% CI 0.82–1.24; P=0.95; Table 3 and Figure 3). HR adjusted for baseline systolic blood pressure and serum creatinine, the

^{*}P-value <0.05, when patients in the below-target dose enalapril group were compared with those in the below-target dose placebo group.

 $^{^{\}dagger}$ P-value <0.05, when patients in the target dose enalapril group were compared with those in the target dose placebo group.

Table 2 Outcomes by randomization to placebo vs. enalapril in the SOLVD Treatment trial, separately in the target and below-target dose groups

	Target dos	e(n = 1444)							
	Events (%)			Hazard ratio (95% CI); P-value					
	Placebo (n = 748)	Enalapril (n = 696)	ARDa	Unadjusted	Age, sex, race adjusted	Multivariable adjusted ^b			
Mortality									
All-cause	287 (38%)	233 (33%)	-5%	0.91 (0.83 $-$ 0.99); $P = 0.029$	0.91 (0.83 $-$ 0.99); $P = 0.033$	$0.90 \ (0.82 - 0.98)$ $P = 0.017$			
Cardiovascular	257 (34%)	207 (30%)	-4%	0.91 (0.83-0.99); $P = 0.032$	0.91 (0.83-0.99); $P = 0.034$	0.90 (0.81 - 0.98) $P = 0.020$			
Heart failure	97 (13%)	82 (12%)	-1%	0.92 (0.80-1.07); $P = 0.286$	0.93 (0.80-1.07); $P = 0.296$	0.91 (0.78 - 1.06) $P = 0.236$			
Hospitalization									
All-cause	556 (74%)	474 (68%)	-6%	0.88 (0.83–0.93); P < 0.001	0.88 (0.83–0.93); P < 0.001	0.87 (0.82–0.93) P < 0.001			
Cardiovascular	470 (63%)	386 (56%)	-7%	0.88 (0.82–0.94); P < 0.001	0.88 (0.82–0.94); P < 0.001	0.87 (0.81–0.93) P < 0.001			
Heart failure	270 (36%)	172 (25%)	-11%	0.78 (0.71–0.86); P < 0.001	0.77 (0.70–0.85); P < 0.001	0.75 (0.68–0.83) P < 0.001			
Combined endpoint of heart failure hospitalization or all-cause mortality	415 (55%)	322 (46%)	-9%	0.74 (0.64–0.85); P < 0.001	0.73 (0.63–0.85); P < 0.001	0.70 (0.60–0.81 P < 0.001			
	Below-target dose (n = 1014)								
	Events (%)			Hazard ratio (95% CI); P-value					
	Placebo (n = 486)	Enalapril (n = 528)	ARD ^a	Unadjusted	Age, sex, race adjusted	M ultivariable adjusted ^b			
Mortality									
All-cause	196 (40%)	185 (35%)	-5%	0.91 (0.82-1.01); $P = 0.068$	0.92 (0.83-1.01); $P = 0.091$	0.90 (0.81 - 1.00) $P = 0.057$			
Cardiovascular	178 (37%)	163 (31%)	-6%	0.90 (0.81-1.00); $P = 0.047$	0.90 (0.81-1.01); $P = 0.064$	0.89 (0.80 - 0.99) $P = 0.039$			
Heart failure	66 (14%)	59 (11%)	-3%	0.89 (0.75-1.06); $P = 0.183$	0.91 (0.76-1.09); $P = 0.301$	0.91 (0.75 - 1.10) $P = 0.310$			
Hospitalization									
All-cause	365 (75%)	375 (71%)	-4%	0.92 (0.86-0.99); $P = 0.022$	0.92 (0.86-0.99); $P = 0.024$	0.93 (0.86 - 1.00) $P = 0.054$			
Cardiovascular	308 (63%)	302 (57%)	-6%	0.90 (0.83 $-$ 0.98); $P = 0.011$	0.90 (0.83-0.97); $P = 0.009$	0.89 (0.82 - 0.97) $P = 0.008$			
Heart failure	181 (37%)	140 (27%)	-10%	0.79 (0.71–0.89); P < 0.001	0.80 (0.72-0.90); P < 0.001	0.79 (0.71–0.89) P < 0.001			
						0.68 (0.57-0.81			

ARD, absolute risk difference; CI, confidence interval.

two characteristics that were used to determine blind up-titration suitability, was 0.97 (95% CI 0.80-1.18; P=0.76). Target dose enalapril was not associated with the combined endpoint of HF hospitalization or all-cause mortality (HR 1.04; 95% CI 0.87-1.23; P=0.70; Table 3). Associations of target dose enalapril (vs. below-target dose enalapril) with other outcomes are displayed in Table 3.

Target dose and outcomes within the placebo group

Among patients in the placebo group (n = 1234), all-cause mortality occurred in 40% and 38% of patients receiving below-target dose placebo and target dose placebo, respectively (HR associated with target dose placebo, 0.91; 95% CI 0.76–1.09; P = 0.28; Table 3).

 $^{^{\}rm a}\textsc{Estimated}$ by subtracting event rates in the enalapril group from those in the placebo group.

^bAdjusted for all variables included in *Table 1*.

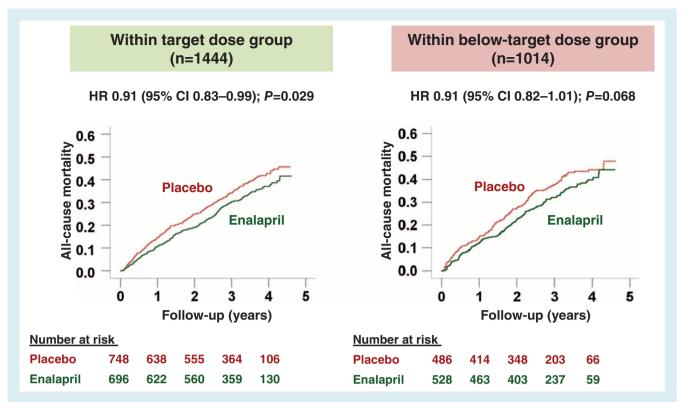


Figure 2 Kaplan–Meier plots for all-cause mortality in patients with heart failure and left ventricular ejection fraction ≤35% in the SOLVD Treatment trial, by randomization to enalapril or placebo, separately within the below-target and target dose groups. HR, hazard ratio; Cl, confidence interval.

Multivariable-adjusted HR for this association was 0.96 (95% CI 0.79–1.16; P=0.67; Table 3 and Figure 3). As observed in the enalapril group, HR adjusted for baseline systolic blood pressure and serum creatinine was similar to that observed after multivariable adjustment (HR 0.98; 95% CI 0.81–1.18; P=0.79). Associations of target dose placebo (vs. below-target dose placebo) with other outcomes are displayed in Table 3.

Associations with total number of hospitalizations

Among the 2458 patients included in the current analysis, patients in the enalapril group had 32% fewer HF hospitalizations (634 vs. 931 in the placebo group; P < 0.001; *Table 4*). There was no difference in total number of hospitalizations between the two dose groups receiving enalapril or placebo (*Table 4*).

Target dose and outcomes in SOLVD, ATLAS, NETWORK, and HEAAL

The design, name and dose of study drugs, demographics, and key outcomes data of the current study and the randomized controlled trials (RCTs) of higher (vs. lower) doses of ACE inhibitors or angiotensin II receptor blockers (ARBs) are presented in *Table 5*. In none of these RCTs did high dose reduce the risk of death

(*Table 5*).^{9–11} The composite endpoint of mortality or HF hospitalization was significantly reduced in two of these trials and both were driven by a reduction in the risk of HF hospitalization.^{9,11} The point estimate for risk reduction for HF hospitalization in the ATLAS trial was not provided,⁹ and in the HEAAL trial there was a significant but modest 1% reduction in HF hospitalization per 100 patient-years of follow-up in the high-dose losartan group.¹¹

Discussion

Findings from this post hoc analysis of the SOLVD data demonstrate that enalapril (vs. placebo) use was associated with a similar lower risk of mortality separately in the below-target and target dose groups, and that the magnitude of the absolute risk reduction in these two dose groups was similar to that observed in the main trial. When we examined the association of target (vs. below-target) dose with mortality, we found similar modest non-significant unadjusted associations in both placebo and enalapril groups reflecting selection bias and blind up-titration of the study drugs. This lack of evidence of greater mortality benefit from higher target dose observed in our study is generally consistent with findings from previous RCTs comparing target (vs. below-target) dose of ACE inhibitors or ARBs. 9–11 The lower risk of combined endpoints observed in some of these trials was driven primarily by a modest reduction in HF hospitalization. Taken

Table 3 Outcomes by below-target vs. target doses of the study drugs in the SOLVD Treatment trial, separately in the enalapril and placebo groups

	Enalapril ($n = 1224$)								
	Events (%)			Hazard ratio (95% CI); P-value					
	Below-target dose (n = 528)	Target dose (n = 696)	ARDa	Unadjusted	Age, sex, race adjusted	M ultivariable adjusted ^b			
Mortality									
All-cause	185 (35%)	233 (33%)	-2%	0.89 (0.74-1.09); $P = 0.257$	0.91 (0.75 $-$ 1.10); $P = 0.325$	1.01 (0.82 - 1.24) $P = 0.947$			
Cardiovascular	163 (31%)	207 (30%)	-1%	0.90 (0.74-1.11); $P = 0.326$	0.92 (0.75-1.13); $P = 0.403$	1.02 (0.83 - 1.27) $P = 0.827$			
Heart failure	59 (11%)	82 (12%)	+1%	0.97 (0.69-1.35); $P = 0.838$	0.98 (0.70-1.37); $P = 0.916$	1.22 (0.85 - 1.74) $P = 0.286$			
Hospitalization									
All-cause	375 (71%)	474 (68%)	-3%	0.87 (0.76-0.99); $P = 0.037$	0.87 (0.76-1.00); $P = 0.048$	0.91 (0.78-1.05) P = 0.173			
Cardiovascular	302 (57%)	386 (56%)	-1%	0.90 (0.78-1.05); $P = 0.175$	0.90 (0.78 $-$ 1.05); $P = 0.191$	0.94 (0.81-1.11 $P = 0.478$			
Heart failure	140 (27%)	172 (25%)	-2%	0.88 (0.70-1.10); $P = 0.264$	0.90 (0.72 $-$ 1.12); $P = 0.348$	0.99 (0.78-1.25) $P = 0.899$			
Combined endpoint of heart failure hospitalization or all-cause mortality	249 (47%)	322 (46%)	-1%	0.92 (0.78–1.09); P = 0.346	0.94 (0.80-1.11); $P = 0.485$	1.04 (0.87 - 1.23) $P = 0.695$			
	Placebo (n = 1234)								
	Events (%)			Hazard ratio (95% CI); P-value					
	Below-target dose (n = 486)	Target dose (n = 748)	ARD ^a	Unadjusted	Age, sex, race adjusted	Multivariable adjusted ^b			
M =									
Mortality All-cause	196 (40%)	287 (38%)	-2%	0.91 (0.76–1.09); P = 0.284	0.92 (0.76–1.10); P = 0.349	0.96 (0.79–1.16) P = 0.666			
Cardiovascular	178 (37%)	257 (34%)	-3%	0.89 (0.74-1.08); P = 0.250	0.91 (0.75-1.11); $P = 0.347$	0.94 (0.77 - 1.16) $P = 0.579$			
Heart failure	66 (14%)	97 (13%)	-1%	0.91 (0.66-1.24); $P = 0.530$	0.95 (0.69-1.30); $P = 0.732$	1.17 (0.82 $-$ 1.66 P = 0.381			
Hospitalization				. 0.300		. 3.551			
All-cause	365 (75%)	556 (74%)	-1%	0.95 (0.83-1.08); $P = 0.425$	0.95 (0.83-1.09); $P = 0.447$	1.00 (0.86 - 1.15) $P = 0.947$			
Cardiovascular	308 (63%)	470 (63%)	0%	0.95 (0.82-1.10); $P = 0.481$	0.94 (0.81-1.09); $P = 0.399$	0.99 (0.84-1.15) $P = 0.845$			
Heart failure	181 (37%)	270 (36%)	-1%	0.92 (0.76-1.11); $P = 0.357$	0.93 (0.77–1.13); $P = 0.454$	1.03 (0.84 - 1.26) $P = 0.772$			
Combined endpoint of heart failure	285 (59%)	415 (56%)	-3%	0.89 (0.77–1.04);	0.89 (0.77–1.04);	0.93 (0.79-1.09			

ARD, absolute risk difference; CI, confidence interval.

together, these findings suggest that target dose ACE inhibitor is not associated with incremental mortality benefit beyond that achieved at below-target dose and that other clinical benefits of target dose, if present, are modest.

By protocol, the blind up-titration of enalapril and placebo in the SOLVD trial was based on patients' conditions, specifically the absence of symptomatic hypotension and/or impaired kidney function—a process that may have selected patients with a better prognosis in the target dose group. As a result, patients receiving both target dose enalapril and target dose placebo had significantly higher mean systolic blood pressure and lower mean serum creatinine levels at baseline (*Table 1*), characteristics that have been

^aEstimated by subtracting event rates in the below-target group from those in the target group.

^bAdjusted for all variables included in *Table 1*.

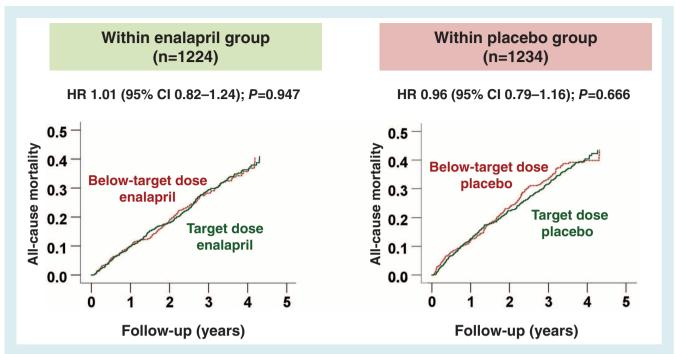


Figure 3 Adjusted survival plots for all-cause mortality in patients with heart failure and left ventricular ejection fraction ≤35% in the SOLVD Treatment trial, by receipt of the below-target vs. the target dose of the study drugs, separately within the enalapril and the placebo groups. Multivariable-adjusted Cox regression model was adjusted for all variables included in *Table 1*. CI, confidence interval; HR, hazard ratio.

Table 4 Total numbers of hospitalizations for any reason, cardiovascular reason, and heart failure in the SOLVD Treatment trial, by below-target vs. target doses of the study drugs, separately in the enalapril and placebo groups

	Hospitalizations for any reason, total (mean/patient)		Hospitalizations fo total (mean/patien	ŕ	Hospitalization for HF, total (mean/patient)		
	2268 (1.9) ^a		1562 (1.3) ^b		634 (0.5) ^c		
Enalapril (n = 1224)	Below-target dose (n = 528) 1004 (1.9) ^d P = 0.465 ^j	Target dose (n = 696) 1264 (1.8) ^e	Below-target dose (n = 528) 679 (1.3) ^f P = 0.612 ^j	Target dose (n = 696) 883 (1.3) ^g	Below-target dose (n = 528) 281 (0.5) ^h P = 0.445 ^j	Target dose (n = 696) 353 (0.5) ⁱ	
	Hospitalizations for any reason, total (mean/patient) 2738 (2.2) ^a		Hospitalizations fo total (mean/patien	•	Hospitalization for HF, total (mean/patient)		
			1967 (1.6) ^b		931 (0.8) ^c		
Placebo (n = 1234)	Below-target dose (n = 486) 1110 (2.3) ^d P = 0.971 ⁱ	Target dose (n = 748) 1628 (2.2) ^e	Below-target dose $(n = 486)$ 800 (1.7) ^f $P = 0.672^{j}$	Target dose $(n = 748)$ 1167 $(1.6)^g$	Below-target dose $(n = 486)$ 398 $(0.8)^h$ $P = 0.682^j$	Target dose (n = 748) 533 (0.7) ⁱ	

CV, cardiovascular; HF, heart failure.

a.b.c.P-values comparing hospitalization for any reason, cardiovascular reason, and heart failure, between placebo and enalapril, overall were derived from Student's t-tests and were <0.001 for all three outcomes.

d-iP-values comparing hospitalization for any reason, cardiovascular reason, and heart failure, between placebo and enalapril, separately within below-target (d0.021, f0.008, and h0.003) and target (e0.005, g0.005, and i0.002) dose groups.

P-values comparing hospitalization for any reason, cardiovascular reason, and heart failure, between below-target and target dose groups, were derived from the Wilcoxon rank sum (or Mann-Whitney) tests.

hospitalizations **Total number** 1576 vs. 1199; high dose); Not reported 281 vs. 353; 398 vs. 533; 503 vs. 450; P = 0.229P = 0.712P = 0.025P = 0.002P-value 生
 Table 5
 Comparison of studies of dose effect of renin-angiotensin system inhibition in patients with heart failure and reduced ejection fraction
 0.92 (0.85-1.01); P = 0.068endpoint of CV 0.95 (0.82-1.01); 0.95 (0.83-1.10); 0.92 (0.84-0.99); hospitalization Not reported or all-cause 17% vs. 16%; 69% vs. 67%; 74% vs. 71%; 76% vs. 75%; Combined mortality P = 0.488P = 0.508P = 0.036Events, low vs. high dose (%); hazard ratio (95% CI); P-value HF hospitalization 0.90 (0.82-0.99);P = 0.0271.01 (0.82-1.24); 0.93 (0.79-1.09); 0.85 (0.78-0.93); Not reported 12% vs. 11%; endpoint of or all-cause 47% vs. 46%; 60% vs. 55%; 59% vs. 56%; Combined mortality P = 0.374P = 0.947P < 0.0010.87 (0.76-0.98); P = 0.0251.01 (0.84-1.26); 0.99 (0.78-1.25); hospitalization Not reported Not reported 27% vs. 25%; 26% vs. 23%; 37% vs. 36%; P = 0.899P = 0.772生 0.94 (0.84-1.04); P = 0.241.01 (0.82-1.24); 0.96 (0.79-1.16); 0.92 (0.82-1.03); Not reported 35% vs. 33%; 45% vs. 43%; 35% vs. 33%; 40% vs. 38%; All-cause mortality P = 0.947P = 0.666 $^{D} = 0.128$ worsening HF or HF All-cause mortality or HF hospitalization All-cause mortality, All-cause mortality All-cause mortality hospitalization Primary endpoint Mean age, American women, 60 years African 61 years 64 years 70 years 66 years 15% 19% **16%** 20% 20% 35% 30% %6 2.5-5 vs. 32.5-35 mg; Enalapril (n = 1224); Placebo (n = 1234); 5 vs. 10 vs. 20 mg; 506 vs. 510 vs. 516 n (low vs. high) (low vs. high); 50 vs. 150 mg; 1913 vs. 1921 <20 vs. 20 mg; <20 vs. 20 mg; 1596 vs. 1568 486 vs. 748 528 vs. 696 Drug (n); dose/day Lisinopril Enalapril; Losartan Post hoc analysis of RCT Design RCT RCT **RCT** (n = 3164)(n = 2458)(n = 1532)(n = 3846)NETWORK ATLAS HEAAL SOLVD Study

Cl, confidence interval; CV, cardiovascular; HF, heart failure; RCT, randomized controlled trial.

shown to be associated with better outcomes in patients with HE.^{12,13} A 2% non-significant absolute reduction in unadjusted mortality in the target dose enalapril (vs. below-target enalapril) group suggests that the risk reduction associated with the higher target dose was at best modest. However, two observations point to another explanation—a potential selection bias. First, the modest association of target dose and mortality disappeared when adjusted for just systolic blood pressure and serum creatinine, and second, similar unadjusted and adjusted associations of target dose and mortality were also observed in the placebo group.

In the SOLVD Treatment trial, enalapril had a strong and significant effect on HF hospitalization. We observed that enalapril (vs. placebo) in both target and below-target dose use was associated with a similar lower risk of HF hospitalization, suggesting that a higher target dose did not provide any incremental benefit for this outcome. The lack of dose effect was also supported by our observation that neither target dose of enalapril nor target dose of placebo had any association with HF hospitalization when compared with their below-target dose counterparts (*Table 3*). However, as explained below, these findings in terms of HF hospitalization are not entirely consistent with findings from some of the RCTs on dosing. 9.11

As mentioned before, none of the three RCTs that examined the effect of high (vs. low) doses of ACE inhibitors or ARBs found any mortality benefit. Two of these RCTs reported a reduction of mortality or HF hospitalization, thich was driven by a modest reduction in the risk of HF hospitalization. However, neither had a placebo group to demonstrate the effect of low dose compared with placebo. Findings from our study suggest that enalapril use at both below-target and target dose of enalapril was associated with a similar lower risk for HF hospitalizations (Table 3). These findings are also consistent with findings from a recent study that observed similar efficacy of sacubitril/valsartan (vs. enalapril) in the below-target dose group (HR 0.80, 95% CI 0.70–0.93, P < 0.001) and the target dose group (HR 0.79, 95% CI 0.71–0.88, P < 0.001).

Findings from our study have important clinical implications. The use of higher target doses of ACE inhibitors and ARBs is associated with a modest increase in the risk of adverse effects, including hypotension, dizziness, hyperkalaemia, and elevation of serum creatinine. 9,15,16 The use of a higher dose of these drugs may also preclude the initiation or up-titration of beta-blockers and aldosterone antagonists, and switching to an angiotensin receptor—neprilysin inhibitor (ARNI). 6,17 Recent updates in HF guidelines recommend the use of an ARNI, a combination of valsartan and sacubitril, to replace ACE inhibitors in ambulatory patients with mild to moderate chronic HFrEF who tolerate a high target dose of ACE inhibitors. 6,17

The SOLVD trial was conducted during an earlier era of HF management, which may limit generalization to contemporary HFrEF patients. However, the SOLVD trial remains the cornerstone of the evidence base for the use of ACE inhibitors in patients with HFrEF. Importantly, the use of target dose ACE inhibitors in the SOLVD trial is often cited as a rationale to recommend higher target doses of ACE inhibitors, although data on outcomes in patients receiving below-target and target dose have not been previously published.

Thus, the current analysis based on the SOLVD trial is relevant in clarifying current interpretations of the findings from that trial. Because dose in our study was not determined by randomization, confounding due to selection bias is possible. However, this is not a concern as we did not observe any clinical benefit in patients receiving higher target doses who may have had a lower risk due to selection bias. Finally, the similar associations of below-target and target dose enalapril with mortality observed in our study is consistent with the similar effect of below-target and target dose ACE inhibitors or ARBs on mortality observed in the ATLAS, NETWORK, and HEAAL trials.^{9–11}

In conclusion, in patients with HFrEF enrolled in the SOLVD trial, the use of target dose enalapril (vs. target dose placebo) and below-target dose enalapril (vs. below-target dose placebo) was associated with a similar lower risk of death, HF hospitalization, or the combined endpoint of HF hospitalization or death. We also observed that the use of target dose enalapril (vs. below-target dose enalapril) was not associated with these outcomes or total number of hospitalizations. Taken together with the findings from the ATLAS, NETWORK, and HEAAL trials, these findings suggest that ACE inhibitor use is associated with clinical benefits for those who can tolerate a higher dose as well as for those who cannot tolerate a higher dose or may not be eligible for such a dose, and that incremental clinical benefits associated with a higher dose, if present, are modest.

Acknowledgements

The Studies of Left Ventricular Dysfunction (SOLVD) trial was conducted and supported by the US National Heart, Lung, and Blood Institute (NHLBI) in collaboration with the SOLVD Investigators. This manuscript was prepared using a limited access dataset obtained by the NHLBI and does not necessarily reflect the opinions or views of all SOLVD investigators or the NHLBI. Bertram Pitt, a coauthor in this paper, was the Chairman, SOLVD Executive Committee.

Funding

A.A. was in part supported by the National Institutes of Health through grants (R01-HL085561, R01-HL085561-S, and R01-HL097047) from the National Heart, Lung, and Blood Institute.

Conflict of interest: S.D.A. discloses the following relationships - consultant to Bayer, Boehringer Ingelheim, Novartis, Servier, Vifor, and Astra. D.L.B. discloses the following relationships - Advisory Board: Cardax, Elsevier Practice Update Cardiology, Medscape Cardiology, Regado Biosciences; Board of Directors: Boston VA Research Institute, Society of Cardiovascular Patient Care; Chair: American Heart Association Quality Oversight Committee; Data Monitoring Committees: Cleveland Clinic, Duke Clinical Research Institute, Harvard Clinical Research Institute, Mayo Clinic, Mount Sinai School of Medicine, Population Health Research Institute; Honoraria: American College of Cardiology (Senior Associate Editor, Clinical Trials and News, ACC.org), Belvoir Publications (Editor in Chief, Harvard Heart Letter), Duke Clinical

Research Institute (clinical trial steering committees), Harvard Clinical Research Institute (clinical trial steering committee), HMP Communications (Editor in Chief, Journal of Invasive Cardiology), Journal of the American College of Cardiology (Guest Editor; Associate Editor), Population Health Research Institute (clinical trial steering committee), Slack Publications (Chief Medical Editor, Cardiology Today's Intervention), Society of Cardiovascular Patient Care (Secretary/Treasurer), WebMD (CME steering committees); Other: Clinical Cardiology (Deputy Editor), NCDR-ACTION Registry Steering Committee (Chair), VA CART Research and Publications Committee (Chair); Research Funding: Amarin, Amgen, AstraZeneca, Bristol-Myers Squibb, Chiesi, Eisai, Ethicon, Forest Laboratories, Ironwood, Ischemix, Lilly, Medtronic, Pfizer, Roche, Sanofi Aventis, The Medicines Company; Royalties: Elsevier (Editor, Cardiovascular Intervention: A Companion to Braunwald's Heart Disease); Site Co-Investigator: Biotronik, Boston Scientific, St. Jude Medical (now Abbott); Trustee: American College of Cardiology; Unfunded Research: FlowCo, Merck, PLx Pharma, Takeda. J.B. discloses the following relationships - consultant to Amgen, Astra-Zeneca, Bayer, Boehringer Ingelheim, Bristol Myers Squibb, CVRx, Janssen, Luitpold, Medtronic, Novartis, Relypsa, Vifor, and ZS Pharma. G.S.F. participated in committees of trials and registries sponsored by Vifor, Novartis, Bayer, Servier. G.C.F. discloses the following relationships - consultant to Amgen, Novartis, Medtronic, St. Jude Medical.

References

- Maggioni AP, Orso F, Calabria S, Rossi E, Cinconze E, Baldasseroni S, Martini N; ARNO Observatory. The real-world evidence of heart failure: findings from 41413 patients of the ARNO database. Eur J Heart Fail 2016;18: 402–410.
- Maggioni AP. Outcome improvement of patients with heart failure and reduced ejection fraction: has it ended in the new millennium? Eur J Heart Fail 2016;18:512–513.
- Koudstaal S, Pujades-Rodriguez M, Denaxas S, Gho JMIH, Shah AD, Yu N, Patel RS, Gale CP, Hoes AW, Cleland JG, Asselbergs FW, Hemingway H. Prognostic burden of heart failure recorded in primary care, acute hospital admissions, or both: a population-based linked electronic health record cohort study in 2.1 million people. Eur J Heart Fail 2017;19:1119–1127.
- Komajda M, Anker SD, Cowie MR, Filippatos GS, Mengelle B, Ponikowski P, Tavazzi L; QUALIFY Investigators. Physicians' adherence to guideline-recommended medications in heart failure with reduced ejection fraction: data from the QUALIFY global survey. Eur J Heart Fail 2016;18: 514–522
- Yancy CW, Jessup M, Bozkurt B, Butler J, Casey DE Jr, Drazner MH, Fonarow GC, Geraci SA, Horwich T, Januzzi JL, Johnson MR, Kasper EK, Levy WC, Masoudi FA, McBride PE, McMurray JJ, Mitchell JE, Peterson PN, Riegel B, Sam F, Stevenson LW, Tang WH, Tsai EJ, Wilkoff BL; American College of Cardiology Foundation; American Heart Association Task Force on Practice Guidelines.

- 2013 ACCF/AHA guideline for the management of heart failure: a report of the American College of Cardiology Foundation/American Heart Association Task Force on Practice Guidelines. J Am Coll Cardiol 2013;62:e147–239.
- 6. Ponikowski P, Voors AA, Anker SD, Bueno H, Cleland JG, Coats AJ, Falk V, González-Juanatey JR, Harjola VP, Jankowska EA, Jessup M, Linde C, Nihoyannopoulos P, Parissis JT, Pieske B, Riley JP, Rosano GM, Ruilope LM, Ruschitzka F, Rutten FH, van der Meer P. 2016 ESC Guidelines for the diagnosis and treatment of acute and chronic heart failure: The Task Force for the diagnosis and treatment of acute and chronic heart failure of the European Society of Cardiology (ESC). Developed with the special contribution of the Heart Failure Association (HFA) of the ESC. Eur I Heart Fail 2016;18:891–975.
- Yusuf S, Pitt B, Davis CE, Hood WB, Cohn JN; SOLVD Investigators. Effect of enalapril on survival in patients with reduced left ventricular ejection fractions and congestive heart failure. N Engl J Med 1991;325:293–302.
- The SOLVD Investigators. Manual of Operations. 1986. https://biolincc.nhlbi.nih.gov/static/studies/solvd/Manual_of_Operations_June_1986.pdf (25 January 2017).
- Packer M, Poole-Wilson PA, Armstrong PW, Cleland JG, Horowitz JD, Massie BM, Rydén L, Thygesen K, Uretsky BF. Comparative effects of low and high doses of the angiotensin-converting enzyme inhibitor, lisinopril, on morbidity and mortality in chronic heart failure. ATLAS Study Group. Circulation 1999;100: 2312–2318.
- The NETWORK Investigators. Clinical outcome with enalapril in symptomatic chronic heart failure; a dose comparison. Eur Heart J 1998;19:481–489.
- Konstam MA, Neaton JD, Dickstein K, Drexler H, Komajda M, Martinez FA, Riegger GA, Malbecq W, Smith RD, Guptha S, Poole-Wilson PA; HEAAL Investigators. Effects of high-dose versus low-dose losartan on clinical outcomes in patients with heart failure (HEAAL study): a randomised, double-blind trial. *Lancet* 2009;374:1840–1848.
- Dries DL, Exner DV, Domanski MJ, Greenberg B, Stevenson LW. The prognostic implications of renal insufficiency in asymptomatic and symptomatic patients with left ventricular systolic dysfunction. J Am Coll Cardiol 2000;35:681–689.
- Banach M, Bhatia V, Feller MA, Mujib M, Desai RV, Ahmed MI, Guichard JL, Aban I, Love TE, Aronow WS, White M, Deedwania P, Fonarow G, Ahmed A. Relation of baseline systolic blood pressure and long-term outcomes in ambulatory patients with chronic mild to moderate heart failure. Am J Cardiol 2011;107:1208–1214.
- 14. Vardeny O, Claggett B, Packer M, Zile MR, Rouleau J, Swedberg K, Teerlink JR, Desai AS, Lefkowitz M, Shi V, McMurray JJ, Solomon SD; Prospective Comparison of ARNI with ACEI to Determine Impact on Global Mortality and Morbidity in Heart Failure (PARADIGM-HF) Investigators. Efficacy of sacubitril/valsartan vs. enalapril at lower than target doses in heart failure with reduced ejection fraction: the PARADIGM-HF trial. Eur J Heart Fail 2016;10:1228–1234.
- Damman K, Solomon SD, Pfeffer MA, Swedberg K, Yusuf S, Young JB, Rouleau JL, Granger CB, McMurray JJ. Worsening renal function and outcome in heart failure patients with reduced and preserved ejection fraction and the impact of angiotensin receptor blocker treatment: data from the CHARM-study programme. Eur J Heart Fail 2016;18:1508–1517.
- Voors AA, Gori M, Liu LC, Claggett B, Zile MR, Pieske B, McMurray JJ, Packer M, Shi V, Lefkowitz MP, Solomon SD; PARAMOUNT Investigators. Renal effects of the angiotensin receptor neprilysin inhibitor LCZ696 in patients with heart failure and preserved ejection fraction. Eur J Heart Fail 2015;17:510–517.
- 17. Yancy CW, Jessup M, Bozkurt B, Butler J, Casey DE Jr, Colvin MM, Drazner MH, Filippatos G, Fonarow GC, Givertz MM, Hollenberg SM, Lindenfeld J, Masoudi FA, McBride PE, Peterson PN, Stevenson LW, Westlake C. 2016 ACC/AHA/HFSA focused update on new pharmacological therapy for heart failure: an update of the 2013 ACCF/AHA guideline for the management of heart failure: a report of the American College of Cardiology/American Heart Association Task Force on clinical practice guidelines and the Heart Failure Society of America. J Am Coll Cardiol 2016;68:1476–1488.