## **Supporting Information**

## Preparation of planar and hydrophobic benzocyclobutene based dielectric material from biorenewable rosin

Fei Fu<sup>1,2</sup>, Dan Wang<sup>1,3</sup>, Minggui Shen<sup>1,3,\*</sup>, Shibin Shang<sup>1,3</sup>, Zhanqian Song<sup>1,\*</sup>, Jie Song<sup>4</sup> 1 Institute of Chemical Industry of Forest Products, Chinese Academy of Forestry, Key Laboratory of Biomass Energy and Material, National Engineering Laboratory for Biomass Chemical Utilization, Key and Open Laboratory of Forest Chemical Engineering, State Forestry Administration, Nanjing 210042, Jiangsu Province, China 2 Co-Innovation Center of Efficient Processing and Utilization of Forest Resources, Nanjing Forestry University, Nanjing 210037, People's Republic of China

3 Institute of New Technology of Forestry, Chinese Academy of Forestry, Beijing 100091, China

4 Department of Chemistry and Biochemistry, University of Michigan-Flint, Flint, Michigan 48502, United States

\* Corresponding author: Minggui Shen; Zhanqian Song

Email: mingguishen@163.com; songzq@hotmail.com

Phone: 086-25-85482452.

Fax: 086-25-85482452.

This supporting information is composed of the total of 6 pages, including 10 Figures.

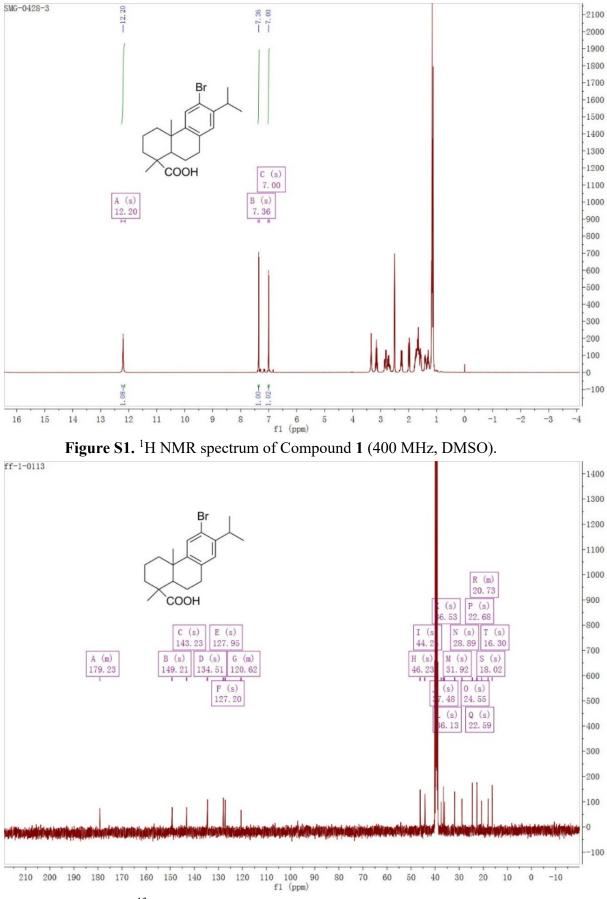


Figure S2. <sup>13</sup>C NMR spectrum of Compound 1 (101 MHz, DMSO).

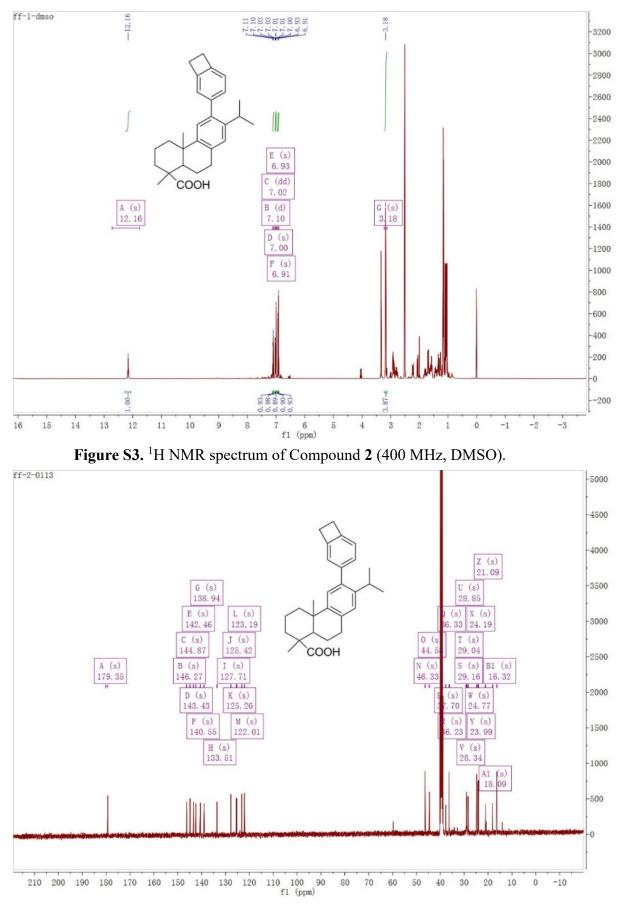


Figure S4. <sup>13</sup>C NMR spectrum of Compound 2 (101 MHz, DMSO).

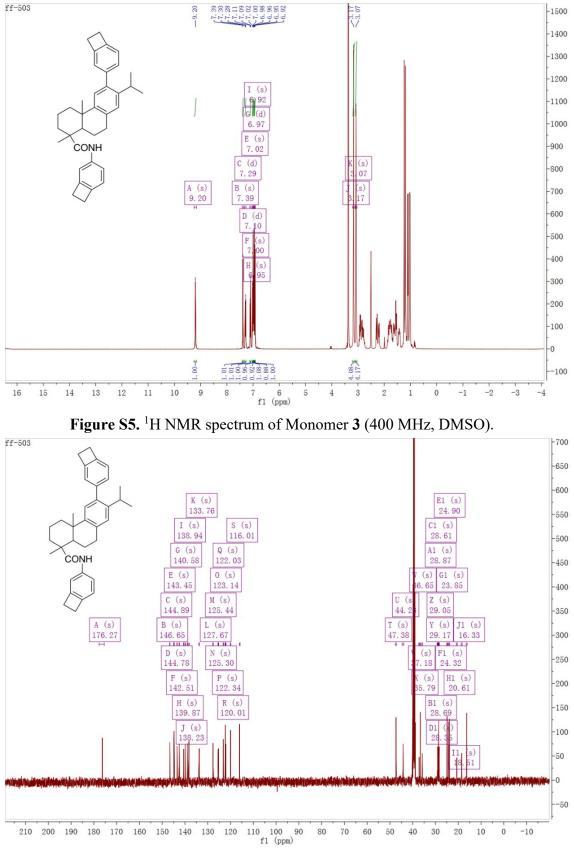
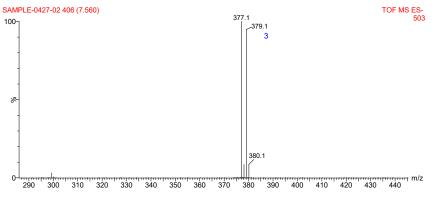
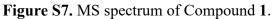


Figure S6. <sup>13</sup>C NMR spectrum of Monomer 3 (101 MHz, DMSO).





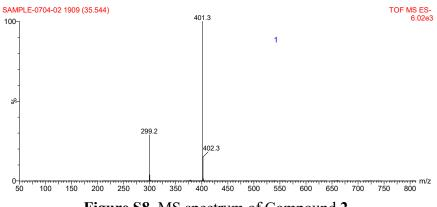
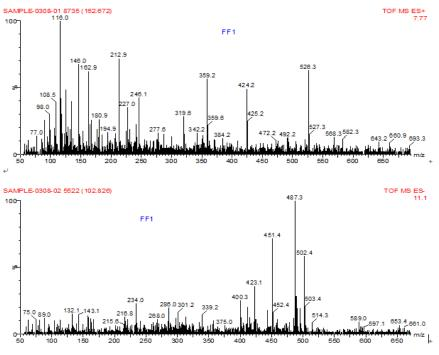
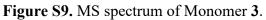
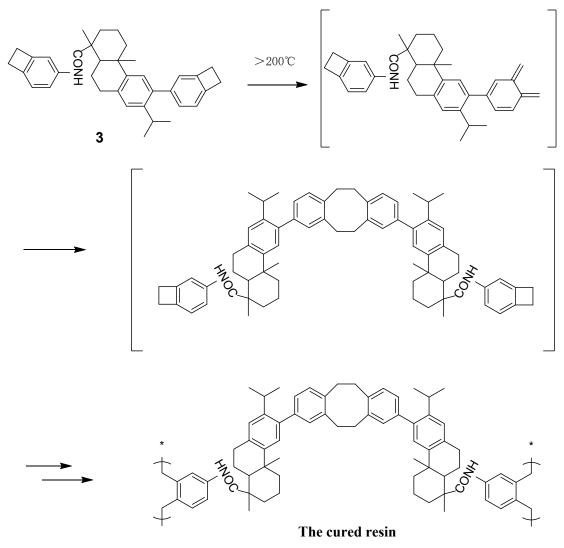


Figure S8. MS spectrum of Compound 2.







Scheme S1. Thermal polymerization reaction of Monomer 3