Relationship between symptoms, barriers to care, and healthcare utilization among children under five in rural Mali

Emily Treleaven¹, Caroline Whidden^{2,3}, Faith Cole¹, Kassoum Kayentao^{2,4}, Mohamed Bana Traoré², Djoumé Diakité², Seydou Sidibé², Tracy Kuo Lin⁵, David Boettiger^{5,6}, Souleymane Cissouma⁷, Vincent Sanogo⁸, Nancy Padian⁵, Ari Johnson^{2,9}, Jenny Liu⁵

¹Institute for Social Research, University of Michigan, Ann Arbor, USA

²Muso, Bamako, Mali

³Department of Disease Control, London School of Hygiene and Tropical Medicine, UK

⁴Malaria Research & Training Centre, University of Bamako, Mali

⁵Institute for Health & Aging, University of California, San Francisco, USA

⁶Kirby Institute, University of New South Wales, Australia

⁷Mali Regional Health Directorate, Bankass, Mali

⁸Division of Prevention and Case Management, National Malaria Control Programme, Bamako, Mali

⁹Department of Medicine, University of California, San Francisco, USA

Abstract

Objectives: To identify social and structural barriers to timely utilization of qualified providers among children under five years in a high-mortality setting, rural Mali, and to analyze how utilization varies by symptom manifestation.

Methods: Using baseline household survey data from a cluster-randomized trial, we assessed symptom patterns and healthcare trajectories of 5,117 children whose mothers reported fever, diarrhea, bloody stools, cough, and/or fast breathing in the preceding two weeks. We examine associations between sociodemographic factors, symptoms, and utilization outcomes in mixed-effect logistic regressions.

Results: Almost half of recently ill children reported multiple symptoms (46.2%). Over half (55.9%) received any treatment, while less than one-quarter (21.7%) received care from a doctor, nurse, midwife, trained community health worker, or pharmacist within 24 hours of symptom onset. Distance to primary health facility, household wealth, and maternal education were consistently associated with better utilization outcomes. While children with potentially more severe symptoms such as fever and cough with fast breathing or diarrhea with bloody stools were more likely to receive any care, they were no more likely than children with fever to receive timely care with a qualified provider.

Conclusions: Even distances as short as 2-5 kilometers significantly reduced children's likelihood of utilizing healthcare relative to those within 2 kilometers of a facility. While children with symptoms indicative of pneumonia and malaria were more likely to receive any care, suggesting mothers and caregivers recognized potentially severe illness, multiple barriers to care contributed to delays and low utilization of qualified providers, illustrating the need for improved consideration of barriers.

Keywords: Child health, healthcare utilization, barriers to care, Mali

This is the author manuscript accepted for publication and has undergone full peer review but has not been through the copyediting, typesetting, pagination and proofreading process, which may lead to differences between this version and the <u>Version of Record</u>. Please cite this article as <u>doi:</u> 10.1111/TMI.13592

Sustainable Development Goals: Good Health and Well-being; Reduced inequalities

Introduction

Under-five mortality and morbidity remain unacceptably high in a number of countries despite investments to reduce barriers to care (1–3). In Mali, the under-five mortality rate was estimated as 101 per 1,000 live births in 2018 (4). Within the Malian health system, a pluralistic, fee-for-service system, patients face a number of barriers that inhibit or delay access to care, including user fees and long distances to primary and secondary health facilities (5–7). Education and literacy; maternal decision-making power, autonomy, and control of resources; and language and ethnicity are important determinants of children's healthcare utilization (8–10). Social disadvantages related to these characteristics may exacerbate structural barriers, further impeding children's access to care.

To reduce the burden of morbidity and mortality, children require prompt access to quality care. Many of the leading causes of under-five mortality in high-burden settings are treatable, including pneumonia, diarrhea, and malaria (1), provided children are correctly diagnosed in a timely manner and receive effective treatment to avoid illness progression or death (11–13). However, common symptoms indicative of potentially severe illness, such as fever and diarrhea, can result from a diverse set of etiologies (14). In particular, etiologies of febrile illnesses can be difficult to identify, resulting in delayed treatment or treatment with inappropriate drugs (14). Compared to untrained and unqualified providers, doctors, nurses, midwives, trained community health workers (CHWs), and pharmacists are often better able to evaluate and diagnose a sick child, provide appropriate and effective treatments, and refer to higher-level care when necessary (18–21). Yet, distance, cost, and other barriers can deter patients from seeking care with a qualified provider, forcing them to delay treatment, turn to community-based sources such as ambulatory drug sellers, or forego care altogether (5–11,22). Verbal and social autopsy data reveal that delayed entry to care with a qualified provider is a major contributor to preventable child death in Mali and other settings (13,20).

Because common symptoms in early childhood may indicate a number of disease etiologies requiring differential diagnosis and treatment, understanding how caregivers respond to specific symptoms is critical for informing the design of interventions that address the root causes of inequalities in access to care. When making decisions about when and where to seek care for a sick child, caregivers are informed by their prior experiences with childhood illness and the medical system (8,23). They also consider perceived severity, norms and beliefs related to specific symptoms and illnesses, and perceived quality of services (22,23). Caregivers must make decisions about how to most effectively invest limited resources to return a child to health, weighing cost, quality, and distance against the perceived needs of the child. Thus, in addition to addressing key barriers such as cost and distance, effective interventions must also consider caregivers' perceptions of which symptoms require prompt evaluation or treatment and which merit consultation with potentially costlier and/or harder-to-reach higher quality providers. Such a design will allow health systems to more effectively respond to the needs of the highest risk children.

In this paper, we have two objectives: (1) identify social and structural barriers to timely utilization of qualified providers in response to symptoms of common childhood illnesses; (2) describe how the manifestation of specific symptoms and combinations of symptoms commonly observed in young children relates to timely utilization of qualified providers. We examine these questions using detailed household survey data from Mali, including geolocated measures of distance, collected as part of the baseline round of a cluster-randomized controlled trial on

proactive case detection and management of common childhood illnesses.

Methods

Study setting

The data for this study were derived from the baseline survey of the Trial of Proactive Community Case Management to Reduce Child Mortality (NCT02694055) (24). The objective of the trial is to assess the extent to which door-to-door proactive case detection for common childhood illnesses (e.g., diarrhea, malaria, pneumonia, acute malnutrition) by CHWs can reduce under-five mortality over a three-year period compared to a conventional approach to the delivery of integrated community case management. The trial is being conducted in Bankass, a rural district of the Mopti region in eastern Mali, about 600 kilometers east of Bamako. The Mopti region has particularly poor reproductive, maternal, and child health indicators, with an under-five mortality rate above the national average (4). The study area is comprised of seven health catchment areas, each served by one public-sector primary health center (PHC), with a centralized public-sector secondary referral hospital. Pharmacists, drug sellers, and traditional healers are common sources of care within communities. At the time of the survey, there were about 55 CHWs operating in the area.

In this region, nuclear households are generally grouped together in family compounds based on familial ties. The head of the family compound is generally the eldest family member, male or female. Financial and social resources are often pooled at the compound level, and decisions related to children's healthcare access and expenditures may be made at this higher level by the head of the family, or at the household level.

Study population and sample

At baseline, 99,576 individuals in 15,839 households were enrolled across 137 village-clusters. Village clusters were defined as a geographical grouping of homes at least one kilometer from the nearest geographical grouping of homes, and could comprise a single village or hamlet, or several villages and/or hamlets. The sample included 16,393 children under five years of age whose mother completed a survey module on child health.

The analytic sample for the present study included children under age five who reported any illness in the two weeks preceding the survey and had complete information on socio-demographic characteristics of interest, resulting in an analytic sample of 5,117 children (62 children missing information on household wealth and 65 missing ethnicity were excluded). These children resided in 3,795 unique households in 2,433 unique family compounds.

Data

The ProCCM trial baseline survey was conducted from December 2016 to January 2017. The survey instrument was adapted from the Demographic and Health Survey questionnaire and included a household roster and modules on household characteristics, administered to the female head of household or another household member at least 18 years of age. Eligible women of reproductive age (15 to 49 years) completed modules on contraceptive use, maternal health, lifetime birth history, and healthcare utilization for all co-resident biological children under five years of age. Respondents provided information about children under five who experienced diarrhea, fever, and/or cough in the preceding two weeks, including the presence of blood in stools and fast breathing. Healthcare utilization and treatment were reported separately for each symptom. Respondents were asked where and when care or advice was

sought in relation to the onset of symptoms, as well as treatment(s) administered. All respondents provided written informed consent.

Measures

Among all children under five, we examined the prevalence of diarrhea (with or without bloody stools), febrile illness, and cough (with or without fast breathing) within the two weeks preceding the survey. Diarrhea was defined as three or more loose stools within 24 hours. We coded symptom manifestations into the following mutually exclusive categories: diarrhea, diarrhea with bloody stools, fever, cough, cough with fast breathing, fever and diarrhea, fever and diarrhea with bloody stools, fever and cough, fever and cough with fast breathing, and diarrhea and cough with or without fever (including bloody stools and/or fast breathing).

We examined four outcomes among children reporting an illness, representing utilization behaviors that are increasingly likely to lead to optimal child health outcomes. Each outcome was coded as a binary variable according to the following definitions:

- (1) Any care: Child received any consultation, evaluation, and/or treatment from any source, inside or outside the home, versus no consultation, evaluation, or treatment;
- (2) Care from a qualified provider: Child received any consultation, evaluation, and/or treatment inside or outside the home by a qualified provider (PHC, secondary hospital, CHW, pharmacy), versus any treatment, consultation, or evaluation from an unqualified provider (drug shop or seller, traditional healer, or other provider without medical training), where if a child received treatment from both qualified and unqualified providers, s/he was considered treated by a qualified provider;
- (3) *Care within 24 hours:* child received any treatment within 24 hours of symptom onset (i.e., the same day or one day after); and,
- (4) Care from a qualified provider within 24 hours: child received treatment from a qualified provider within 24 hours of symptom onset.

We included a number of covariates that represent social and structural barriers to care in regression analyses. These included indicators for mother's ethnicity (Dogon, Peulh, other minority), educational attainment (any formal schooling, none), and decision-making power. Women were coded as having any decision-making power if they self-reported that they either solely or jointly made decisions in any of three domains: regarding household purchases, visiting relatives, or their own healthcare, using measures from the Demographic and Health Surveys (4). Shared decision-making could be joint with any other person. Household size was based on the household roster, which included household members who resided at the location more than half of the time. Using an index of ownership of durable goods, livestock, and physical housing characteristics, we estimated relative wealth quintiles within the full trial sample using principle components analysis to generate asset scores for each household, replicating the procedure used by the Demographic and Health Surveys (4,25). Household distance to the nearest PHC was determined using orthodromic (great circle) distance estimates between family compound and PHC GPS coordinates, categorized as follows: <2 kilometers, 2 to <5 kilometers, 5 to <7 kilometers, <7 to 10 kilometers, and >=10 kilometers. We rounded categories to the nearest integer to facilitate interpretation. Households were considered to have clean water and improved sanitation in accordance with WHO standards (26); we included these factors because they are

markers of a household's ability and willingness to invest in health. Finally, we controlled for child's age and sex.

Analysis

We first described the characteristics of children in the analytic sample, their symptoms, and healthcare utilization trajectories. We then conducted multilevel mixed-effects regression analyses to assess the four utilization outcomes for sick children. Regressions included random effects for family compound and village-cluster; all other covariates were entered as fixed effects. Results were robust to alternate specifications of covariates. Analyses were performed using Stata version 16.1 (Stata Corporation, Texas, USA).

Ethical approval

The larger trial study (NCT026940550) received ethical approval from the Ethics Committee of the Faculty of Medicine, Pharmacy and Dentistry, University of Bamako.

Results

The distribution of symptoms among 5,117 children under five reporting at least one symptom of diarrhea, fever, or cough in the preceding two weeks is illustrated in Figure 1. Among the symptom combinations, diarrhea was the most prevalent (1,138; 22.2%), followed by fever (1,108; 21.7%); 505 children reported cough (9.9%). Almost half (2,366; 46.2%) of all children who reported any symptoms had more than one symptom (diarrhea, blood in stools, fever, cough, fast breathing). For example, 383 children reported diarrhea with bloody stools (7.5%), with or without fever, and 111 children (2.2%) reported cough with fast breathing, with or without fever.

Recently ill children had a median age of 31.0 months (IQR 17-46 months) with even distribution across sexes (Table 1). The ethnic composition and wealth distribution of the analytic sample was similar to the overall study population. Among these children, 91.7% had a mother who had no formal schooling, and 67.3% had a mother without any sole or shared household decision-making power across the three domains. Households with recently ill children had a median of 6.0 members. Less than half of households had access to clean water (45.1%), and just over half had improved sanitation (53.1%). About one-third of households were located within five kilometers of the nearest PHC (34.7%), while 19.7% lived more than ten kilometers from the nearest PHC.

Figure 2 presents children's trajectories of care. Over half (55.9%) received any care (inside or outside the home), 26.0% received care from a qualified provider, and 22.3% received care from an unqualified provider. Among different sources of care, 21.5% received care at a PHC, 2.5% from a CHW, 1.3% at another public facility, and 1.3% at a pharmacy; 12.3% received care at a drug shop, 7.3% from a traditional healer, and 6.6% from someone else. Finally, 13.6% received treatment at home, not in consultation with a provider. Overall, 47.8% of children received care within 24 hours, and 21.7% received care from a qualified provider within 24 hours (data not shown).

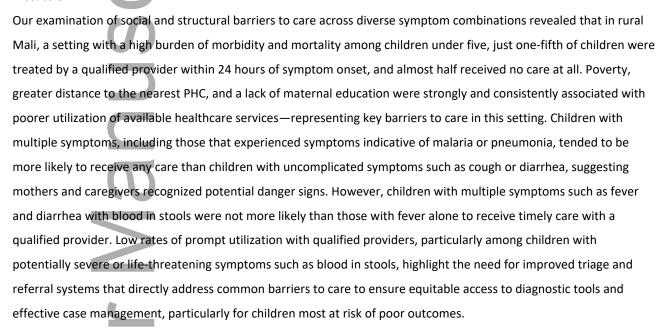
Estimated effects for covariates of interest were relatively similar and consistent across regression models (Table 2). Distance from a health facility significantly predicted utilization outcomes, even among children who resided relatively close to a PHC. Children who resided 2 to 5 kilometers from the nearest PHC were half as likely to access care from a qualified provider within 24 hours (aOR=0.53, 95% CI 0.34, 0.83) compared to those within 2 kilometers. Children in the poorest wealth quintile had consistently lower odds of each utilization outcome compared to the richest children; they had 0.47 times the odds of being seen by a qualified provider within 24 hours (95% CI 0.34, 0.64). Children whose mothers had no formal education were significantly less likely to have each of the care

TMIH 21-597

outcomes met compared to children whose mothers had attended any school. Other significant factors included child's age, improved sanitation, access to clean water, and maternal decision-making power. Younger children, especially those aged 6 to 11 months, were significantly less likely than newborns and infants 5 months of age or less to receive any care or care within 24 hours.

Controlling for relevant covariates (Table 3), children with symptoms indicative of pneumonia (i.e., fever and cough with fast breathing), diarrhea with bloody stools, and fever and diarrhea with bloody stools had the highest odds of receiving any care (aOR=2.12, 95% CI 1.13, 3.96; aOR=1.75, 95% CI 1.21, 2.52; aOR=1.64, 95% CI 0.99, 2.72, respectively). However, these children were not more likely than children with fever to receive timely care from a qualified provider. Children with diarrhea, cough, and fever with cough were significantly less likely than children with fever to experience each care outcome.

Discussion



In this rural, disadvantaged setting, distance and poverty have widespread effects on care outcomes such that all but the closest and/or wealthiest children are significantly less likely to reach a qualified provider within 24 hours, or even any care inside or outside the home. Rather than a linear relationship between distance and healthcare utilization, we found children who resided two to five kilometers from the nearest PHC had significantly lower odds of timely care with a qualified provider, similar to children residing five or more kilometers from a PHC. This suggests that even relatively short distances present substantial barriers to care. Children in the lowest three wealth quintiles were significantly disadvantaged in their likelihood of utilizing qualified providers. When poverty is associated with utilization of health services, this may indicate that both direct costs, such as user fees, transportation, or accommodation, and/or indirect costs, such as time or opportunity costs, may have widespread effects as deterrents to care (5,27). Strategies that address these inter-related barriers of distance and poverty together, such as community-based services and the removal of user fees, may help to improve access to and utilization of timely, qualified provider care (18,28–30), even for those who live relatively close to a PHC. Notably, our findings regarding the effect of facility distance are at odds with national health policies in several countries, including Mali, Liberia, and Benin, which currently deploy CHWs only in villages more than five kilometers from the nearest health center (31–33).

When comparing our study population to Mali's population, 77.2% of our sample fell in the poorest wealth

This article is protected by copyright. All rights reserved

quintile relative to a nationally representative sample, and less than 5% of our sample were in Mali's richest two quintiles (4). Thus, the relative wealth differences between quintiles in this sample may be subtle, reflecting pervasive poverty in the area. That almost the entire sample falls in the poorer and middle wealth quintiles relative to a national sample may lead to an underestimate of the effect of wealth on healthcare utilization. Our findings related to the effects of distance and wealth on care utilization for children under five are consistent with previous studies. Across settings, wealthier households are more likely to seek any, timely, and appropriate care (34–39), and distance to a healthcare facility is inversely related to the frequency and timeliness of care utilization (40–42).

While we found maternal education was a powerful indicator of higher likelihood of optimal child healthcare utilization, we found weaker associations between maternal decision-making power and utilization outcomes.

Maternal education is consistently associated with greater use of biomedical healthcare and reduced child mortality globally (43–45). That decision-making power was generally not associated with most outcomes in our analysis may be attributed to the relevance of the domains of decision-making measured in our survey and whether they appropriately capture family dynamics related to child healthcare utilization in this setting. Qualitative studies underscore the familial nature of decision-making processes for child health in Mali, in which elder family members, especially males, tend to control the resources necessary to access healthcare (6,7). Our measure combined both sole and joint decision-making power, which may not adequately capture the effects of maternal autonomy or control over resources in this setting, as very few women had sole decision-making power. It may also be that determinants such as cost or distance are more powerful barriers to care. Addressing these barriers in addition to women's education and decision-making power may reduce delays to child healthcare with a qualified provider.

The majority of recently ill children in our sample experienced febrile illness or multiple symptoms, which may indicate a number of different etiologies (14,17). Symptom patterns potentially indicative of more severe illness were generally associated with higher odds of utilizing any care, though these differences were attenuated when examining children's likelihood of timely care with a qualified provider. When caregivers recognize potential danger signs such as blood in stools, they may more sell productive assets or incur debt to overcome cost-related barriers (7,46). However, even among children with the most concerning symptom patterns, only about one-fourth received care from a qualified provider within 24 hours. This underscores how common barriers to care are in this high-burden setting. A study using verbal and social autopsy data from Mali found delays in reaching effective care were compounded by poor quality and other failures of the health system (20). Thus, to fully address delays and gaps in care, effective interventions likely need to consider both demand and supply side factors, such as more rapid identification of children with potentially severe illness, reduction of distance to care, and improvement in the quality of services provided. For example, drawing on our findings related to distance and types of symptoms, a community health program design whereby CHWs conduct regular and frequent proactive case-finding home visits may further assist caregivers in accessing effective triage, diagnosis, and treatment for sick children (47–49).

This study has several limitations. Symptoms and healthcare utilization were self-reported and may be subject to recall bias. We lacked data on the number of unique illness episodes a child experienced in the preceding two weeks, as well as reliable data on illness severity. We could not distinguish between low- and high-grade fevers, for example. However, our data included symptoms generally considered as danger signs in infants and young children, and we were able to examine combinations of symptoms that generally indicate the need for prompt assessment and treatment by a trained provider, such as fever and cough with fast breathing. We accounted for non-independence at the family compound level, which is a strength over household surveys such as the Demographic and Health Surveys,

where this information is not available. Additionally, we used precise measures of family compound distance to PHCs.

Although children with symptom patterns indicative of more severe illness were more likely to have received any care, providing evidence that mothers and caregivers recognized potential danger signs, likelihood of timely care with a qualified provider did not vary by symptoms, and overall child healthcare utilization was low in this context. In order to reduce under-five morbidity and mortality, health systems should account for inter-related barriers of distance, poverty, and education by bringing qualified health services closer to communities and reducing direct and indirect costs, improving access to diagnostic tools and effective case management for children who need it most.

Acknowledgements

Funding for the data collection was provided by the CRI Foundation and the Johnson and Johnson Foundation. We are very grateful to Boubacar Diaroumba, Issa Diarra and their team at Integral Consulting 4 Development for configurating the data collection platform in Open Data Kit; to Amadou Beydi Cissé, Naimatou Koné, and Yacouba Samaké of Muso for their dynamism and leadership in the field in preparation for and throughout data collection; to 120 interviewers and 40 fieldwork supervisors; and to Siriman Traoré, Ismaila Thera and their team at Malaria Research & Training Center for providing data quality assurance. Jessica Beckerman provided valuable insights regarding the interpretation of results. Finally, we thank the district health authorities and community leaders and members for their partnership in the conduct of this research.

References

- 1. Liu L, Oza S, Hogan D, Chu Y, Perin J, Zhu J, et al. Global, regional, and national causes of under-5 mortality in 2000–15: an updated systematic analysis with implications for the Sustainable Development Goals. The Lancet. 2016 Dec 17;388(10063):3027–35.
- Black RE. Progress in the use of ORS and zinc for the treatment of childhood diarrhea. J Glob Health. 2019 Jun;9(1):010101.
- 3. McAllister DA, Liu L, Shi T, Chu Y, Reed C, Burrows J, et al. Global, regional, and national estimates of pneumonia morbidity and mortality in children younger than 5 years between 2000 and 2015: a systematic analysis. Lancet Glob Health. 2019 Jan 1;7(1):e47–57.
- 4. Institut National de la Statistique (INSTAT), Cellule de Planification et de Statistique Secteur Santé-Développement Social et Promotion de la Famille (CPS/SS-DS-PF), ICF. Enquête Démographique et de Santé au Mali 2018. Bamako, Mali, et Rockville, Maryland, USA: INSTAT, CPS/SS-DS-PF et ICF; 2019.
- 5. Johnson A, Goss A, Beckerman J, Castro A. Hidden costs: The direct and indirect impact of user fees on access to malaria treatment and primary care in Mali. Soc Sci Med. 2012 Nov;75(10):1786–92.
- 6. Ellis AA, Traore S, Doumbia S, Dalglish SL, Winch PJ. Treatment actions and treatment failure: case studies in the response to severe childhood febrile illness in Mali. BMC Public Health. 2012;12(1):946.
- 7. Ellis AA, Doumbia S, Traoré S, Dalglish SL, Winch PJ. Household roles and care-seeking behaviours in response to severe childhood illness in Mali. J Biosoc Sci. 2013 Nov;45(06):743–59.
- 8. Colvin CJ, Smith HJ, Swartz A, Ahs JW, de Heer J, Opiyo N, et al. Understanding careseeking for child illness in sub-Saharan Africa: A systematic review and conceptual framework based on qualitative research of household recognition and response to child diarrhoea, pneumonia and malaria. Soc Sci Med. 2013 Jun;86:66–78.
- 9. Geldsetzer P, Williams TC, Kirolos A, Mitchell S, Ratcliffe LA, Kohli-Lynch MK, et al. The Recognition of and Care
 This article is protected by copyright. All rights reserved

- Seeking Behaviour for Childhood Illness in Developing Countries: A Systematic Review. Semple MG, editor. PLoS ONE. 2014 Apr 9;9(4):e93427.
- 10. Ellis AA, Winch P, Daou Z, Gilroy KE, Swedberg E. Home management of childhood diarrhoea in southern Mali— Implications for the introduction of zinc treatment. Soc Sci Med. 2007 Feb;64(3):701–12.
- 11. Kallander K, Hildenwall H, Waiswa P, Galiwango E, Peterson S, Pariyo G. Delayed care seeking for fatal pneumonia in children aged under five years in Uganda: a cse-series study. Bull World Health Organ. 2008 May 1;86(5):332–8.
- 12. Waiswa P, Kallander K, Peterson S, Tomson G, Pariyo GW. Using the three delays model to understand why newborn babies die in eastern Uganda. Trop Med Int Health. 2010 Aug 1;15(8):964–72.
- 13. Snavely ME, Maze MJ, Muiruri C, Ngowi L, Mboya F, Beamesderfer J, et al. Sociocultural and health system factors associated with mortality among febrile inpatients in Tanzania: a prospective social biopsy cohort study. BMJ Glob Health. 2018 Feb 1;3(1):e000507.
- 14. D'Acremont V, Kilowoko M, Kyungu E, Philipina S, Sangu W, Kahama-Maro J, et al. Beyond Malaria Causes of Fever in Outpatient Tanzanian Children. N Engl J Med. 2014 Feb 27;370(9):809–17.
- 15. Iroh Tam P-Y, Obaro SK, Storch G. Challenges in the Etiology and Diagnosis of Acute Febrile Illness in Children in Low- and Middle-Income Countries. J Pediatr Infect Dis Soc. 2016 Jun 1;5(2):190–205.
- 16. Crump JA, Morrissey AB, Nicholson WL, Massung RF, Stoddard RA, Galloway RL, et al. Etiology of Severe Non-malaria Febrile Illness in Northern Tanzania: A Prospective Cohort Study. PLoS Negl Trop Dis [Internet]. 2013 Jul 18 [cited 2020 Jun 16];7(7). Available from: https://www.ncbi.nlm.nih.gov/pmc/articles/PMC3715424/
- 17. Kiemde F, Spijker R, Mens PF, Tinto H, Boele M, Schallig HDFH. Etiologies of non-malaria febrile episodes in children under 5 years in sub-Saharan Africa. Trop Med Int Health [Internet]. 2016 May [cited 2016 May 26]; Available from: http://doi.wiley.com/10.1111/tmi.12722
- 18. Das JK, Lassi ZS, Salam RA, Bhutta ZA. Effect of community based interventions on childhood diarrhea and pneumonia: uptake of treatment modalities and impact on mortality. BMC Public Health. 2013 Sep 17;13(3):S29.
- 19. Treleaven E, Liu J, Prach LM, Isiguzo C. Management of paediatric illnesses by patent and proprietary medicine vendors in Nigeria. Malar J [Internet]. 2015 Dec [cited 2015 Aug 23];14(1). Available from: http://www.malariajournal.com/content/14/1/232
- 20. Willcox ML, Kumbakumba E, Diallo D, Mubangizi V, Kirabira P, Nakaggwa F, et al. Circumstances of child deaths in Mali and Uganda: a community-based confidential enquiry. Lancet Glob Health. 2018 Jun 1;6(6):e691–702.
- 21. Sazawal S, Black RE. Effect of pneumonia case management on mortality in neonates, infants, and preschool children: a meta-analysis of community-based trials. Lancet Infect Dis. 2003 Sep 1;3(9):547–56.
- 22. Scott K, McMahon S, Yumkella F, Diaz T, George A. Navigating multiple options and social relationships in plural health systems: a qualitative study exploring healthcare seeking for sick children in Sierra Leone. Health Policy Plan. 2014 May 1;29(3):292–301.
- 23. Leonard KL. Active patients in rural African health care: implications for research and policy. Health Policy Plan. 2014 Jan 1;29(1):85–95.
- 24. Whidden C, Treleaven E, Liu J, Padian N, Poudiougou B, Bautista-Arredondo S, et al. Proactive community case management and child survival: protocol for a cluster randomised controlled trial. BMJ Open. 2019;9:e027487.
- 25. Filmer D, Pritchett LH. Estimating wealth effects without expenditure Data—Or tears: An application to educational enrollments in states of india. Demography. 2001 Feb;38(1):115–32.
- 26. World Health Organization, UNICEF, others. Core questions on drinking water and sanitation for household This article is protected by copyright. All rights reserved

- surveys. 2006 [cited 2017 Mar 6]; Available from: http://apps.who.int/iris/handle/10665/43489
- 27. Rutherford ME, Mulholland K, Hill PC. How access to health care relates to under-five mortality in sub-Saharan Africa: systematic review: Access to health care and child mortality. Trop Med Int Health. 2010 Mar 15;15(5):508–19.
- 28. Kalyango JN, Alfven T, Peterson S, Mugenyi K, Karamagi C, Rutebemberwa E. Integrated community case management of malaria and pneumonia increases prompt and appropriate treatment for pneumonia symptoms in children under five years in Eastern Uganda. Malar J. 2013 Sep 22;12(1):340.
- 29. Rutebemberwa E, Kadobera D, Katureebe S, Kalyango JN, Mworozi E, Pariyo G. Use of Community Health Workers for Management of Malaria and Pneumonia in Urban and Rural Areas in Eastern Uganda. Am J Trop Med Hyg. 2012 Nov 7;87(5 Suppl):30–5.
- 30. Mubiru D, Byabasheija R, Bwanika JB, Meier JE, Magumba G, Kaggwa FM, et al. Evaluation of Integrated Community Case Management in Eight Districts of Central Uganda. PLOS ONE. 2015 Aug 12;10(8):e0134767.
- 31. White EE, Downey J, Sathananthan V, Kanjee Z, Kenny A, Waters A, et al. A Community Health Worker Intervention to Increase Childhood Disease Treatment Coverage in Rural Liberia: A Controlled Before-and-After Evaluation. Am J Public Health. 2018 Jul 19;108(9):1252–9.
- 32. Ministere de la Sante et de l'Hygiene Publique. Soins essentiels dans la communaute: Guide de mise en oeuvre. Bamako, Mali: Direction Nationale de la Sante; 2015.
- 33. Devlin K, Egan KF, Pandit-Rajani T. Community Health Systems Catalog Country Profile: Benin. Arlington, Virginia: Advancing Partners & Communities; 2017 p. 18.
- 34. Burton DC, Flannery B, Onyango B, Larson C, Alaii J, Zhang X, et al. Healthcare-seeking behaviour for common infectious disease-related illnesses in rural Kenya: a community-based house-to-house survey. J Health Popul Nutr. 2011 Feb;29(1):61–70.
- 35. Rutebemberwa E, Kallander K, Tomson G, Peterson S, Pariyo G. Determinants of delay in care-seeking for febrile children in eastern Uganda. Trop Med Int Health. 2009 Apr 1;14(4):472–9.
- 36. Deressa W, Ali A, Berhane Y. Household and socioeconomic factors associated with childhood febrile illnesses and treatment seeking behaviour in an area of epidemic malaria in rural Ethiopia. Trans R Soc Trop Med Hyg. 2007 Sep 1;101(9):939–47.
- 37. Sultana M, Sarker AR, Sheikh N, Akram R, Ali N, Mahumud RA, et al. Prevalence, determinants and health care-seeking behavior of childhood acute respiratory tract infections in Bangladesh. PLOS ONE. 2019 Jan 10;14(1):e0210433.
- 38. Volpicelli K, Buttenheim AM. Do Social Factors Predict Appropriate Treatment of Child Diarrheal Disease in Peru? Matern Child Health J. 2016 Nov 1;20(11):2299–308.
- 39. Ayalneh AA, Fetene DM, Lee TJ. Inequalities in health care utilization for common childhood illnesses in Ethiopia: evidence from the 2011 Ethiopian Demographic and Health Survey. Int J Equity Health. 2017 Apr 21;16(1):67.
- 40. Gombojav N, Manaseki-Holland S, Pollock J, Henderson AJ. The effects of social variables on symptom recognition and medical care seeking behaviour for acute respiratory infections in infants in urban Mongolia. Arch Dis Child. 2009 Nov 1;94(11):849.
- 41. Müller O, Traoré C, Becher H, Kouyaté B. Malaria morbidity, treatment-seeking behaviour, and mortality in a cohort of young children in rural Burkina Faso. Trop Med Int Health. 2003 Apr 1;8(4):290–6.
- 42. Sarrassat S, Meda N, Badolo H, Ouedraogo M, Somé H, Cousens S. Distance to care, care seeking and child

- mortality in rural Burkina Faso: findings from a population-based cross-sectional survey. Trop Med Int Health. 2019 Jan 1;24(1):31–42.
- 43. Mensch BS, Chuang EK, Melnikas AJ, Psaki SR. Evidence for causal links between education and maternal and child health: systematic review. Trop Med Int Health [Internet]. 2019 Mar 28 [cited 2019 Apr 16]; Available from: https://onlinelibrary.wiley.com/doi/abs/10.1111/tmi.13218
- 44. Frost MB, Forste R, Haas DW. Maternal education and child nutritional status in Bolivia: finding the links. Soc Sci Med. 2005 Jan;60(2):395–407.
- 45. Bicego GT, Boerma JT. Maternal education and child survival: A comparative study of survey data from 17 countries. Soc Sci Med. 1993 May 1;36(9):1207–27.
- 46. Dasré A, Samuel O, Hertrich V. The dynamics of the family network during childhood: A genealogical and longitudinal approach to rural Mali. Demogr Res. 2019;41:231–62.
- 47. Whidden C, Thwing J, Gutman J, Wohl E, Leyrat C, Kayentao K, et al. Proactive case detection of common childhood illnesses by community health workers: a systematic review. BMJ Glob Health. 2019 Dec;4(6):e001799.
- 48. Winch PJ. Intervention models for the management of children with signs of pneumonia or malaria by community health workers. Health Policy Plan. 2005 Jul 1;20(4):199–212.
- 49. Theodoratou E, Al-Jilaihawi S, Woodward F, Ferguson J, Jhass A, Balliet M, et al. The effect of case management on childhood pneumonia mortality in developing countries. Int J Epidemiol. 2010 Apr;39(Suppl 1):i155–71.

Correspondence: Emily Treleaven, Research Investigator, Institute for Social Research, University of Michigan, 426 Thompson St., 1018D, Ann Arbor, MI USA 48103. Phone +1-734-764-7737, email treleav@umich.edu

Legends

- **Table 1.** Socio-demographic characteristics of children under five years of age reported to have had any symptoms of diarrhea, fever, or cough in the last two weeks (N=5,117)
- Table 2. Adjusted odds of healthcare utilization for children under five with recent illness (N=5,117)
- Table 3. Adjusted odds of healthcare utilization for children under five with recent illness by symptom type (N=5,117)
- Figure 1. Illness symptoms reported among children under five in the two weeks preceding the survey (N=5,117)
- Figure 2. Trajectories of care among recently ill children under five years of (N=5,117)

Table 1. Socio-demographic characteristics of children under five years of age reported to have had any symptoms of diarrhea, fever, or cough in the last two weeks (N=5,117)

	N (%)
Child's age	
0-5 months	362 (7.1)
6-11 months	458 (8.9)

12-23 months	962 (18.8)
24-35 months	1,098 (21.5)
36-59 months	2,237 (43.7)
Child's sex	
Male	2,557 (50.0)
Female	2,560 (50.0)
Ethnicity	
Dogon	4,638 (90.6)
Peulh	312 (6.1)
Other	167 (3.3)
Maternal education	
Mother has attended any school	424 (8.3)
Mother has no formal education	4,693 (91.7)
Maternal decision-making power	
Mother has decision-making power in any domain	1,674 (32.7)
Mother has no decision-making power	3,443 (67.3)
Household size	median 6.0
Household sanitation	
Improved	2,398 (46.9)
Unimproved	2,719 (53.1)
Household water source	
Improved	2,808 (54.9)
Unimproved	2,309 (45.1)
Household wealth quintile	
Poorest	1,053 (20.6)
Poor	1,029 (20.1)
Middle	1,024 (20.0)
Rich	973 (19.0)
Richest	1,038 (20.3)
Distance to nearest primary health center (kilometers)	
<2 kilometers	637 (12.5)
2-<5 kilometers	1,137 (22.2)
5-<7 kilometers	1,331 (26.0)
7-<10 kilometers	1,003 (19.6)
>=10 kilometers	1,009 (19.7)

Table 2. Adjusted odds of healthcare utilization for children under five with recent illness (N=5,117)^a

	Any care		Care from a qualified provider		Care within 24 hours		Care from a qualified provider within 24 hours	
7	OR	95% CI	OR	95% CI	OR	95% CI	OR	95% CI
Child age								
0–5 months	(ref)	(ref)	(ref)	(ref)	(ref)	(ref)	(ref)	(ref)
6–11 months	0.64*	(0.43-0.95)	0.74	(0.49-1.11)	0.63*	(0.41-0.95)	0.68+	(0.44-1.06)
12–23 months	1.05	(0.74-1.49)	0.92	(0.65-1.31)	1.01	(0.70-1.45)	0.87	(0.59-1.27)
24–35 months	1.20	(0.86-1.69)	1.12	(0.79-1.58)	1.22	(0.86-1.74)	1.12	(0.77-1.61)
36-59 months	1.46*	(1.06-2.01)	1.25	(0.91-1.72)	1.32	(0.95-1.83)	1.14	(0.80-1.60)
Child is female	1.05	(0.90-1.24)	1.11	(0.95-1.30)	1.09	(0.92-1.27)	1.13	(0.95-1.33)
Maternal education								
No formal education	0.64**	(0.46-0.88)	0.67**	(0.50-0.89)	0.66*	(0.47-0.91)	0.68*	(0.50-0.92)
Attended any school	(ref)	(ref)	(ref)	(ref)	(ref)	(ref)	(ref)	(ref)
Maternal decision-making power								
No decision-making power	0.88	(0.72-1.09)	1.21+	(1.00-1.47)	0.77*	(0.62-0.95)	1.16	(0.95-1.44)
Decision-making power in any domain	(ref)	(ref)	(ref)	(ref)	(ref)	(ref)	(ref)	(ref)
Ethnicity								
Dogon	(ref)	(ref)	(ref)	(ref)	(ref)	(ref)	(ref)	(ref)
Minority (Peulh, other)	0.69*	(0.48-0.99)	0.79	(0.56-1.10)	0.62*	(0.42-0.90)	0.84	(0.58-1.20)
Household size	0.99	(0.96-1.02)	1.01	(0.98-1.03)	0.98	(0.95-1.01)	1.00	(0.98-1.03)
Household wealth quintile								
Poorest	0.53***	(0.38-0.72)	0.56**	(0.42-0.75)	0.50**	(0.36-0.69)	0.47**	(0.34-0.64)
-			*		*		*	
Poor	0.78	(0.57-1.05)	0.73*	(0.55-0.95)	0.81	(0.59-1.10)	0.74*	(0.55-0.98)

Middle	0.61**	(0.45-0.82)	0.62**	(0.47-0.81)	0.65**	(0.47-0.88)	0.60**	(0.45-0.80)
			*					
Rich	0.79	(0.58-1.06)	0.63**	(0.48-0.82)	0.82	(0.60-1.12)	0.64**	(0.48-0.85)
Richest	(ref)	(ref)	(ref)	(ref)	(ref)	(ref)	(ref)	(ref)
Household sanitation								
Unimproved	0.79*	(0.64-0.97)	0.64**	(0.53-0.77)	0.80*	(0.64-0.99)	0.68**	(0.55-0.83)
Improved	(ref)	(ref)	(ref)	(ref)	(ref)	(ref)	(ref)	(ref)
Household water source								
Unimproved	0.69**	(0.55-0.87)	0.90	(0.73-1.10)	0.63**	(0.49-0.80)	0.81+	(0.65-1.01)
					*			
Improved	(ref)	(ref)	(ref)	(ref)	(ref)	(ref)	(ref)	(ref)
Distance to nearest primary health								
center								
<2 kilometers	(ref)	(ref)	(ref)	(ref)	(ref)	(ref)	(ref)	(ref)
2 – <5 kilometers	0.56**	(0.37-0.85)	0.52**	(0.35-0.78)	0.64*	(0.42-0.97)	0.53**	(0.34-0.83)
5 – <7 kilometers	0.57*	(0.37-0.88)	0.38**	(0.25-0.58)	0.53**	(0.35-0.82)	0.37**	(0.23-0.60)
			*				*	
7 – <10 kilometers	0.44***	(0.28-0.68)	0.33**	(0.21-0.52)	0.46**	(0.29-0.72)	0.32**	(0.19-0.53)
7			*				*	
10+ kilometers	0.58*	(0.36-0.89)	0.40**	(0.25-0.64)	0.51**	(0.35-0.81)	0.40**	(0.24-0.68)
			*					
aControlling for health establishment area		1		1		1		1

^aControlling for health catchment area

TMIH 21-597

^{***}p<0.001, **p<0.01, *p<0.05, *p<0.10

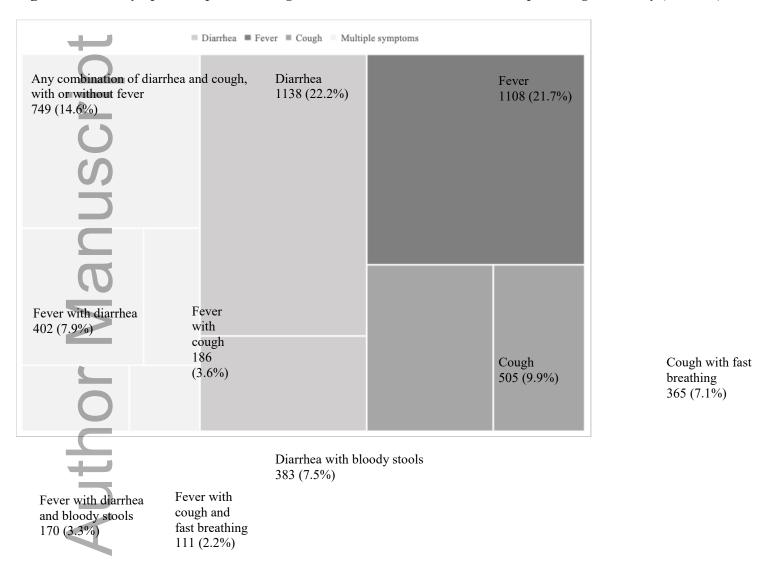
Table 3. Adjusted odds of healthcare utilization for children under five with recent illness by symptom type (N=5,117)^a

	Any care		Care from a qualified provider		Care within 24 hours		Care from a qualified provider within 24 hours	
	OR	95% CI	OR	95% CI	OR	95% CI	OR	95% CI
Symptom presentation								
Fever	(ref)	(ref)	(ref)	(ref)	(ref)	(ref)	(ref)	(ref)
Diarrhea	0.55***	(0.43-0.71)	0.60**	(0.47-0.76)	0.52**	(0.40-0.67)	0.56**	(0.43-0.73)
			*		*		*	
Diarrhea with bloody stools	1.75**	(1.21-2.52)	1.06	(0.77-1.47)	1.18	(0.82-1.69)	1.01	(0.71-1.42)
Cough	0.36***	(0.26-0.50)	0.35**	(0.25-0.49)	0.35**	(0.25-0.48)	0.36**	(0.25-0.52)
			*		*		*	
Cough with fast breathing	1.26	(0.87-1.82)	1.16	(0.84-1.62)	0.95	(0.66-1.38)	1.09	(0.76-1.55)
Fever and diarrhea	0.72+	(0.51-1.02)	0.70*	(0.50-0.98)	0.77	(0.54-1.09)	0.71	(0.50-1.02)
Fever and diarrhea with bloody stools	1.64+	(0.99-2.72)	1.48+	(0.95-2.30)	1.08	(0.65-1.78)	1.14	(0.70-1.86)
Fever and cough	0.39***	(0.25-0.61)	0.47**	(0.29-0.77)	0.40	(0.25-0.64)	0.40**	(0.24-0.69)
Fever and cough with fast breathing	2.12*	(1.13-3.96)	1.69+	(1.00-2.85)	1.45	(0.79-2.68)	1.32	(0.75-2.32)
Diarrhea and cough with/without fever	0.79	(0.59-1.05)	0.88	(0.67-1.16)	0.70*	(0.52-0.94)	0.86	(0.64-1.14)

^aControlling for age, sex, maternal education, maternal decision-making power, ethnicity, wealth quintile, household size, clean water, sanitation, distance to health facility, and health catchment area

^{***}p<0.001, **p<0.01, *p<0.05, *p<0.10

Figure 1. Illness symptoms reported among children under five in the two weeks preceding the survey (N=5,117)



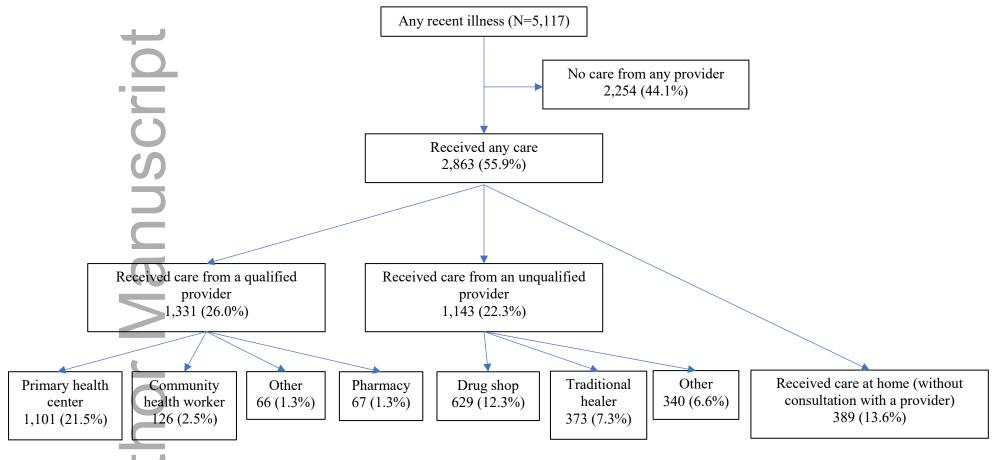


Figure 2. Trajectories of care and treatment among recently ill children under five years of age (N=5,117).

Notes: Two children have no specific site of care reported and are not included in estimates by provider type or site of care. Sites are not mutually exclusive. Respondents did not report where home treatment was obtained.